

Offices to Go™, a division of Global Furniture Group has been a primary source of value-minded office furniture solutions since its inception in 2007.

We offer a wide variety of products including seating, desks, tables, files and ergonomic accessories. Offices to Go products offer high-value and are built to commercial quality standards to protect your long-term investment.

Most models are Canadian made, while others are imported. In both cases, all Offices to Go products are manufactured exclusively in certified factories and have been tested in compliance with ANSI and BIFMA standards. We are committed to producing products in the most sustainable ways and ensuring they pass strict quality testing.

Seating - Offices to Go chairs provide exceptional comfort and design. Choose from a variety of multi-purpose, task, mesh, management, leather and guest chairs to complete any office environment.

Offices to Go seating is available in a variety of upholstery options which are specific to each series. Please see individual series details for available textiles, colors and graded textile options.

Desks + Tables - Offices to Go Newland casegoods combine form with function to support a wide range of workplace applications. From private offices to collaborative spaces, boardrooms or reception areas, Newland offers solutions that will exceed your expectations and keep you on budget.


Filing - Offices to Go offers a range of cost-effective filing and storage solutions to help you stay organized. Available sizes, mobile options and finishes easily adapt to any office or personal workspace.

Offices to Go product assembly is designed to be quick and simple. Products come with easy to follow instructions and detailed photographs.

Offices to Go products are covered by Global's Warranty (Limited Lifetime with 5-year or 2-year exceptions). Weight capacity information will be shown accordingly in the series notes and literature. See page 142 for warranty details.

SYMBOL IDENTIFICATION

Each seating product with an RTA code identifies the assembly requirements.



- armrest
- mechanism



Global's certified products are in compliance with the stringent emission guidelines set by the GREENGUARD Environmental Institute and include all upholstered seating. To obtain a GREENGUARD certificate for any product, please go to the product page on our website globalfurnituregroup.com and click on "view GREENGUARD certificate".



Chairs shown with this logo are made in Canada.



Chairs shown with this logo have significant Canadian content. They have been engineered, tested and assembled in Canada.

courier



All products with this designation are suitable for courier shipment throughout Canada.

TABLE OF CONTENTS

SEATING
Adapt10
Altona11
Amira11
Annapolis12
Arlo13
Ashmont14
Ashton15
Avro16
Avro 35021
Beta22
Bolt23
Brighton23
Brighton FX24
Caman25
Carleton26
Centro27
Cobalt28
Craft29
Danio
Dash
Dori 234
Eor
Finch
Format
Format+
Full-Time40
Gennex41
lbex42
Java49
Kaysee50

Kazan50
Knight51
Kody51
Kylie52
Lite-Lift53
Lumi54
M-Task55
Marlee
Masi57
Minto58
MVL File Buddy59
Overtime
Overtime 35060
Pacific61
Part-Time62
Raven 40063
Safari64
Six 1364
Six 3165
Soda66
Soda tables66
Sparrow67
Stradic
Suburb
Tami70
TL71
Ultra73
Yoho75
Zim77

DESKS AND TABLES

Craft tables31
Ionic Benching110
Newland79
Boardroom tables104
Bookcases and shelf units103
Bridges100
Credenzas99
Desks98
Electric height adjustable tables108
Extended corner credenzas
Flip-top tables105
Hutches and doors98
Islands with modesty99
Islands without modesty100
Mobile pedestals101
Modesty panels100
Packages81
Pedestals101
Personal height adjustable table105
Privacy panels106
Returns100
Storage units102
Table desks and components96
Tackboards99
Wardrobes103
OTG Panels114

TABLE OF CONTENTS

DESKS AND TABLES (cont'd)

Lite-Lift II118	
Folding tables118	
Table dollies118	
Pashley116	
Soda tables66	

REFERENCES

Ergonomic features and benefits8	
Mechanism adjustments9	
Textiles and Finishes137	
Terms and Conditions140	
Warranty142	
Index143	

ACCESSORIES

CPU holder dual strap121
Desktop sit-stand workstation120
Keyboard supports120
Monitor arms120
PET Felt partitions122
Power data block123

FILING AND STORAGE

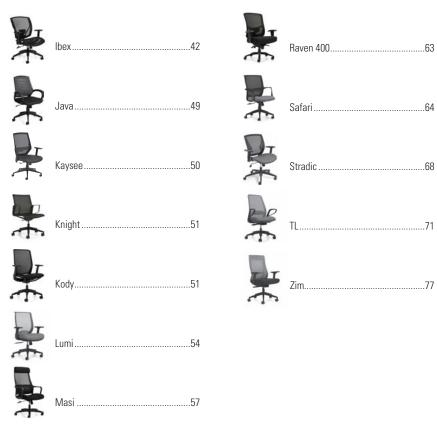
MVL1900 lateral files125
Accessories127
Lateral files126
MVL25 vertical files129
MVLPED pedestals131
MVLSTOR storage cabinets134


SEATING BY CATEGORY TYPE



MESH

	Adapt10
1	Amira11
P.	Avro16
	Avro 35021
*	Bolt23
F	Format
	Format+

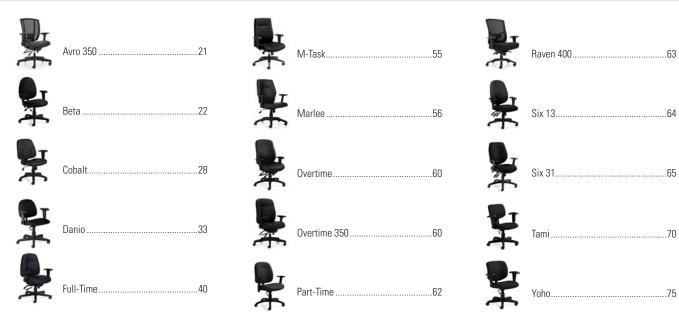








SEATING BY CATEGORY TYPE

MULTI-TASK








MANAGEMENT AND CONFERENCE







HEAVY DUTY









Raven 400.....63

SEATING BY CATEGORY TYPE

GUEST AND MULTI-PURPOSE









HEIGHT ADJUSTABLE WORKSTOOLS











LOUNGE





Suburb......69



Seating

Adapt10
Altona
Amira
Annapolis 12
Arlo
Ashmont14
Ashton15
Avro
Avro 350 21
Beta
Bolt23
Brighton23
Brighton FX24
Caman25
Carleton
0
Centro27
Centro
Cobalt28
Cobalt
Cobalt
Cobalt
Cobalt28Craft29Craft tables31Danio33Dash34
Cobalt28Craft29Craft tables31Danio33Dash34Dori 234
Cobalt 28 Craft 29 Craft tables 31 Danio 33 Dash 34 Dori 2 34 Eor 35
Cobalt 28 Craft 29 Craft tables 31 Danio 33 Dash 34 Dori 2 34 Eor 35 Finch 36
Cobalt 28 Craft 29 Craft tables 31 Danio 33 Dash 34 Dori 2 34 Eor 35 Finch 36 Format 37
Cobalt 28 Craft 29 Craft tables 31 Danio 33 Dash 34 Dori 2 34 Eor 35 Finch 36 Format 37 Format+ 38
Cobalt 28 Craft 29 Craft tables 31 Danio 33 Dash 34 Dori 2 34 Eor 35 Finch 36 Format 37 Format+ 38 Full-Time 40

Kaysee	
	50
Kazan	50
Knight	51
Kody	51
Kylie	52
Lite-Lift	53
Lumi	54
M-Task	55
Marlee	56
Masi	57
Minto	58
MVL File Buddy	59
Overtime	60
Overtime 350	60
Pacific	61
Part-Time	62
Raven 400	63
Safari	64
Six 13	64
Six 31	65
Soda	
Soda	66
Soda Soda tables	66 67
Soda Soda tables Sparrow	66 67 68
Soda Soda tables Sparrow Stradic	66 67 68 69
Soda Soda tables Sparrow Stradic Suburb	66 67 68 69 70
Soda Soda tables Sparrow Stradic Suburb Tami	66 67 68 69 70 71
Soda Soda tables Sparrow Stradic Suburb Tami TL	66 67 69 70 71 73

EACH GLOBAL CHAIR IS BUILT WITH FEATURES THAT ARE ERGONOMICALLY DESIGNED TO PROMOTE GOOD POSTURE AND PROVIDE MAXIMUM COMFORT. WHILE FULLY SUPPORTING YOUR BODY, THESE FEATURES SHOULD ALSO ALLOW YOU TO ADJUST YOUR CHAIR TO FIT YOU.



TENSION ADJUSTMENT

Increase or decrease to match body weight. Allows you to rock comfortably, without heavy pushing, reducing muscle fatigue.



CHAIR TILT LOCK

Lock the tilt movement in position(s) to accommodate your working posture. Allows you to lock your chair in a comfortable and supportive position. (Can be either single position, multiple position or infinite position.)



SEAT HEIGHT

Raise or lower to allow your feet to rest flat on the floor. Avoids pressure under your thighs, easing blood flow.



BACK/LUMBAR HEIGHT ADJUSTMENT

Raise or lower to position lumbar support in your lumbar area. Reduces likelihood of back pain.



SEAT DEPTH

Change the depth of the seat to accommodate the length of your thighs. Keeps your back in contact with the backrest while avoiding pressure behind your knees. Can be sliding (MD) or manual.



SEAT ANGLE ADJUSTMENT

Allows chair to tilt forward changing the angle of your thighs in relation to the floor. Helps reduce disc pressure during forward leaning tasks.





Adjust to change the angle of your torso in relation to your thighs. Helps reduce disc pressure and relaxes your back muscles.

ARM HEIGHT

Raise or lower to support your forearms. Reduces muscular effort in neck and shoulders, minimizing risk of pain

KNEE-TILT MOVEMENT

Chair tilts from a pivot point at the front of the seat, keeping your feet on the floor as you rock. Maintains stability.









VIBRATING SEAT & BACK Soothing effect contributes to your relaxation during

SYNCHRO-TILT MOVEMENT

WATERFALL SEAT EDGE

CONTOURED CUSHION

without discomfort.

work breaks.

to good blood flow.

movement

Backrest reclines at a faster rate than the seat,

Enhances comfort and encourages dynamic body

increasing the angle between your torso and thighs.

Reduces pressure at the back of your knees, contributing

Supports the body effectively, allowing you to sit longer



R

U

v

WIDTH ADJUSTABLE ARMS

Allows outward movement of armrests to match shoulder breadth. Ensures armrests properly support forearms, reducing muscular efforts in neck and shoulders.

ARM ROTATION

Rotate armcaps to support your forearms in various positions. Reduces muscular effort in neck and shoulders minimizing risk of pain.



top view

CENTER THT

Chair tilts from a pivot point under the center of the seat allowing you to rock. When your feet are well supported, blood flow is enhanced.



Gently and gradually lowering the seat helps you easily select proper seat height without causing a jerking motion.

LUMBAR DEPTH ADJUSTMENT

Increase or decrease curvature of the back to match the profile of your lower back. Enhances comfort and support in the lower lumbar area.

MAXIMIZING YOUR ERGONOMIC SEATING

- Always select a chair that is designed for the type of work you perform and make certain the chair is comfortable for the length of time spent using it.
- Ensure that the seat and back cushions are contoured to fit your body, which will help eliminate pressure points.
- · An ergonomically designed chair should allow changing positions easily.
- As you work, reposition yourself throughout the day to reduce strain and stress on specific muscle groups. If you change job functions, adjust your chair to fit the new task.
- Proper ergonomic seating should help eliminate many of the work related injuries that result from poor posture and poorly designed chairs.



MECHANISM ADJUSTMENTS







POSTURE TASK



- (2) Pneumatic seat height
- (3) Back angle
- (6) Back/lumbar height **
- Seat depth *
- Swivel

NOTES

- * Select models only.
- ** Ratchet back height adjustment on select models.
- Mechanisms shown are generic depictions and may differ from one chair to another.

MULTI-TILTER



- (8) Sliding seat depth
- adjustment (MD)
- (9) Infinite position tilt lockBack/lumbar height **
- Center tilt action
- Swivel



ADJUSTMENTS

- (2) Pneumatic seat height
- (3) Back angle *(free float/lock)
- (4) Seat angle *(free float/lock)
- Back/lumbar height **
- With single lever operator mechanism, seat and back angle are controlled using lever 4 *
- Swivel

officestogo.com | canadian



A ADAPT[™]

ADAPT



model MVL11724

model MVL11725

STANDARD FEATURES

- Canadian made synchro-tilter chairs with a slim mesh back and upholstered seat.
- MVL11724 is standard with height adjustable arms (3D), soft self-skinned urethane (SSU) armcaps that slide forward/backward, and also features width adjustable arm extensions to allow the arms to move away from the seat by 2" on each side for additional space.
- MVL11725 is standard with fixed open loop arms, ideal for management or conference rooms.
- Black frame with a Black 5-prong, injection molded fiberglass reinforced nylon base with dual wheel carpet casters (C1).
- Air flow mesh back is available in Black only.
- Seat can be upholstered in Luxhide bonded leather, in various colours or in all Global grade 1 seating textiles (see page 138)
- Compliant with the emissions guidelines set by the GREENGUARD Environmental Institute.
- Limited Warranty (5-year exceptions apply see page 142).
- Weight capacity for this series is 300 lbs.

CHAIR ADJUSTMENTS

- Synchro tilt upright position tilt lock.
- Tilt tension adjustment.
- Height adjustable and flexible lumbar support

SEATING

Pneumatic seat height adjustment.

OPTIONAL FEATURES

• For hard surface flooring casters, please specify (C1R). Add \$21/set.

ALTERNATE TEXTILE OPTIONS

 Graded-in textiles are available. No minimum quantities. Contact Customer Service for pricing.

DESCRIPTION	MODEL# / FEATURES								
		List price							
T	MVL11724 with height adjustable arms	649							
		OVERALL DIMENSIONS				DIMENS	BACK DIMENSIONS		
-		W	D	Н	w	D	Н	W	Н
igh Back Synchro-Tilter, Mesh Back and Uph Seat it weight: 36 LB 16.4 KG		іл 24.75 <i>мм 629</i>	24 610	41.5 <i>1054</i>	20 <i>508</i>	18.5 <i>470</i>	17-22.5 <i>432-572</i>	15.5 <i>394</i>	21.5 <i>546</i>
rton weight: 30 LB <i>21.77 KG</i> rton volume: 10.5 FT ³ <i>0.29 MT</i> ³	Ergonomic features: A, B, C, D, H, L, M, N, Q	RTA 2	courier	1 per carton	CANADA	CREENCLARED			
		List price							
	MVL11725 with fixed arms	649							
		OVERALL DIMENSIONS W D H			SEAT DIMENSIONS W D H			BACK DIMENSIONS W H	
1.3		IN 24.5	24	41.5	20	18.5	17-22.5	15.5	21.5
gh Back Synchro-Tilter, Mesh Back and Uph Seat it weight: 34.5 LB <i>15.7 KG</i>		мм 622	610	1054	508	470	432-572	394	546
rton weight: 46.5 LB <i>21.09 KG</i> rton volume: 10.5 FT ³ <i>0.29 MT³</i>	Ergonomic features: A, B, C, D, L, M, N	RTA 2	courier	1 per carton	CANADA	CREENCLIMED			



ALTONA



model OTG11616B

STANDARD FEATURES

- Altona offers comfort and generous proportions at an affordable price.
- Durable nylon arms are standard.
- Dual wheel carpet casters (C65) are standard.
- Seating surfaces are upholstered in Black Luxhide bonded leather (PU30/BL20).
- · Compliant with the emissions guidelines set by the GREENGUARD Environmental Institute.
- Limited Warranty (2-year exceptions apply see page 142).
- Weight capacity for this series is 300 lbs.

CHAIR ADJUSTMENTS

· Tilter mechanism with upright position tilt lock.

ALTONA[™] / AMIRA[™] A

- · Tilt tension adjustment.
- Pneumatic seat height adjustment.

OPTIONAL FEATURES

• Hard surface flooring casters (C65R) can be purchased separately. Add \$96/set.

DESCRIPTION	MODEL# / FEATURES	List price							
AB	OTG11616B Black Luxhide leather	396							
		OVERA W	LL DIME D	NSIONS H	SEAT W	T DIMEN: D	SIONS H	BACK DII W	MENSIONS H
High Back Tilter Jnit weight: 38 LB <i>17.23 KG</i>		in 24 <i>mm 610</i>	26.5 <i>673</i>	41 1041	20 <i>508</i>	19 <i>483</i>	16.5-20.5 <i>419-521</i>	20.5 <i>521</i>	23 584
Carton weight: 38 LB <i>17.24 KG</i> Carton volume: 4.56 FT ³ <i>0.12 MT</i> ³	Ergonomic features: A, B, C, M, N, S	RTA 8	courier	1 per carton		CREINCUARD			
AMIRA		STANDAR		RES pholstered seat			• Center tilt wi		



model OTG13020

- Soft scultpted frame design.
- Fixed loop arms.
- Black base with dual wheel carpet casters (C65) is standard.
- Seat can be upholstered in Black polyester with Black mesh back (BLK) or in Blue polyester with Blue/Grey mesh back (BLU).
- Compliant with the emissions guidelines set by the GREENGUARD Environmental Institute.
- · Limited Warranty (2-year exceptions apply see page 142).
- Weight capacity for this series is 300 lbs.

- Tilt tension adjustment.
- · Pneumatic seat height adjustment.

OPTIONAL FEATURES

• Hard surface flooring casters (C65R) can be purchased separately. Add \$96/set.

DESCRIPTION	MODEL# / FEATURES								
ø kom		List price							
	OTG13020	442							
		OVERA W		NSIONS	SEAT W		SIONS H	BACK DII W	MENSIONS
		vv	D	Н	vv	D	п	VV	п
а. ^д . 9		IN 23.5	25	40.5	20.5	18	17-21	18.5	21
Medium Mesh Back Tilter Unit weight: 26 LB 11.8 KG		мм 597	635	1029	521	457	432-533	470	533
Carton weight: 31 LB <i>14.06 KG</i> Carton volume: 4.6 FT ³ <i>0.13 MT</i> ³	Ergonomic features: A, B, C, M, N, S	RTA 8	courier	1 per carton		CREINCUARD			



ANNAPOLIS



model MVL2732

STANDARD FEATURES

- Simple function, great price.
- Canadian made.
- Durable nylon arms are standard.
- Dual wheel carpet casters (C65) are standard.
- MVL2732 and MVL2732-9 seating surfaces can be upholstered in Luxhide bonded leather, in various colours (see page 138).
- MVL2733 and MVL2733-9 can be upholstered in all Global grade 1 seating textiles (see page 138).
- Compliant with the emissions guidelines set by the GREENGUARD Environmental Institute.
- Limited Warranty (5-year exceptions apply see page 142).
- Weight capacity for this series is 300 lbs.

CHAIR ADJUSTMENTS

• Tilter mechanism with upright tilt lock.

SEATING

- Tilt tension adjustment.
- Pneumatic seat height adjustment.

OPTIONAL FEATURES

• For hard surface flooring casters, please specify (C65R). Add \$21/set.

DESCRIPTION	MODEL# / FEATURES								
\bigcirc		List price							
	MVL2732 Luxhide bonded leather	409							
		OVERA W	LL DIME D	NSIONS H	SEAT W	DIMENS D	SIONS H	BACK DI	MENSIONS H
igh Back Tilter - Assembled hit weight: 36 LB <i>16.4 KG</i>		in 25.5 <i>mm 648</i>	28 711	43 1 <i>092</i>	20.5 <i>521</i>	19.5 <i>495</i>	16-20 <i>406-508</i>	20.5 <i>521</i>	24 610
arton weight: 40 LB <i>18.14 KG</i> arton volume: 11.75 FT ³ <i>0.33 MT</i> ³	Ergonomic features: A, B, C, M, N, S	RTA 1		1 per carton	CANADA	CHENCUMED			
$\overline{}$		List price							
	MVL2732-9 Luxhide bonded leather	409							
		OVERA W	LL DIME D	NSIONS H	SEAT W	DIMENS D	SIONS H	BACK DI	MENSIONS H
igh Back Tilter - Condensed Packaging nit weight: 36 LB <i>16.4 KG</i>		in 25.5 <i>mm 648</i>	28 711	43 1 <i>092</i>	20.5 <i>521</i>	19.5 <i>495</i>	16-20 <i>406-508</i>	20.5 <i>521</i>	24 610
arton weight: 40 LB <i>18.14 KG</i> arton volume: 6 FT ³ <i>0.16 MT³</i>	Ergonomic features: A, B, C, M, N, S	RTA 8	courier	1 per carton	CANADA	CREINCUAND			
\bigcap		List price							
	MVL2733 Fabric	409							
		OVERA W	LL DIME D	NSIONS H	SEAT W	DIMENS	SIONS H	BACK DI	MENSIONS H
igh Back Tilter - Assembled		in 25.5 <i>mm 648</i>	28 711	43 1 <i>092</i>	20.5 <i>521</i>	19.5 <i>495</i>	16-20 <i>406-508</i>	20.5 <i>521</i>	24 610
nit weight: 36 LB <i>16.4 KG</i> arton weight: 40 LB <i>18.14 KG</i> arton volume: 11.75 FT ³ <i>0.33 MT</i> ³	Ergonomic features: A, B, C, M, N, S	RTA 1		1 per carton	CANADA	CREINCUMID			
\frown		List price							
	MVL2733-9 Fabric	409							
		OVERA W	LL DIME D	NSIONS H	SEAT W	DIMENS D	SIONS H	BACK DI	MENSIONS H
igh Back Tilter - Condensed Packaging		in 25.5 <i>mm 648</i>	28 711	43 1 <i>092</i>	20.5 <i>521</i>	19.5 <i>495</i>	16-20 <i>406-508</i>	20.5 <i>521</i>	24 610
Init weight: 36 LB <i>16.4 KG</i> Carton weight: 40 LB <i>18.14 KG</i> Carton volume: 6 FT3 <i>0.16 MT3</i>	Ergonomic features: A, B, C, M, N, S	RTA 8	courier	1 per carton	CANADA	CASSINGUARD			



model MVL13085

base and nylon glides

shown with standard Black

model MVL13086

shown with optional aluminum base,

Chrome finished cylinder and casters

ARLO



STANDARD FEATURES

- A contemporary lounge swivel seating series with a contoured back to provide optimal comfort.
- Two mechanisms available: task or tilter.
- Standard with Black 5-prong, injection molded, fiberglass reinforced nylon base with nylon glides.
- Can be upholstered in Luxhide bonded leather, in various colours or in all Global grade 1 seating textiles (see page 138).
- Compliant with the emissions guidelines set by the GREENGUARD Environmental Institute.
- Limited Warranty (5-year exceptions apply see page 142).
- Weight capacity for this series is 300 lbs.

CHAIR ADJUSTMENTS • Swivel task chair

- Pneumatic seat height adjustment.
 360° degree swivel.
- Swivel tilter chair
 - Center tilt with upright position tilt lock.
 Pneumatic seat height adjustment.
 360° degree swivel.

OPTIONAL FEATURES

- For carpet casters, please specify (C1).
- For hard surface flooring casters, please specify (C1R). Add \$21/set.
- For optional polished aluminum base with Chrome finished cylinder, please specify (ALU). Add \$131.

ALTERNATE TEXTILE OPTIONS

• Graded-in textiles are available. No minimum quantities. Contact Customer Service for pricing.

DESCRIPTION	MODEL# / FEATURES								
		List price							
	MVL13085	995							
X		OVERA W	LL DIME D	NSIONS H	SEAT W	DIMENS	SIONS H	BACK DI W	MENSIONS H
Swivel Lounge Task Chair Unit weight: 32.5 LB <i>14.8 KG</i>		in 25.5 <i>mm 648</i>	28 711	37.37 <i>949</i>	18 <i>457</i>	18 <i>457</i>	17-22.25 <i>432-565</i>	20.5 <i>521</i>	18.75 <i>476</i>
Carton weight: 43 LB <i>19.5 KG</i> Carton volume: 20.25 FT3 <i>0.57 MT</i> 3	Ergonomic features: C, M, N, U	RTA 8		1 per carton	CANADA	CHEENCUARD			
		List price							
	MVL13086	1095							
Ť		OVERA W	LL DIME D	NSIONS H	SEAT W	DIMENS D	SIONS H	BACK DI W	MENSIONS H
Swivel Lounge Tilter Chair		in 25.5 <i>mm 648</i>	27 686	38.87 <i>987</i>	18 <i>457</i>	18 <i>457</i>	17.5 <i>445</i>	20.5 <i>521</i>	18.75 <i>476</i>
Unit weight: 34 LB <i>15.5 KG</i> Carton weight: 46 LB <i>20.87 KG</i> Carton volume: 20.25 FT3 <i>0.57 MT</i> 3	Ergonomic features: B, C, M, N, S, U	RTA 8		1 per carton	CANADA	CHERRELAND			



A ASHMONT[™]

ASHMONT





model MVL2780

model MVL2782

STANDARD FEATURES

- Canadian made.
- Soft deep cushions on seat and back offer plush comfort.
- Management chairs: Height adjustable T-arms with durable self-skinned urethane (SSU) armcaps.
- Guest chairs: Upholstered armcaps, oval steel tube frame and sled base.
- Dual wheel carpet casters (C65) are standard (except guest chairs).
- Seating surfaces can be upholstered in Luxhide bonded leather, in various colours or in all Global grade 1 seating textiles (see page 138).
- Compliant with the emissions guidelines set by the GREENGUARD Environmental Institute.
- Limited Warranty (5-year exceptions apply see page 142).
- Weight capacity for this series is 300 lbs.

MANAGEMENT CHAIR ADJUSTMENTS

SEATING

- Center tilt with upright position tilt lock.
- Tilt tension adjustment.
- Pneumatic seat height adjustment.

OPTIONAL FEATURES

• For hard surface flooring casters, please specify (**C65R**). Add \$21/set.

		 vveight 	capacity	for this series is	5 300 105.				
DESCRIPTION	MODEL# / FEATURES					_			
		List price							
	MVL2780 Luxhide bonded leather or fabric	791							
		OVERA W	LL DIME D	NSIONS H	SEAT W	DIMENS D	SIONS H	BACK DII W	MENSIONS H
HB Management Tilter w/Height Adjustable Arms Jnit weight: 50 LB 22.7 KG		in 27 <i>mm 686</i>	28 711	42 1067	21 <i>533</i>	18 <i>457</i>	16-21 <i>406-533</i>	21 <i>533</i>	25 <i>635</i>
arton weight: 55 LB <i>24.95 KG</i> arton volume: 10.5 FT ³ <i>0.29 MT</i> ³	Ergonomic features: A, B, C, H, M, N, S	RTA 8	courier	1 per carton	CANADA	CARENCULARD			
		List price							
	MVL2781 Luxhide bonded leather or fabric	750							
		OVERA W	LL DIME D	NSIONS H	SEAT W	DIMENS	SIONS H	BACK DII W	MENSIONS H
WIB Management Tilter w/Height Adjustable Arms		in 27 <i>mm 686</i>	28 711	39 <i>991</i>	21 <i>533</i>	18 <i>457</i>	16-21 <i>406-533</i>	21 <i>533</i>	22 559
Init weight: 47 LB <i>21.4 KG</i> arton weight: 52 LB <i>23.59 KG</i> arton volume: 10.5 FT ³ <i>0.29 MT</i> ³	Ergonomic features: A, B, C, H, M, N, S	RTA 8	courier	1 per carton	CANADA	CHENCOME			
		List price							
	MVL2782 Luxhide bonded leather or fabric	564							
		OVERA W	LL DIME D	NSIONS H	SEAT W	DIMENS D	SIONS H	BACK DII W	MENSIONS H
		IN 24.5	25.5 <i>648</i>	36.5 <i>927</i>	21 <i>533</i>	18 <i>457</i>	17 <i>432</i>	21 <i>533</i>	18 457
MB Guest Chair - Sled Base Unit weight: 33 LB <i>15 KG</i>		MM OZZ	040	527	000		102	000	407



ASHTON



model OTG11858B

STANDARD FEATURES

- High back management and boardroom chair.
- Unique seat suspension and segmented cushions offer a very plush feel.
- Chrome arms with upholstered armrests.
- Chrome base.
- Dual wheel carpet casters (C65) are standard.
- Seating surfaces are upholstered in Black Luxhide bonded leather.
- Compliant with the emissions guidelines set by the GREENGUARD Environmental Institute.
- Limited Warranty (2-year exceptions apply see page 142).
- Weight capacity for this series is 300 lbs.

CHAIR ADJUSTMENTS

• Center tilt with upright position tilt lock.

ASHTON® A

- Tilt tension adjustment.
- Pneumatic seat height adjustment.

OPTIONAL FEATURES

• Hard surface flooring casters (C65R) can be purchased separately. Add \$96/set.

		List price							
	OTG11858B	631							
		OVERA W	LL DIME	NSIONS H	SEAT W	DIMENS	IONS	BACK DI	MENSIONS
Back Tilter		in 26 <i>mm 660</i>	25.5 <i>648</i>	44.5 <i>1130</i>	21 <i>533</i>	18 <i>457</i>	18.5-22 <i>470-559</i>	19.5 <i>495</i>	24 610
weight: 44.83 LB <i>20.33 KG</i> on weight: 44.83 LB <i>20.33 KG</i> on volume: 5.76 FT ³ <i>0.16 MT³</i>	Ergonomic features: A, B, C, M, N, S	RTA 8	courier	1 per carton		CHENCUMP			



AVRO





model MVL3101

model MVL3123





model MVL3114

model MVL3107

Avro 350 Heavy Duty Chair



For Avro 350 heavy duty chair, see page 21.

STANDARD FEATURES

- Avro features improved ergonomics, custom support and a streamlined profile - the perfect balance between functionality and style.
- · Ergonomic seating, Canadian made.
- Available with five different mechanism options: • synchro-tilter, multi-tilter, tilter, task and weight sensing synchro-tilter. Height adjustable chairs available with task mechanism only.
- Standard with height adjustable arms with durable self-skinned urethane (SSU) armcaps (except armless models).
- Dual wheel carpet casters (C1) are standard on • all models.
- Mesh back and mesh seat models can only be upholstered in Black mesh (MS69).
- Mesh back and upholstered seat models: Mesh • back is available in Black (MS69), Natural (MS74) and Stone (MS71).
- Seats can be upholstered in Luxhide bonded • leather (various colours) or in all Global grade 1 seating textiles (see page 138).
- Compliant with the emissions guidelines set by the GREENGUARD Environmental Institute.
- Limited Warranty (5-year exceptions apply - see page 142).
- · Weight capacity for this series is 300 lbs.

OPTIONAL FEATURES

- For hard surface flooring casters, please specify (C9R). Add \$21/set.
- For optional polished aluminum base, please specify (ALU). Add \$131.
- For optional height and width adjustable T-arms with sliding, articulating armcaps, please specify (G1). Add \$72.

ALTERNATE TEXTILE OPTIONS

· Graded-in textiles are available. No minimum quantities. Contact Customer Service for pricing.

CHAIR ADJUSTMENTS

- · Synchro-tilter chairs
 - Synchro tilt with multi position tilt lock.
 - Tilt tension adjustment.
 - Height and depth adjustable lumbar support. - Pneumatic seat height adjustment.

SEATING

- Multi-tilter chairs ٠
 - Infinite position tilt lock
 - Tilt tension adjustment.
 - Independent back and seat angle adjustment.
 - Side activated sliding seat depth adjustment.
- Height and depth adjustable lumbar support.
 - Pneumatic seat height adjustment.
- Tilter chairs
 - Center tilt with upright position tilt lock.
 - Tilt tension adjustment.
 - Height and depth adjustable lumbar support.
 - Pneumatic seat height adjustment.
- Task chairs
 - Manual bolt seat depth adjustment.
 - Height and depth adjustable lumbar support. Pneumatic seat height adjustment.
- · Weight sensing synchro-tilter chairs
 - Synchro tilt with multi position tilt lock.
 - Automatic tilt tension adjustment.
 - Side activated sliding seat depth adjustment.
 - Height and depth adjustable lumbar support.
- Pneumatic seat height adjustment.
- · Height adjustable chairs
 - Task mechanism.
 - Height and depth adjustable lumbar support. - Pneumatic seat height adjustment.

- Height adjustable Chrome footrest.

DESCRIPTION	MODEL# / FEATURES								
		List price							
	MVL3101 Luxhide bonded leather or fabric	811							
		OVERA W	LL DIME D	NSIONS H	SEAT W	DIMENS	IONS H	BACK DI	MENSIONS H
Synchro-Tilter, Mesh Back and Uph Seat Init weight: 42 LB <i>19.1 KG</i>		in 26 <i>mm 660</i>	27 686	38.5 <i>978</i>	20 <i>508</i>	18.5 <i>470</i>	16.5-21.5 <i>419-546</i>	19.5 <i>495</i>	20 <i>508</i>
arton weight: 51 LB <i>23.13 KG</i> arton volume: 10.5 FT3 <i>0.29 MT</i> 3	Ergonomic features: A, B, C, D, H, L, M, N, V	RTA 2	courier	1 per carton	CANADA	CREINCUARD			
		List price							
6-S	MVL3103 Luxhide bonded leather or fabric	875							
		OVER/ W	LL DIME D	NSIONS H	SEAT W	DIMENS	IONS H	BACK DII W	MENSIONS H
ου Multi-Tilter, Mesh Back and Uph Seat Init weight: 47 LB 21.4 KG		in 26 <i>mm 660</i>	27 686	39.5 <i>1003</i>	20 <i>508</i>		17.5-22.5 <i>445-572</i>	19.5 <i>495</i>	20 <i>508</i>
Carton weight: 56 LB / <i>25.4 KG</i> Carton volume: 10.5 FT ³ <i>0.29 MT</i> ³	Ergonomic features: A, B, C, D, E, F, G, H, M, N, S, V	RTA 2	courier	1 per carton	CANADA	CHEENCLIMED			



DESCRIPTION	MODEL# / FEATURES								
		List price							
	MVL3104 Luxhide bonded leather or fabric	780							
		OVERA W	LL DIME D	NSIONS H	SEAT W	DIMENS D	IONS H	BACK DII W	MENSIONS H
		IN 26	27 686	38 <i>965</i>	20 <i>508</i>	18.5 <i>470</i>	16-21 <i>406-533</i>	19.5	20 <i>508</i>
Titter, Mesh Back and Uph Seat Unit weight: 36 LB 16.4 KG Carton weight: 45 LB 20.41 KG Carton volume: 10.5 FF 0.29 MT ³	Ergonomic features: A, B, C, D, H, M, N, S, V	мм 660 RTA 2	courier	900 1 per carton	CANADA		400-333	495	508
	А, Б, С, Д, П, IVI, IV, З, V	List price				-			
	MVL3106 Luxhide bonded leather or fabric	724							
		OVERA W	LL DIME D	NSIONS H	SEAT W	DIMENS D	SIONS H	BACK DII W	MENSIONS H
Task, Mesh Back and Uph Seat		in 26 <i>mm 660</i>	27 686	38 <i>965</i>	20 <i>508</i>	18.5 <i>470</i>	16-21 <i>406-533</i>	19.5 <i>495</i>	20 <i>508</i>
Unit weight: 31 LB <i>14.1 KG</i> Carton weight: 40 LB <i>18.14 KG</i> Carton volume: 10.5 FT ³ <i>0.29 MT</i> ³	Ergonomic features: C, D, E, H, M, N, V	RTA 2	courier	1 per carton	CANADA	CREENCUARD			
		List price							
50	MVL3107 Luxhide bonded leather or fabric	844							
		OVERA W	LL DIME D	NSIONS H	SEAT W	DIMENS D	SIONS H	BACK DII W	MENSIONS H
Armless Height Adjustable Chair, Mesh Back and Uph Seat Unit weight: 30 LB <i>13.6 KG</i>		in 20 <i>mm 508</i>	27 686	48 1219	20 <i>508</i>	18.5 <i>470</i>	23-33 <i>584-838</i>	19.5 <i>495</i>	20 <i>508</i>
Carton weight: 39 LB <i>17.69 KG</i> Carton volume: 10.5 FT ³ <i>0.29 MT</i> ³	Ergonomic features: C, D, M, N, V	RTA 2	courier	1 per carton	CANADA	CHENCULARD			
		List price							
	MVL3108 Luxhide bonded leather or fabric	957							
		OVERA W	LL DIME D	NSIONS H	SEAT W	DIMENS D	SIONS H	BACK DII W	MENSIONS H
♥ Weight Sensing Synchro-Tilter, Mesh Back and Uph Seat		in 26 <i>mm 660</i>	27 686	39 <i>991</i>	20 <i>508</i>	17.5-20.5 <i>445-521</i>	16.5-21.5 <i>419-546</i>	19.5 <i>495</i>	20 <i>508</i>
Unit weight: 42 LB <i>19.1 KG</i> Carton weight: 51 LB <i>23.13 KG</i> Carton volume: 10.5 FT ³ <i>0.29 MT</i> ³	Ergonomic features: A, B, C, D, E, H, L, M, N, V	RTA 2	courier	1 per carton	CANADA	CREENCLAND			
		List price							
	MVL3109 Luxhide bonded leather or fabric	924							
		OVERA W	LL DIME D	NSIONS H	SEAT W	DIMENS	SIONS H	BACK DII W	MENSIONS H
ே பூ மே Height Adjustable Chair w/Arms, Mesh Back and Uph Seat		IN 26 MM 660	27 686	48 1219	20 <i>508</i>	18.5 <i>470</i>	23-33 <i>584-838</i>	19.5 <i>495</i>	20 <i>508</i>
Unit weight: 36 LB <i>16.4 KG</i> Carton weight: 45 LB <i>20.41 KG</i> Carton volume: 10.5 FT ³ <i>0.29 MT</i> ³	Ergonomic features: C, D, H, M, N, V	RTA 2	courier	1 per carton	CANADA	CHENCUMED			



A AVRO[™]

SEATING

	MODEL# / FEATURES								
		List price							
	MVL3111 Luxhide bonded leather or fabric	904							
		OVERA W	LL DIME D	NSIONS H	SEA W	T DIMENS D	IONS H	BACK DII W	MENSIONS H
Synchro-Tilter, Uph Back and Seat Unit weight: 43 LB 19.5 KG		in 26 <i>mm 660</i>	27 686	38.5 <i>978</i>	20 <i>508</i>	18.5 <i>470</i>	16.5-21.5 <i>419-546</i>	19.5 <i>495</i>	20 <i>508</i>
Carton weight: 52 LB 23.59 KG Carton volume: 10.5 FT ³ 0.29 MT ³	Ergonomic features: A, B, C, D, H, L, M, N, V	RTA 2	courier	1 per carton	CANADA	CSEENCULED			
$\bigcap $	MU 0440	List price							
	MVL3113 Luxhide bonded leather or fabric	969							
		OVERA W	LL DIME D	NSIONS H	SEA W	T DIMENS D	IONS H	BACK DII W	MENSIONS H
G Multi-Tilter, Uph Back and Seat Unit weight: 48 LB <i>21.8 KG</i>		in 26 <i>mm 660</i>	27 686	39.5 <i>1003</i>	20 <i>508</i>	17.5-20.5 <i>445-521</i>	17.5-22.5 <i>445-572</i>	19.5 <i>495</i>	20 <i>508</i>
Carton weight: 57 LB 25.85 KG Carton volume: 10.5 FT ³ <i>0.29 MT</i> ³	Ergonomic features: A, B, C, D, E, F, G, H, M, N, S, V	RTA 2	courier	1 per carton	CANADA	CHEENCLAND			
\square		List price							
	MVL3114 Luxhide bonded leather or fabric	875							
		OVED		NSIONS	OF A				MENSIONS
		W	D	H	W	T DIMENS D	H	W	H
Tilter, Uph Back and Seat Unit weight: 37 LB 16.8 KG									
	Ergonomic features: A, B, C, D, H, M, N, S, V	W IN 26 <i>MM 660</i> RTA 2	D 27	Н 38	W 20	D 18.5	H 16-21	W 19.5	H 20
Unit weight: 37 LB <i>16.8 KG</i> Carton weight: 46 LB <i>20.87 KG</i>	A, B, C, D, H, M, N, S, V	W N 26 MM 660 RTA 2 List price	D 27 686 courier	Н 38 <i>965</i>	20 508	D 18.5 <i>470</i>	H 16-21	W 19.5	H 20
Unit weight: 37 LB <i>16.8 KG</i> Carton weight: 46 LB <i>20.87 KG</i>		W IN 26 <i>MM 660</i> RTA 2	D 27 686 courier	Н 38 <i>965</i>	20 508	D 18.5 <i>470</i>	H 16-21	W 19.5	H 20
Unit weight: 37 LB <i>16.8 KG</i> Carton weight: 46 LB <i>20.87 KG</i>	A, B, C, D, H, M, N, S, V MVL3116 Luxhide bonded leather	W IN 26 MM 660 RTA 2 List price 817	D 27 686 courier	Н 38 965 1 per carton	20 508	D 18.5 <i>470</i>	H 16-21 <i>406-533</i>	W 19.5 <i>495</i>	H 20
Unit weight: 37 LB <i>18.8 KG</i> Carton weight: 46 LB <i>20.87 KG</i> Carton volume: 10.5 FT ³ <i>0.29 MT</i> ³	A, B, C, D, H, M, N, S, V MVL3116 Luxhide bonded leather	W IN 26 MM 660 RTA 2 List price 817	D 27 686 courier	H 38 965 1 per carton NSIONS	W 20 508 <u>CANADA</u> SEA	D 18.5 470 ©	H 16-21 406-533	W 19.5 <i>495</i> BACK DII	H 20 508 MENSIONS
Unit weight: 37 LB <i>16.8 KG</i> Carton weight: 46 LB <i>20.87 KG</i> Carton volume: 10.5 FT [®] <i>0.29 MT</i> ⁹	A, B, C, D, H, M, N, S, V MVL3116 Luxhide bonded leather	W N 26 M 660 RTA 2 List price 817 OVERA W N 26	D 27 686 courier	H 38 965 1 per carton NSIONS H 38	W 20 508 caliboa SEA W 20	D 18.5 470 ECCENT T DIMENS D 18.5	Н 16-21 406-533 IONS H 16-21	W 19.5 <i>495</i> BACK DII W 19.5	н 20 508 Менsions Н 20
Unit weight: 37 LB <i>18.8 KG</i> Carton weight: 46 LB <i>20.87 KG</i> Carton volume: 10.5 FT [®] <i>0.29 MT</i> ⁹	A, B, C, D, H, M, N, S, V MVL3116 Luxhide bonded leather or fabric Ergonomic features: C, D, E, H, M, N, V	W IN 26 RTA 2 List price 817 OVERA IN 26 MM 660 RTA 2 List price	D 27 686 courter € €	H 38 965 1 per carton NSIONS H 38 965	W 20 508 CANDA SEA W 20 508	D 18.5 470 E T DIMENS D 18.5 470	Н 16-21 406-533 IONS H 16-21	W 19.5 <i>495</i> BACK DII W 19.5	н 20 508 Менsions Н 20
Unit weight: 37 LB <i>16.8 KG</i> Carton weight: 46 LB <i>20.87 KG</i>	A, B, C, D, H, M, N, S, V MVL3116 Luxhide bonded leather or fabric	W NN 26 RTA 2 List price 817 OVERA NN 26 MM 660 RTA 2	D 27 686 courter € €	H 38 965 1 per carton NSIONS H 38 965	W 20 508 CANDA SEA W 20 508	D 18.5 470 E T DIMENS D 18.5 470	Н 16-21 406-533 IONS H 16-21	W 19.5 <i>495</i> BACK DII W 19.5	н 20 508 Менsions Н 20
Unit weight: 37 LB 16.8 KG Carton weight: 46 LB 20.87 KG Carton volume: 10.5 FT ³ 0.29 MT ³	A, B, C, D, H, M, N, S, V MVL3116 Luxhide bonded leather or fabric Ergonomic features: C, D, E, H, M, N, V MVL3117 Luxhide bonded leather	W NM 26 RTA 2 List price 817 OVERA NM 26 MM 660 RTA 2 List price 938	D 27 686 courter € €	Н 38 965 1 per carton NSIONS Н 38 965 1 per carton	W 20 508 салова SEA W 20 508 салова	D 18.5 470 E T DIMENS D 18.5 470	Н 16-21 406-533 IONS Н 16-21 406-533	W 19.5 495 BACK DII W 19.5 495	н 20 508 Менsions Н 20
Unit weight: 37 LB <i>18.8 KG</i> Carton weight: 46 LB <i>20.87 KG</i> Carton volume: 10.5 FT [®] <i>0.29 MT</i> ⁹	A, B, C, D, H, M, N, S, V MVL3116 Luxhide bonded leather or fabric Ergonomic features: C, D, E, H, M, N, V MVL3117 Luxhide bonded leather	W № 26 RTA 2 List price 817 OVERA № 26 MM 660 RTA 2 List price 938 OVERA	D 27 686 courier ■ NLL DIME 27 686 courier ■ 8 8 8 8 8 8 8 8 8 8 8 8 8 8 8 8 8 8	H 38 965 1 per carton NSIONS NSIONS	W 20 508 CANDA SEA 20 508 CANDA SEA	D 18.5 470 C D 18.5 470 18.5 470 C C T DIMENS	Н 16-21 406-533 IONS H 16-21 406-533	W 19.5 495 BACK DII W 19.5 495 BACK DII	Н 20 508 МЕNSIONS Н 20 508 МЕЛЯНИЯ МЕЛЯ



DESCRIPTION

MODEL# / FEATURES

$\left(\int \right)$	MVL3118	List price 1049							
	Luxhide bonded leather or fabric					T DIMENS			MENSIONS
		W	D	н	W	D	Н	w	H
Weight Sensing Synchro-Tilter, Uph Back and Seat Unit weight: 43 LB 19.5 KG		in 26 <i>mm 660</i>	27 686	39 <i>991</i>	20 <i>508</i>	445-521	16.5-21.5 <i>419-546</i>	19.5 <i>495</i>	20 <i>508</i>
Carton weight: 52 LB <i>23.59 KG</i> Carton volume: 10.5 FT ³ <i>0.29 MT</i> ³	Ergonomic features: A, B, C, D, E, H, L, M, N, V	RTA 2	courier	1 per carton	CANADA	CHEINCUARD			
$\prod_{i=1}^{n}$		List price							
	MVL3119 Luxhide bonded leather or fabric	1020							
-		OVERA W	LL DIME D	NSIONS H	SEA W	T DIMENS D	IONS H	BACK DI	MENSIONS H
Height Adjustable Chair w/Arms, Uph Back and Seat		in 26 <i>mm 660</i>	27 686	48 1219	20 <i>508</i>	18.5 <i>470</i>	23-33 <i>584-838</i>	19.5 <i>495</i>	20 <i>508</i>
Unit weight: 37 LB <i>16.8 KG</i> Carton weight: 46 LB <i>20.87 KG</i> Carton volume: 10.5 FT ³ <i>0.29 MT</i> ³	Ergonomic features: C, D, H, M, N, V	RTA 2	courier	1 per carton	CANADA	CHERKCUMP			
		List price							
- A	MVL3121 Black mesh	866							
		OVERA W	LL DIME D	NSIONS H	SEA W	T DIMENS D	IONS H	BACK DII W	MENSIONS H
Synchro-Tilter, Mesh Back and Seat Unit weight: 43 LB <i>19.5 KG</i>		in 26 <i>mm 660</i>	27 <i>686</i>	38.5 <i>978</i>	20 <i>508</i>	18.5 <i>470</i>	16.5-21.5 <i>419-546</i>	19.5 <i>495</i>	20 <i>508</i>
Carton weight: 52 LB <i>23.59 KG</i> Carton volume: 10.5 FT ³ <i>0.29 MT³</i>	Ergonomic features: A, B, C, D, H, L, M, V	RTA 2	courier	1 per carton	ENGINEERED TESTED ASSEMBLED Computesté mon	LE CHEINCLARD			
		List price							
-A	MVL3123 Black mesh	930							
		OVERA W	LL DIME D	NSIONS H	SEA W	T DIMENS D	IONS H	BACK DII W	MENSIONS H
Multi-Tilter, Mesh Back and Seat Jnit weight: 48 LB 21.8 KG		in 26 <i>mm 660</i>	27 686	39.5 <i>1003</i>	20 <i>508</i>		17.5-22.5 <i>445-572</i>	19.5 <i>495</i>	20 <i>508</i>
Carton weight: 57 LB <i>25.85 KG</i> Carton volume: 10.5 FT ³ <i>0.29 MT</i> ³	Ergonomic features: A, B, C, D, E, F, G, H, M, S, V	RTA 2	courier	1 per carton	ENDIMEERED TESTED ASSEMBLED Odikju testé mon				
		List price							
E II	MVL3124 Black mesh	835							
		OVERA W	LL DIME D	NSIONS H	SEA W	T DIMENS D	IONS H	BACK DII W	MENSIONS H
Tilter, Mesh Back and Seat		in 26 <i>mm 660</i>	27 686	38 <i>965</i>	20 <i>508</i>	18.5 <i>470</i>	16-21 <i>406-533</i>	19.5 <i>495</i>	20 508
Unit weight: 37 LB <i>16.8 KG</i> Carton weight: 46 LB <i>20.87 KG</i> Carton volume: 10.5 FT ³ <i>0.29 MT</i> ³	Ergonomic features: A, B, C, D, H, M, S, V	RTA 2	courier	1 per carton	ENGINEERED TESTER ASSEMBLED Conçu testé mon				

A AVRO[™]

SEATING

DESCRIPTION	MODEL# / FEATURES								
		List price							
	MVL3126 Black mesh	779							
		OVERA W	LL DIME D	NSIONS H	SEAT W	DIMENS D	IONS H	BACK DII W	MENSIONS H
G G Task, Mesh Back and Seat Unit weight: 32 LB 14.5 KG		in 26 <i>mm 660</i>	27 686	38 <i>965</i>	20 <i>508</i>	18.5 <i>470</i>	16-21 <i>406-533</i>	19.5 <i>495</i>	20 <i>508</i>
Carton weight: 41 LB <i>18.6 KG</i> Carton volume: 10.5 FT ³ <i>0.29 MT</i> ³	Ergonomic features: C, D, E, H, M, V	RTA 2	courier	1 per carton	ENGINEERED TESTED ASSEMBLED Conçu testé month	CISEINCUARD			
		List price							
	MVL3127 Black mesh	899							
		OVERA W	LL DIME D	NSIONS H	SEAT W	DIMENS D	IONS H	BACK DII W	MENSIONS H
Armless Height Adjustable Chair, Mesh Back and Seat		in 20 <i>mm 508</i>	27 686	48 1219	20 <i>508</i>	18.5 <i>470</i>	23-33 <i>584-838</i>	19.5 <i>495</i>	20 <i>508</i>
Carton weight: 40 LB <i>18.14 KG</i> Carton volume: 10.5 FT ³ <i>0.29 MT</i> ³	Ergonomic features: C, D, M, V	RTA 2	courier	1 per carton	ENGINEERED TESTED ASSEMBLED Conquiteste monto	CHENCUMED			
		List price							
EI	MVL3128 Black mesh	1012							
		OVERA W	LL DIME D	NSIONS H	SEAT W	DIMENS D	IONS H	BACK DII W	MENSIONS H
Weight Sensing Synchro-Tilter, Mesh Back and Seat Jnit weight: 43 LB 19.5 KG		in 26 <i>mm 660</i>	27 686	39 <i>991</i>	20 <i>508</i>	17.5-20.5 <i>445-521</i>	16.5-21.5 <i>419-546</i>	19.5 <i>495</i>	20 508
Carton weight: 52 LB <i>23.59 KG</i> Carton volume: 10.5 FT ³ <i>0.29 MT³</i>	Ergonomic features: A, B, C, D, E, H, L, M, V	RTA 2	courier	1 per carton	ENGINEERED Tested Assembled Computeste Monto	CEEENCLARD			
		List price							
T	MVL3129 Black mesh	979							
		OVERA W	LL DIME D	NSIONS H	SEAT W	DIMENS D	IONS H	BACK DII W	MENSIONS H
Height Adjustable Chair w/Arms, Mesh Back and Seat Unit weight: 37 LB <i>16.8 KG</i>		in 26 <i>mm 660</i>	27 686	48 1219	20 <i>508</i>	18.5 <i>470</i>	23-33 <i>584-838</i>	19.5 <i>495</i>	20 <i>508</i>
Unit weight: 37 LB <i>18.8 KG</i> Carton weight: 46 LB <i>20.87 KG</i> Carton volume: 10.5 FT ³ <i>0.29 MT</i> ³	Ergonomic features: C, D, H, M, V	RTA 2	courier	1 per carton	ENGINEERED TESTED ASSEMBLED Conçu teste Monte	CARENCLIARD			



AVRO 350



model MVL11716

STANDARD FEATURES

- Canadian made seating specifically intended for users of above average height and/or weight.
- High comfort seat made from Ultracell high density, high resilient foam.
- Breathable mesh back.
- Standard with height and width adjustable arms with sliding, rotating and locabke armcaps.
- Width adjustable arm extensions are standard and allow the arms to move away from the seat by 2" on each side for additional space.
- Black frame with a Black heavy duty 5-prong, injection molded fiberglass reinforced nylon base.
- Dual wheel carpet casters (C65) are standard.
- Mesh back is available in Black (MS69), Natural (MS74) and Stone (MS71).
- Seat can be upholstered in Luxhide bonded leather (various colours) or in all Global grade 1 seating textiles (see page 138).
- Compliant with the emissions guidelines set by the GREENGUARD Environmental Institute.
- Limited Warranty (5-year exceptions apply see page 142).
- Textile or upholstery material on these products must exceed 100,000 double rubs for the textile portion of the warranty to apply.
- Weight capacity for this series is 350 lbs.

OPTIONAL FEATURES

• For hard surface flooring casters, please specify (C65R). Add \$21/set.

	AVRO 350 [™]	A
CHAIR ADJUSTMENTS		

- Multi-tilter mechanism with infinite position tilt lock.
- Infinite position back and seat angle adjustments, including forward tilt.
- Tilt tension adjustment.
- Side activated sliding seat depth adjustment.
- Height and depth adjustable lumbar support.
- Pneumatic seat height adjustment.

ALTERNATE TEXTILE OPTIONS

 Graded-in textiles are available (seat only). No minimum quantities. Contact Customer Service for pricing.

DESCRIPTION	MODEL# / FEATURES								
		List price							
	MVL11716 Luxhide bonded leather or fabric)	1095							
27			ALL DIME			T DIMENS			MENSIONS
		W	D	Н	w	D	Н	W	Н
		IN 26	25	40.5	21.5	16.5-18.5	18.5-22.5	20	20
Mesh High Back Heavy Duty Multi-Tilter		мм 660	635	1029	546	419-470	470-572	508	508
Unit weight: 53.5 LB <i>24.3 KG</i> Carton weight: 66 LB <i>29.94 KG</i> Carton volume: 11.75 FT ³ <i>0.33 MT</i> ³	Ergonomic features: A, B, C, D, E, F, G, H, M, N,Q, R, S,	V RTA 2		1 per carton	CANADA	Castin Curad			



B BETA[™]

BETA





model MVL2729

model MVL2718

STANDARD FEATURES

- Posture task chairs. Canadian made.
- Generous size seat and back, fully upholstered.Standard with height adjustable T-arms with
- durable self-skinned urethane (SSU) armcaps
- (except armless models).Height adjustable chairs are equipped with an adjustable Chrome footrest.
- Dual wheel carpet casters (C65) are standard.
- Can be upholstered in all Global grade 1 seating textiles with the exception of Luxhide (see page 138).
- Compliant with the emissions guidelines set by the GREENGUARD Environmental Institute.
- Limited Warranty (5-year exceptions apply see page 142).
- Weight capacity for this series is 300 lbs.

CHAIR ADJUSTMENTS

• Infinite back angle and back height adjustment.

SEATING

• Pneumatic seat height adjustment.

OPTIONAL FEATURES

- For hard surface flooring casters, please specify (**C65R**). Add \$21/set.
- Bantam is a durable, bleach cleanable (9:1) vinyl, but due to the stiff nature of the textile, this vinyl is prone to bunching and will not upholster as smoothly as other coverings in this series.

DESCRIPTION	MODEL# / FEATURES							
		List price						
(191)	MVL2718	589						
		OVERALL W	DIMENSION D H		T DIMEN: D	SIONS H	BACK DI W	MENSIONS H
right Adjustable Armless Posture Task it weight: 41 LB 18.6 KG		ім 20.5 <i>мм 521</i>	23.5 4 <i>597 11</i>		16.5 <i>419</i>	22-30 <i>559-762</i>	18.5 <i>470</i>	16-19 <i>406-483</i>
arton weight: 46 LB <i>20.87 KG</i> arton volume: 6.75 FT3 <i>0.19 MT</i> 3	Ergonomic features: C, D, G, M, N	RTA 2	courier 1 per c	arton CANADA	CHEENCLAND			
		List price						
	MVL2719	688						
		OVERALL W	DIMENSION D H		T DIMEN: D	SIONS H	BACK DI W	MENSIONS H
right Adjustable Posture Task w/Arms it weight: 46 LB 20.9 KG		in 24.5 <i>mm 622</i>	23.5 4 <i>597 11</i>		16.5 <i>419</i>	22-30 <i>559-762</i>	18.5 <i>470</i>	16-19 <i>406-483</i>
It weight. 40 LB <i>20.9 KB</i> rton weight: 51 LB <i>23.13 KG</i> rton volume: 6.75 FT3 <i>0.19 MT</i> ³	Ergonomic features: C, D, G, H, M, N	RTA 2	courier 1 per c	carton CANADA	CHENRICALMED			
		List price						
	MVL2728	381						
		OVERALL W	DIMENSION D H		T DIMEN: D	SIONS H	BACK DI W	MENSIONS H
mless Posture Task		іл 20.5 <i>мм 521</i>	22 38 559 97		17 <i>432</i>	16.5-21.5 <i>419-546</i>	18.5 <i>470</i>	16-20 <i>406-508</i>
it weight: 27 LB <i>12.3 KG</i> rton weight: 31 LB <i>14.06 KG</i> rton volume: 4.9 FT ³ <i>0.13 MT</i> ³	Ergonomic features: C, D, G, M, N	RTA 2	courier 1 per c	carton CANADA	CHER COLLED			
\bigcirc		List price						
	MVL2729	482						
		OVERALL W	DIMENSION D H		T DIMEN: D	SIONS H	BACK DI W	MENSIONS H
sture Task w/Arms		in 24 <i>mm 610</i>	22 38 559 97		17 <i>432</i>	16.5-21.5 <i>419-546</i>	18.5 <i>470</i>	16-20 <i>406-508</i>
iit weight: 33 LB <i>15 KG</i> rton weight: 38 LB <i>17.24 KG</i> rton volume: 6.75 FT3 <i>0.19 MT</i> 3	Ergonomic features: C, D, G, H, M, N	RTA 2	courier 1 per c	arton CANADA	CHERKOLAND			



BETA[™] / BOLT[™] / BRIGHTON[™] B

ESCRIPTION	MODEL# / FEATURES								
		List price							
	MVL2784	119							
		OVER W	ALL DIME D	NSIONS H	SEAT D W	IMENSI D	ONS H	BACK DIN W	MENSIONS H
ight Adjustable T-Arms - 1 pair it weight: 8 LB <i>3.6 KG</i>		in 3 <i>mm 76</i>	10 <i>254</i>	12 <i>305</i>	-	-	-	-	-
arton weight: 10 LB <i>4.54 KG</i> arton volume: 1.3 FT ³ <i>0.03 MT</i> ³		RTA 00		1 pair per carto	n (pricing is for th	e pair, spe	cifications are f	or one arm)	
LT		STANDA	RD FEATU	RES		CI	IAIR ADJUS	TMENTS	
			priced mes	•				ith upright posit	ion tilt lock.
			hable mesh resistant ar			•	Tilt tension a	idjustment. eat height adjus	tmont
Т				ight adjustable	T-arms with	-	i noumatic s	our noight dujus	diffort.
		durab	le self-skini	ned urethane (S	SU) armcaps.	01	PTIONAL FE/	TURES	
				et casters (C65)				flooring casters	
-			available in Black mesh	Black mesh fab back.	ric (IVIS2U) sea	t	purchased s	eparately. Add S	\$96/set.
T				he emissions gu D Environmenta					
odel OTG11510B				/ (2-year excepti	ions apply - see	9			
		page · • Weigh		for this series is	s 300 lbs.				
ESCRIPTION	MODEL# / FEATURES								
		List price							
	OTG11510B	492							

		IN 25	21.5	35.5	19.5	17	17.5-21.5	18	16.5	
Tilter, Mesh Back Unit weight: 36 LB <i>16.32 KG</i>		мм 635	546	902	495	432	445-546	457	419	
Carton weight: 36 LB <i>16.33 KG</i> Carton volume: 4.6 FT ³ <i>0.13 MT³</i>	Ergonomic features: A, B, C, H, M, N, S	RTA 8	courier	1 per carton		CASENCLARD				

BRIGHTON



model MVL2787

STANDARD FEATURES

- High back management chair.
- High comfort design, Canadian made.
- Contoured seat and back with integrated headrest.
- Black arms and base.
- Loop arms with upholstered armcaps.
- Dual wheel carpet casters (C65) are standard.
- Seating surfaces can be upholstered in Luxhide bonded leather, in various colours (see page 138).
- Compliant with the emissions guidelines set by the GREENGUARD Environmental Institute.
- Limited Warranty (5-year exceptions apply see page 142).
- Weight capacity for this series is 300 lbs.

CHAIR ADJUSTMENTS

- Center tilt with upright position tilt lock.
- Tilt tension adjustment.
- Pneumatic seat height adjustment.

OPTIONAL FEATURES

 For hard surface flooring casters, please specify (C65R). Add \$21/set.

DESCRIPTION	MODEL# / FEATURES									
		List price								
	MVL2787	798								
		OVERA W	LL DIME D	NSIONS H	SEAT W	DIMENS D	SIONS H	BACK DI	MENSIONS H	
High Back Tilter Unit weight: 42 LB <i>19.1 KG</i>		in 26.5 <i>mm 673</i>	28 711	44 1118	21.5 <i>546</i>	20 <i>508</i>	16-21 <i>406-533</i>	20 <i>508</i>	25.5 <i>648</i>	
Carton weight: 54 LB <i>24.49 KG</i> Carton volume: 10.5 FT ³ <i>0.29 MT³</i>	Ergonomic features: A, B, C, M, N, S	RTA 8	courier	1 per carton	CANADA	CASSINCULARD				

B BRIGHTON FX[™]

BRIGHTON FX



shown in Black and Blue (A19F)



model MVL11712 shown in Black and Red (A18F)

STANDARD FEATURES

- High back tilter chair with a gaming-inspired aesthetic, suitable for management or conference rooms.
- High comfort design, Canadian made.
- Contoured seat and back with integrated headrest
- Fixed lopp arms with upholstered dual colourway armcaps.
- Black base with dual wheel carpet casters (C65) are standard.
- MVL11712 features a height adjustable and articulating headrest.
- Seating surfaces are upholstered in Luxhide bonded leather and vinyl in Black and Blue (A19F) or Black and Red (A18F).
- Compliant with the emissions guidelines set by the GREENGUARD Environmental Institute.
- Limited Warranty (5-year exceptions apply see page 142).
- Weight capacity for this series is 300 lbs.

CHAIR ADJUSTMENTS

• Center tilt with upright position tilt lock.

SEATING

- Tilt tension adjustment.
- Pneumatic seat height adjustment.

OPTIONAL FEATURES

• For hard surface flooring casters, please specify (C65R). Add \$21/set.

ESCRIPTION	MODEL# / FEATURES								
		List price							
	MVL11711	798							
		OVERA		ISIONS	SEAT	DIMENS	IONS	BACK DI	MENSIONS
		W	D	Н	W	D	Н	W	Н
gh Back Tilter it weight: 41.5 LB <i>18.9 KG</i>		in 26 <i>mm 660</i>	26.5 <i>673</i>	44.75 <i>1137</i>	22 559	19.5 <i>495</i>	18-23.5 <i>457-597</i>	18.5 <i>470</i>	24 610
ton weight: 54 LB <i>24.49 KG</i> ton volume: 10.5 FT ³ <i>0.29 MT</i> ³	Ergonomic features: A, B, C, M, N, S	RTA 2	courier	1 per carton	CANADA	CREINCOMARD			
		List price							
	MVL11712	935							
		OVERA W	LL DIMEN D	NSIONS H	SEAT W	DIMENS D	IONS H	BACK DII W	MENSIONS H
		IN 26	26.5	53.5	22	19.5	18-23.5	18.5	35.5
Jh Back Tilter w/Headrest t weight: 45 LB <i>20.5 KG</i>		мм 660	673	1359	559	495	457-597	470	902
ton weight: 58 LB <i>26.31 KG</i> ton volume: 10.5 FT ³ <i>0.29 MT³</i>	Ergonomic features: A, B, C, M, N, S	RTA 8		1 per carton	CANADA	CHENCUMED			



CAMAN



WAN





model MVL11886

model MVL11888

STANDARD FEATURES

- Canadian made.Welded steel frame in Black finish.
- Fixed arms with self-skinned urethane (SSU) armcaps.
- Dual wheel carpet casters (C65) are standard (except guest chairs).
- Seating surfaces can be upholstered in Luxhide bonded leather, in various colours or in all Global grade 1 seating textiles (see page 138).
- Compliant with the emissions guidelines set by the GREENGUARD Environmental Institute.
- Limited Warranty (5-year exceptions apply see page 142).
- Weight capacity for this series is 300 lbs.

TILTER CHAIR ADJUSTMENTS

- Center tilt with upright position tilt lock
- Tilt tension adjustment.
- Pneumatic seat height adjustment.

OPTIONAL FEATURES

• For hard surface flooring casters, please specify (**C65R**). Add \$21/set.

ALTERNATE TEXTILE OPTIONS

• Graded-in textiles are available. No minimum quantities. Contact Customer Service for pricing.

DESCRIPTION	MODEL# / FEATURES								
		List price							
	MVL11886 Luxhide bonded leather or fabric	532							
		OVERA		ISIONS	SEAT	DIMENS	IONS	BACK DI	MENSIONS
		W	D	Н	W	D	Н	W	Н
High Back Tilter Unit weight: 31 LB <i>14.1 KG</i>		in 25 <i>mm 635</i>	27 686	40 1016	20.5 <i>521</i>	18 <i>457</i>	16-20 <i>406-508</i>	19.5 <i>495</i>	22.5 <i>572</i>
Carton weight: 36.5 LB <i>16.56 KG</i> Carton volume: 22.5 FT ³ <i>0.63 MT³</i>	Ergonomic features: A, B, C, M, N, S	RTA 00	2	per carton (pric	ing and specific	ations are f	or one chair)	CANADA	CORRANGELIMOD
		List price							
	MVL11888 Luxhide bonded leather or fabric	447							
				ISIONS		DIMENS	IONS	BACK DI	MENSIONS
		W	D	Н	W	D	Н	w	H
Medium Back Guest Chair - Sled Base		in 24.5 <i>mm 622</i>	25 <i>635</i>	33 <i>838</i>	20 <i>508</i>	18 <i>457</i>	17 <i>432</i>	20 <i>508</i>	17 <i>432</i>
Jnit weight: 23 LB <i>10.5 KG</i> 2arton weight: 28.5 LB <i>12.93 KG</i> 2arton volume: 22.5 FT ³ <i>0.63 MT³</i>	Ergonomic features: M, N	RTA 00	2	per carton (pric	ing and specific	ations are f	or one chair)	CANADA	CREEMSCHARD



CARLETON



model OTG11359

STANDARD FEATURES

- Available in high back and extended high back models.
- S-curve back shape for support of lumbar, shoulders and head.
- Contoured seat with waterfall seat front.
- Standard with height adjustable T-arms with durable self-skinned urethane (SSU) armcaps.
- Dual wheel carpet casters (C1) are standard.
- Seating surfaces are upholstered in Graphite polyester only.
- Compliant with the emissions guidelines set by the GREENGUARD Environmental Institute.
- Limited Warranty (2-year exceptions apply see page 142).
- Weight capacity for this series is 300 lbs.

CHAIR ADJUSTMENTS

• Center tilt with upright position tilt lock.

SEATING

- Tilt tension adjustment.
- Pneumatic seat height adjustment.

OPTIONAL FEATURES

• Hard surface flooring casters (**C9R**) can be purchased separately. Add \$96/set.

ESCRIPTION	MODEL# / FEATURES								
		List price							
TT T	OTG11358	585							
		OVERA W	LL DIMEI D	NSIONS H	SEAT W	DIMENS	SIONS H	BACK DII W	MENSIONS H
igh Back Tilter hit weight: 42 LB <i>19.05 KG</i>		in 25 <i>mm 635</i>	27.5 <i>699</i>	43 1 <i>092</i>	19.5 <i>495</i>	19 <i>483</i>	18.5-22.5 <i>470-572</i>	19 <i>483</i>	22.5 <i>572</i>
rrton weight: 42 LB <i>19.05 KG</i> rrton volume: 6.5 FT ³ <i>0.18 MT</i> ³	Ergonomic features: A, B, C, H, M, N, S		courier	1 per carton		CHEINCUME			
		List price							
	OTG11359	615							
		OVERA W	LL DIMEI D	NSIONS H	SEAT W	DIMENS D	SIONS H	BACK DII W	MENSIONS H
tended High Back Tilter it weight: 43 LB 19.5 KG		in 25 <i>mm 635</i>	28 711	47 1194	19.5 <i>495</i>	19 <i>483</i>	18.5-22.5 <i>470-572</i>	19 <i>483</i>	28 711
rton weight: 43 LB <i>19.5 KG</i> rton volume: 7 FT ³ <i>0.19 MT³</i>	Ergonomic features: A, B, C, H, M, N, S		courier	1 per carton		CHENCUM			





model OTG3915

STANDARD FEATURES

- Multi-purpose guest chair.
- Durable oval steel four-legged frame.
- Contoured back and seat cushions with waterfall seat edge.
- Upholstered armcaps.
- Seating surfaces are upholstered in Black Luxhide bonded leather.
- Compliant with the emissions guidelines set by the GREENGUARD Environmental Institute.
- Limited Warranty (2-year exceptions apply see page 142).
- Weight capacity for this series is 300 lbs.

DESCRIPTION	MODEL# / FEATURES								
		List price							
	OTG3915	416							
		OVERA W	LL DIME D	NSIONS H	SEAT W	DIMENSI D	IONS H	BACK DII W	MENSIONS H
U Guest Chair Unit weight: 26 LB <i>11.8 KG</i>		in 24.5 <i>mm 622</i>	26 <i>660</i>	34.5 <i>876</i>	21.5 <i>546</i>	18.5 <i>470</i>	19 <i>483</i>	21.5 <i>546</i>	16 <i>406</i>
Carton weight: 30 LB <i>13.61 KG</i> Carton volume: 6.25 FT ³ <i>0.17 MT³</i>	Ergonomic features: M, N	RTA 8	courier	1 per carton		CHEINCLIARD			



COBALT



model MVL2785

STANDARD FEATURES

- General purpose medium back tilter. Canadian made.
- Standard with height adjustable T-arms with durable self-skinned urethane (SSU) armcaps.
- Dual wheel carpet casters (C65) are standard.
- Seating surfaces can be upholstered in Luxhide bonded leather, in various colours or in all Global grade 1 seating textiles (see page 138).
- Compliant with the emissions guidelines set by the GREENGUARD Environmental Institute.
- Limited Warranty (5-year exceptions apply see page 142).
- Weight capacity for this series is 300 lbs.

CHAIR ADJUSTMENTS

• Center tilt with upright position tilt lock.

SEATING

- Tilt tension adjustment.
- Pneumatic seat height adjustment.

OPTIONAL FEATURES

• For hard surface flooring casters, please specify (C65R). Add \$21/set.

DESCRIPTION	MODEL# / FEATURES								
\bigcirc		List price							
	MVL2785 Luxhide bonded leather or fabric	506							
		OVERA W	LL DIME D	NSIONS H	SEAT W	DIMENS	SIONS H	BACK DI W	MENSIONS H
Medium Back Tilter Unit weight: 35 LB <i>15.9 KG</i>		in 25.5 <i>mm 648</i>	24.5 <i>622</i>	36 <i>914</i>	20 <i>508</i>	17 <i>432</i>	15.5-19.5 <i>394-495</i>	18.5 <i>470</i>	18 <i>457</i>
Carton weight: 40 LB <i>18.14 KG</i> Carton volume: 5.5 FT ³ <i>0.15 MT³</i>	Ergonomic features: A, B, C, H, M, N, S	RTA 2	courier	1 per carton	CANADA	CREENCLIMED			

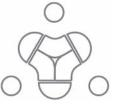
CRAFT

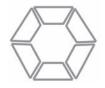






Sample layout Two square units, three rectangle units, three curve-120 degree units, one wedge unit





3-way layout Three curve-120 degree units, three half round units and three round units



Six wedge units



- Craft is a modular lounge seating series that is easy to configure, durable and ideal for open spaces.
- Modular non-handed components, can be reconfigured to suit your space.
- Curve-120 degree units can create 3-way and collaborative pod configurations.
- Cushions are fully upholstered and mounted on 1.5" high nylon glides.
- Can be upholstered in all Global grade 1 seating textiles or in Luxhide bonded leather (see page 138).
- · Compliant with the emissions guidelines set by the GREENGUARD Environmental Institute.
- · Limited Warranty (5-year exceptions apply see page 142).
- Weight capacity for this series is 300 lbs. per seat

(C107). Add \$42.

OPTIONAL FEATURES

· For hard surface flooring casters, please specify (C107R). Add \$59.

· For dual wheel carpet casters, please specify

ALTERNATE TEXTILE OPTIONS

 Graded-in textiles are available. No minimum quantities. Contact Customer Service for pricing.

COMPLIMENTARY TABLES AVAILABLE

· Perfect partner for Craft Seating (see page 31).



3

CANADA

1 per carton

1

Sample lavout Two wedge units



DESCRIPTION **MODEL# / FEATURES** List price MVL13007 413 **OVERALL DIMENSIONS BACK DIMENSIONS** SEAT DIMENSIONS w D w D н w Н н IN 20 20 17.5 Round 20" Unit мм 508 508 445 Unit weight: 17 LB | 7.7 KG Carton weight: 23 LB | 10.43 KG 9 RTA 1 1 per carton Ĩ Carton volume: 5.25 FT3 | 0.14 MT3 List price MVL13008 539 **OVERALL DIMENSIONS** SEAT DIMENSIONS BACK DIMENSIONS D w D Н w w Н н 40 21 17.5 IN _ мм 1016 533 445 _

RTA 1

six round units

Half Round 40" Unit Unit weight: 33 LB | 15 KG Carton weight: 41 LB | 18.6 KG Carton volume: 9.5 FT3 | 0.26 MT3



C CRAFT[™]

SEATING

DESCRIPTION	MODEL# / FEATURES								
		List price							
	MVL13009	539							
		OVERA W	ALL DIME D	INSIONS H	SEAT W	DIMENS	IONS H	BACK DI	MENSIONS H
Vedge Unit nit weight: 29 LB <i>13.2 KG</i>		in 40 <i>mm 1016</i>	17.75 <i>451</i>	17.5 <i>445</i>	-	-	-	-	-
arton weight: 37 LB <i>16.78 KG</i> arton volume: 8 FT ³ <i>0.22 MT</i> ³		RTA 1	courier	1 per carton	CANADA	CHEENCOLMAD			
		List price							
	MVL13010	634							
		OVERA W	ALL DIME D	NSIONS H	SEAT W	DIMENS	IONS H	BACK DII W	MENSIONS H
Surve-120 Degree Unit		IN 43.5 MM 1105	27.5 <i>699</i>	17.5 <i>445</i>	-	-	-	-	-
nit weight: 37 LB <i>16.8 KG</i> arton weight: 49 LB <i>22.23 KG</i> arton volume: 13.25 FT ³ <i>0.37 MT</i> ³		RTA 1		1 per carton	CANADA	CREENCLARD			
		List price							
	MVL13011	506							
		OVER/ W	ALL DIME D	INSIONS H	SEAT W	DIMENS	IONS H	BACK DI	MENSIONS H
ectangle Unit		in 40 <i>mm 1016</i>	20 <i>508</i>	17.5 <i>445</i>	-	-	-	-	-
nit weight: 37 LB <i>16.8 KG</i> arton weight: 47 LB <i>21.32 KG</i> arton volume: 9.5 FT ³ <i>0.26 MT</i> ³		RTA 1	courier	1 per carton	CANADA	CHERICLIARD			
		List price							
	MVL13012	381							
		OVERA W	ALL DIME D	INSIONS H	SEAT W	DIMENS	IONS H	BACK DII W	MENSIONS H
Square Unit		in 20 <i>mm 508</i>	20 <i>508</i>	17.5 <i>445</i>	-	-	-	-	-
nit weight: 22 LB <i>10 KG</i> arton weight: 28 LB <i>12.7 KG</i> arton volume: 5.25 FT ³ <i>0.14 MT</i> ³		RTA 1	courier	1 per carton	CANADA	CASEINCLIMED			



CRAFT TABLES





- Craft tables are the perfect partner to Craft seating products in creating casual meeting solutions for today's workplace and learning environments.
- Overtables are designed to overlap Craft seating units or to be used alone. Overtables are easy to move wherever needed.
- Coffee and side tables provide a convenient place to set your drinks, a light lunch or your personal devices during an impromptu discussion.
- Coffee and side tables help to anchor a space and provide nesting spaces to keep the area tidy when mobile Craft cubes are not in use.
- Side tables are optional with cutouts to accommodate to power or USB charging

CONSTRUCTION

- 1" thick thermally fused laminate surfaces with 2mm thick matching edgeband. - Equipped with levelers for uneven surfaces
- When square cubes are fully nested, the cubes extend 3" beyond the perimeter of the laminate as an invitation to be pulled out and used again.

FINISHES

ACJ

DES

· Docking tables may be ordered in any of the

• Overtable tops may be ordered in any of the

base in another at no upcharge.

Absolute Acajou

Dark Espresso

Chrome finish only.

ASN Asian Night

AWC Avant Cherry

AWH Avant Honey

CMB Clear Maple

DWT Designer White

standard laminate finishes below; including

two-tone where the top is in one finish and the

standard laminate finishes below. Legs in are

NBL

NGI

NEL

NML

Noce Bionco

Noce Grigio

Noce Medio

WHC White Chocolate

WCR Winter Cherry

Noce Leggero

• Overtables:

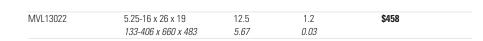
- 11/16" thick thermally fused laminate top with matching self edge.
- 1/2" diameter steel wire legs. Legs include clear polycarbonate glides.
- Sized to overlap Craft seating.

			VOLUME MT'	LIST PRICE	
	W x D x H				
MVL13021	16 x 26 x 19	16.5	1.2	\$494	
	406 x 660 x 483	7.48	0.03		

Rectangular Overtable

Wedge Overtable

Lightweight table designed to overlap Craft seating units on pages 29-30. Shipped easy to assemble in 1 carton.



Lightweight table designed to overlap Craft seating units on pages 29-30. Top tapers from 16" at the wide end to 5.25" at the narrow end. Shipped easy to assemble in 1 carton.

ML35SCDK 35 x 35 x 19.5 78 2.2 \$456 889 x 889 x 495 35.38 0.06

53

2.1

\$325

Square Cube Docking Table

Provides nesting space for four MVL13007 (round) or MVL13012 (square) Craft units. Assembly required.



24 x 18.2 x 19.5 610 x 462 x 495 24.04 0.05

ML2418CDK

Single Docking Table

Provides nesting space for one MVL13007, MVL13012 or MVL13011 Craft units. Shipped assembled.

modules. Modules to be ordered separately.

Docking tables:

C CRAFT[™]

CRAFT TABLES

SEATING

Single Docking Table with cut-out

POWER / DATA

MVCOVSM2B	2.25 x 3.75 x 3.12	2.35	0.5	\$313	
	57 x 95 x 791.07	0.01			
MVCOVSM2S	2.25 x 3.75 x 3.12	2.35	0.5	\$313	
	57 x 95 x 791.07	0.01			
With USB Block					
With USB Block MVCOVS1UB	2.25 x 3.75 x 3.12	2.35	0.5	\$494	
	2.25 x 3.75 x 3.12 57 x 95 x 791.07	2.35 <i>0.01</i>	0.5	\$494	
			0.5	\$494 \$494	

WEIGHT KG

55

24.95

accept mini power model MVCOVSM2(S/B) OR MVCOVS1U(S/B) ordered separately. Shipped assembled.

Provides nesting space for one MVL13007, MVL13012 or MVL13011 Craft units. Inset back to hide cables and cut-out designed to

VOLUME MT'

2.1

0.05

LIST PRICE

\$338

WxDxH

24 x 20.5 x 19.5

610 x 521 x 495

MODEL #

ML2420CDKP

Mini Power Block Mini Power/USB Block

Designed to retrofit into an existing grommet cut-out to bring power to the desktop. Fits in $3.27^{\circ} \times 1.9^{\circ}$ cut-out (FOG, POG) and mounts to 0.5° to 2° thick surface. ETL listed. Available in Black (**B**) or Silver (**S**) as indicated by last character of model number. 9' power cord with 90° flat plug with 45° rotation.

MVCOVSM2B/S includes two 12A, 120 VAC spill resistant power receptacles.

MVCOVS1UB/S includes one 12A, 120 VAC spill resistant power receptacle and two 2.1A (11W) USB charging ports.



model MVL2720

DANIO



model MVL2721

STANDARD FEATURES

- Canadian made task chairs.
- · Hinged auto-adjust back with scuff resistant outer shroud.
- Thick foam and decorative stitch details.
- Standard with height adjustable T-arms with durable self-skinned urethane (SSU) armcaps (except armless models).
- Height adjustable chair is equipped with an adjustable Chrome footrest.
- Dual wheel carpet casters (C65) are standard.
- Can be upholstered in all Global grade 1 seating textiles with the exception of Luxhide (see page 138).
- · Compliant with the emissions guidelines set by the GREENGUARD Environmental Institute.
- Limited Warranty (5-year exceptions apply see page 142).

CHAIR ADJUSTMENTS

- · Height adjustable back.
- Pneumatic seat height adjustment.
- Seat depth adjustment.

OPTIONAL FEATURES

• For hard surface flooring casters, please specify (C65R). Add \$21/set.

DANIO[™] D

· Bantam is a durable, bleach cleanable (9:1) vinyl, but due to the stiff nature of the textile, this vinyl is prone to bunching and will not upholster as smoothly as other coverings in this series.

		 Weight 	t capacity	for this series is	s 300 lbs.				
DESCRIPTION	MODEL# / FEATURES								
		List price							
	MVL2720 Fabric	276							
		OVERA W	ALL DIME D	NSIONS H	SEA W	T DIMENS D	IONS H	BACK D W	IMENSIONS H
Armless Task Unit weight: 21 LB <i>9.5 KG</i>		in 18.5 <i>mm 470</i>	22.5 <i>572</i>	34 <i>864</i>	18.5 <i>470</i>	16.5-18 <i>419-457</i>	16-21 <i>406-533</i>	17 <i>432</i>	16-17.5 <i>406-445</i>
Carton weight: 24 LB 10.89 KG Carton volume: 4.9 FT ³ 0.13 MT ³	Ergonomic features: C, D, E, M, N	RTA 2	courier	1 per carton	CANADA	CHERNCHARD			
		List price							
	MVL2721 Fabric	377							
		OVERA W	ALL DIME D	NSIONS H	SEA W	T DIMENS D	IONS H	BACK D W	IMENSIONS H
Task w/Arms Unit weight: 33 LB <i>15 KG</i>		in 24 <i>mm 610</i>	22.5 <i>572</i>	34 864	18.5 <i>470</i>	16.5-18 <i>419-457</i>	16-21 <i>406-533</i>	17 <i>432</i>	16-17.5 <i>406-445</i>
Carton weight: 36 LB <i>16.33 KG</i> Carton volume: 5.75 FT ³ <i>0.16 MT</i> ³	Ergonomic features: C, D, E, H, M, N	RTA 2	courier	1 per carton	CANADA	CHENCUMED			
		List price							
	MVL2723 Fabric	483							
		OVERA W	ALL DIME D	NSIONS H	SEA W	T DIMENS D	IONS H	BACK D W	IMENSIONS H
Armless Height Adjustable Task Unit weight 33 LB <i>15 KG</i>		in 24 <i>mm 610</i>	22.5 <i>572</i>	43 1 <i>092</i>	18.5 <i>470</i>	16.5-18 <i>419-457</i>	23-33 <i>584-838</i>	16.5 <i>419</i>	16-17.5 <i>406-445</i>
Carton weight: 37 LB <i>16.78 KG</i> Carton volume: 6.75 FT ³ <i>0.19 MT</i> ³	Ergonomic features: C, D, E, M, N	RTA 2	courier	1 per carton	CANADA	CREENCOMED			
		List price							
	MVL2784	119							
		OVERA W	ALL DIME D	NSIONS H	SEA W	T DIMENS D	IONS H	BACK D W	IMENSIONS H
Height Adjustable T-Arms - 1 pair Unit weight: 8 LB <i>3.6 KG</i>		in 3 <i>mm 76</i>	10 <i>254</i>	12 <i>305</i>	-	-	-	-	-
Carton weight: 10 LB <i>4.54 KG</i> Carton volume: 1.3 FT ³ <i>0.03 MT³</i>		RTA 00	courier	1 pair per ca	rton (pricing i	s for the pair,	specifications ar	e for one arm)	



DASH



model OTG11760B

model OTG1220B

STANDARD FEATURES

- Multi-purpose guest/occasional chair.
- Durable welded four-legged steel frame.
- Black mesh back with Black mesh fabric (MS20) seat.
- Nylon armcaps.
- Generous proportions.
- Compliant with the emissions guidelines set by the GREENGUARD Environmental Institute.
- Shipped knocked down (KD) easy to assemble.
- Limited Warranty (2-year exceptions apply see page 142).
- Weight capacity for this series is 300 lbs.

DESCRIPTION	MODEL# / FEATURES	ł								
		List price								
	OTG11760B	328								
		OVERALL DIMENSIONS W D H			SEAT W	DIMENS	IONS H	BACK DIMENSIONS W H		
Unit weight: 26 LB <i>11.79 KG</i>		in 23.5 <i>mm 597</i>	23.5 <i>597</i>	34 <i>864</i>	19.5 <i>495</i>	17.5 <i>445</i>	17.5 <i>445</i>	19 <i>483</i>	16.5 <i>419</i>	
Carton weight: 26 LB <i>11.79 KG</i> Carton volume: 3.9 FT ³ <i>0.11 MT</i> ³	Ergonomic features: M, N	RTA 8	courier	1 per carton		CREDICUARD				
DORI 2		STANDAR	D FEATU	RES						
		 Multi-p 	urpose sta	acking chairs.						
		 Strong 	welded st	eel frame in Chr	ome finish.					
		 Durable and easy to clean polypropylene back and seat. Available in Black only. 								
		Armchair han block hill block hill; Armchair han block bing gass reinforced and block han block hill;								

- polypropylene arms.
- Stackable up to 5 high on floor.
- · Shipped fully assembled.
- Compliant with the emissions guidelines set by the GREENGUARD Environmental Institute.
- Limited Warranty (2-year exceptions apply see page 142).
- Weight capacity for this series is 300 lbs.

DESCRIPTION	MODEL# / FEATURE	S							
		List price							
	OTG1220B	241							
		OVERALL DIMENSIONS SEAT DIMENSIONS W D H W D H			BACK DII W	BACK DIMENSIONS W H			
U Stacking Armchair Unit weight: 15 LB <i>6.8 KG</i>	Stacks 5 high.	ім 22.5 <i>мм 572</i>	21 <i>533</i>	30.5 <i>775</i>	16.5 <i>419</i>	16 <i>406</i>	16 <i>406</i>	18 <i>457</i>	15.5 <i>394</i>
Carton weight: 17 LB 7.71 KG Carton volume: 14.5 FT ³ 0.41 MT ³		RTA 00		4 per carton (p	ricing and speci	fications are	for one chair)	GIELINGUNAD	
		List price							
	OTG1221B	223							
		OVERA W	LL DIMEN D	ISIONS H	SEAT W	DIMENSI D	ONS H	BACK DII W	MENSIONS H
Armless Stacking Chair Unit weight: 13 LB <i>5.9 KG</i>	Stacks 5 high.	іл 18 <i>мм 457</i>	21 <i>533</i>	30.5 <i>775</i>	16.5 <i>419</i>	16 <i>406</i>	16 <i>406</i>	18 <i>457</i>	15.5 <i>394</i>
Carton weight: 15 LB <i>6.8 KG</i> Carton volume: 12.25 FT ³ <i>0.34 MT</i> ³		RTA 00	courier	4 per cartor	n (pricing and sp	ecifications a	are for one chair)	CRETENOURAD	

EOR



model OTG3930B

model OTG3920B

STANDARD FEATURES

- Multi-purpose guest chair.
- Durable steel four-legged frame.
- Contoured back and seat cushions with waterfall seat edge.
- Welcoming soft self-skinned polyurethane armcaps.
- Seat shroud provides a clean overall finish.
- Seating surfaces are upholstered in Black Luxhide bonded leather.
- · Mesh back is available in Black only.
- Compliant with the emissions guidelines set by the GREENGUARD Environmental Institute.
- Limited Warranty (2-year exceptions apply see page 142).
- Weight capacity for this series is 300 lbs.

DESCRIPTION	MODEL# / FEATURES								
		List price							
	OTG3920B	358							
		OVERA W	LL DIMEI D	NSIONS H	SEAT W	DIMENSI D	IONS H	BACK DII W	MENSIONS H
Upholstered Guest Chair Unit weight: 31 LB 14.06 KG		in 24 <i>mm 610</i>	24.5 <i>622</i>	34 864	19 <i>483</i>	19 <i>483</i>	19 <i>483</i>	18.5 <i>470</i>	16 <i>406</i>
Carton weight: 31 LB <i>14.06 KG</i> Carton volume: 4.8 FT3 <i>0.13 MT</i> 3	Ergonomic features: M, N	RTA 8	courier	1 per carton		CHERCURED			
		List price							
Rh	OTG3930B	358							
		OVERA W	LL DIMEI D	NSIONS H	SEAT W	DIMENSI D	IONS H	BACK DII W	MENSIONS H
Mesh Back Guest Chair Unit weight: 28 LB 12.7 KG		in 24.75 <i>mm 629</i>	24 610	34.25 <i>870</i>	19 <i>483</i>	19 <i>483</i>	19 <i>483</i>	18 <i>457</i>	17 <i>432</i>
Carton weight: 28 LB <i>12.7 KG</i> Carton volume: 5.25 FT ³ <i>0.14 MT</i> ³	Ergonomic features: M, N	RTA 8	courier	1 per carton		CREINCUARD			



FINCH		monoch Molded All mod Stacket chair(s) Ganging Finch m Use twy and rea Can be textiles 138). Complia the GRE Limited page 14	be steel fr momatic B I plastic se lels stack i d chairs m below. g clamp m bodels. Us o clamps o r legs. upholster or in Luxł ant with th EENGUARI Warranty 42).	ame available ir	ck shell. or. mpressions in can be used armless mod lied on front grade 1 seati ther (see pag idelines set b I Institute. ons apply - s	• A • on lel. ng e y	marking glid L TERNATE TI Graded-in te	face flooring, ple es (NM). No up EXTILE OPTIO extiles are availa	
DESCRIPTION	MODEL# / FEATURES								
		List price							
\bigcirc	MVL11703	286							
AT .		OVERA W	LL DIME D	NSIONS H	SEAT W	DIMENSI D	ONS H	BACK DII W	MENSIONS H
Stacking Armchair Unit weight: 16 LB <i>7.3 KG</i>	Upholstered seat and back. Stacks 8 high on floor.	in 21.25 <i>mm 540</i>	23 584	32 <i>813</i>	18 <i>457</i>	18 <i>457</i>	18 <i>457</i>	18 <i>457</i>	14 <i>356</i>
Carton weight: 19 LB <i>8.62 KG</i> Carton volume: 17.75 FT ³ <i>0.5 MT</i> ³		RTA 00		3 per carton (pri	cing and specifi	cations are f	for one chair)		
		List price							
	MVL11704	263							
AT		OVERA W	LL DIME D	NSIONS H	SEAT W	DIMENSI D	ONS H	BACK DII W	MENSIONS H
U Armless Stacking Chair Unit weight: 15 LB <i>6.8 KG</i>	Upholstered seat and back. Stacks 8 high on floor.	in 21 <i>mm 533</i>	23 584	30.5 <i>775</i>	18 <i>457</i>	15 <i>381</i>	18.5 <i>470</i>	17 <i>432</i>	14.5 <i>368</i>
Carton weight: 18 LB <i>8.16 KG</i> Carton volume: 17.75 FT ³ <i>0.5 MT</i> ³		RTA 00		3 per carton (pri	cing and specifi	cations are t	for one chair)		
		List price							
	MVL11705	65							
		OVERA W	LL DIME	NSIONS H	SEAT W	DIMENSI D	IONS H	BACK DII W	MENSIONS H
~~~~~~~~~~~~~~~~~~~~~~~~~~~~~~~~~~~~~~					44	U		**	
Ganging Clamp		in 3.41 <i>mm 87</i>	3.16 <i>80</i>	0.75 <i>19</i>	-	-	-	-	-
Unit weight: 0.25 LB   <i>0.1 KG</i> Carton weight: 0.3 LB   <i>0.14 KG</i> Carton volume: 0.08 FT ³   <i>0.002 MT</i> ³		RTA 00		10 per carton (pr	icing and speci	fications are	for one clamp)		



### FORMAT







model MVL3191

model MVL3192

### STANDARD FEATURES

- Synchro-tilter chairs with mesh back and upholstered seat. Canadian made.
- Standard with height and width adjustable arms with soft self-skinned urethane (SSU) armcaps that slide forward and backward.
- Dual wheel carpet casters (C1) are standard.
- Air flow mesh back is available in Black only.
- Seating surface can be upholstered in Luxhide bonded leather, in various colours or in all Global grade 1 seating textiles (see page 138).
- MVL3192 features an adjustable headrest which tilts and moves up and down to fit comfortably into the curve of the neck.
- Compliant with the emissions guidelines set by the GREENGUARD Environmental Institute.
- Limited Warranty (5-year exceptions apply see page 142).
- · Weight capacity for this series is 300 lbs.

### • Synchro tilt with upright position tilt lock.

- Tilt to a size a diverse at
- Tilt tension adjustment.
- Ratchet back height and headrest adjustment.
- Pneumatic seat height adjustment.

### **OPTIONAL FEATURES**

• For hard surface flooring casters, please specify (C9R). Add \$21/set.

### ALTERNATE TEXTILE OPTIONS

 Graded-in textiles are available (seat only). No minimum quantities. Contact Customer Service for pricing.

DESCRIPTION	MODEL# / FEATURES								
		List price							
	MVL3191 Luxhide bonded leather or fabric	724							
		OVERA W	LL DIME D	NSIONS H	SEAT W	DIMENS D	SIONS H	BACK DI W	MENSIONS H
یں High Back Synchro-Tilter, Mesh Back and Uph Seat Unit weight: 43 LB   <i>19.5 KG</i>		ім 24.5 <i>мм 622</i>	23 584	43 1 <i>092</i>	19.5 <i>495</i>	17.5 <i>445</i>	16-21 <i>406-533</i>	17.5 <i>445</i>	23-25.5 <i>584-648</i>
Carton weight: 54 LB   24.49 KG Carton volume: 10.5 FT ³   0.29 MT ³	Ergonomic features: A, B, C, D, H, L, M, N, Q	RTA 2	courier	1 per carton	CANADA	CHINKLAND			
		List price							
	MVL3192 Luxhide bonded leather or fabric	805							
	of fabric								
		OVERA W	LL DIME D	NSIONS H	SEAT W	DIMENS D	SIONS H	BACK DI W	MENSIONS H
High Back Synchro-Tilter w/Headrest, Mesh Back and Uph Seat									
High Back Synchro-Tilter w/Headrest, Mesh Back and Uph Seat Unit weight: 45 LB   20.5 KG Carton weight: 57 LB   25.85 KG Carton volume: 10.5 FT ³   0.29 MT ³	Ergonomic features: A, B, C, D, H, L, M, N, Q	W 24.5	<b>D</b> 23	<b>H</b> 50.5	<b>W</b> 19.5	<b>D</b> 17.5	<b>H</b> 16-21	<b>W</b> 17.5	H 30-32.5
Unit weight: 45 LB   <i>20.5 KG</i> Carton weight: 57 LB   <i>25.85 KG</i>	Ergonomic features:	W IN 24.5 <i>MM 622</i>	D 23 584 courier	Н 50.5 <i>1283</i>	₩ 19.5 <i>495</i>	D 17.5 <i>445</i>	<b>H</b> 16-21	<b>W</b> 17.5	H 30-32.5
Unit weight: 45 LB   <i>20.5 KG</i> Carton weight: 57 LB   <i>25.85 KG</i>	Ergonomic features:	W IN 24.5 <i>MM 622</i> RTA 2	D 23 584 courier	Н 50.5 <i>1283</i>	₩ 19.5 <i>495</i>	D 17.5 <i>445</i>	<b>H</b> 16-21	<b>W</b> 17.5	H 30-32.5
Unit weight: 45 LB   <i>20.5 KG</i> Carton weight: 57 LB   <i>25.85 KG</i>	Ergonomic features: A, B, C, D, H, L, M, N, Q	W IN 24.5 MM 622 RTA 2 List price	D 23 584 courier	Н 50.5 <i>1283</i>	₩ 19.5 <i>495</i>	D 17.5 <i>445</i>	<b>H</b> 16-21	<b>W</b> 17.5	H 30-32.5
Unit weight: 45 LB   <i>20.5 KG</i> Carton weight: 57 LB   <i>25.85 KG</i>	Ergonomic features: A, B, C, D, H, L, M, N, Q	W IN 24.5 MM 622 BTA 2 List price 82	D 23 584 courier	Н 50.5 <i>1283</i> 1 per carton	W 19.5 <i>495</i>	D 17.5 <i>445</i>	H 16-21 406-533	<b>W</b> 17.5 445	H 30-32.5
Unit weight: 45 LB   <i>20.5 KG</i> Carton weight: 57 LB   <i>25.85 KG</i>	Ergonomic features: A, B, C, D, H, L, M, N, Q	W IN 24.5 MM 622 RTA 2 List price 82 OVERA	D 23 584 courier	H 50.5 1283 1 per carton NSIONS	W 19.5 495 CANADA SEAT	D 17.5 445 ©	H 16-21 406-533	W 17.5 445 BACK DI	H 30-32.5 762-826 MENSIONS



### F FORMAT^{+™}

### FORMAT+



model MVL3198U

### STANDARD FEATURES

- Weight sensing synchro-tilter chair with upholstered seat and mesh back or with mesh seat and mesh back.
- Standard with height and width adjustable T-arms with sliding, rotating and lockable armcaps.
- Width adjustable arm extensions are standard. Allows the arms to move away from the seat by 2" on each side for additional space.
- Air flow mesh seat, back and headrest are available in Black only.
- Black frame with a Black 5-prong, injection molded fiberglass reinforced nylon base with dual wheel carpet casters (C82).
- MVL3198 and MVL3198U feature an adjustable mesh headrest that tilts and moves up and down to fit comfortably into the curve of the neck.
- Seats on models MVL3197U and MVL3198U can be upholstered in Luxhide bonded leather, in various colours or in all Global grade 1 seating textiles (see page 138).
- Compliant with the emissions guidelines set by the GREENGUARD Environmental Institute.
- Limited Warranty (5-year exceptions apply see page 142).

### CHAIR ADJUSTMENTS

• Synchro tilt with multi position tilt lock.

SEATING

- Automatic tilt tension adjustment.
- Side activated sliding seat depth adjustment.
- Ratchet back height and headrest adjustment.
- Pneumatic seat height adjustment.

### **OPTIONAL FEATURES**

• For hard surface flooring casters, please specify (C82R). Add \$21/set.

		page 14		for this series is	200 lbc				
		• vveigin	capacity	101 1113 301103 13	000 ID2.				
SCRIPTION	MODEL# / FEATURES								
		List price							
	MVL3197U	786							
TT									
<b>\$</b>		OVERA		NSIONS	SFAT	DIMENS		BACK D	IMENSIONS
-		W	D	Н	W	D	H	W	Н
		IN 25.5	25.5	41.62	20	18	16-20	18.5	22.5-24.75
h Back Weight Sensing Synchro-Tilter, Uph Seat and Mesh Ba weight: 43.5 LB   19.8 KG	ck	мм 648	648	1057	508	457	406-508	470	572-629
con weight: 55.5 LB   <i>25.17 KG</i> con volume: 10.5 FT ³   <i>0.29 MT</i> ³	Ergonomic features: A, B, C, D, E, H, L, M, N, Q, R, U	RTA 2	courier	1 per carton	CANADA	CHEENCLINED			
		List price							
	MVL3197	821							
		OVERA		NCIONE	OF AT	DIMENS	NONE	DACKD	IMENSIONS
T		W	D	H	W	DINIENS	H	W	H
وراي		IN 24.5	24	41.5	20	18	16.5-20.5	18.5	24-26.5
h Back Weight Sensing Synchro-Tilter, Mesh Seat and Back weight: 47 LB   21.4 KG		мм 622	610	1054	508	457	419-521	470	610-673
on weight: 52 LB   <i>23.59 KG</i> on volume: 10.5 FT ³   <i>0.29 MT</i> ³	Ergonomic features: A, B, C, D, E, H, L, M, Q, R, U	RTA 2	courier	1 per carton	CANADA	CHENCUARD			
		List price							
	MVL3198U	864							
¥			LL DIME			DIMENS			IMENSIONS
		OVERA W	LL DIME D	NSIONS H	SEAT W	DIMENS D	SIONS H	BACK D W	IMENSIONS H
		₩ N 25.5	<b>D</b> 25.5	<b>H</b> 49.75	<b>W</b> 20	<b>D</b> 18	<b>H</b> 16-20	<b>W</b> 18.5	H 22.5-24.75
h Back Weight Sensing Synchro-Tilter w/Headrest, h Seat and Mesh Back t weight: 45 LB   20.5 KG to weight: 57 LB   25.85 KG	Ergonomic features:.	W	D	H	W	D	H	W	H

DESCRIPTION	MODEL# / FEATURES								
		List price							
	MVL3198	899 OVERA W	ALL DIMEI D	NSIONS H	SEAT W	DIMENS	SIONS H	BACK D W	IMENSIONS H
High Back Weight Sensing Synchro-Tilter w/Headrest,		IN 24.5	24	48.5 <i>1232</i>	20 <i>508</i>	18 <i>457</i>	16.5-20.5 <i>419-521</i>	18.5 <i>470</i>	29.5-33.5 <i>749-851</i>



### FULL-TIME



model MVL2900

### STANDARD FEATURES

- Canadian made, ergonomic seating.Extra thick seat foam and contoured back.
- Standard with height and width adjustable arms with self-skinned urethane (SSU) armcaps.
- Dual wheel carpet casters (C65) are standard.
- Can be upholstered in all Global grade 1 seating textiles with the exception of Luxhide (see page 138).
- Compliant with the emissions guidelines set by the GREENGUARD Environmental Institute.
- Limited Warranty (5-year exceptions apply see page 142).
- Weight capacity for this series is 300 lbs.

### CHAIR ADJUSTMENTS

• Multi-tilter with infinite position tilt lock.

SEATING

- Infinite position back and seat angle adjustments, including forward tilt.
- Back height adjustment.
- Pneumatic seat height adjustment.

### **OPTIONAL FEATURES**

- For hard surface flooring casters, please specify (**C65R**). Add \$21/set.
- For optional sliding seat depth adjustment, please specify (**MD**). Add \$32.

#### ALTERNATE TEXTILE OPTIONS

- Graded-in textiles are available. No minimum quantities. Contact Customer Service for pricing.
- Bantam is a durable, bleach cleanable (9:1) vinyl, but due to the stiff nature of the textile, this vinyl is prone to bunching and will not upholster as smoothly as other coverings in this series.

DESCRIPTION	MODEL# / FEATURES								
		List price							
	MVL2900 Fabric	696							
						DIMENS			IMENSIONS
		W	D	H	W	D	Н	W	H
от II от 		IN 24.5	25	41	19.5	19	17.5-21.5	20	20-22
Medium Back Multi-Tilter Unit weight: 50 LB   22.7 KG		мм 622	635	1041	495	483	445-546	508	508-559
Carton weight: 56 LB   <i>25.4 KG</i> Carton volume: 10.5 FT ³   <i>0.29 MT</i> ³	Ergonomic features: A, B, C, D, F, G, H, M, N, Q	RTA 2	courier	1 per carton	CANADA	CHENCUM			

### GENNEX



model OTG11340

model OTG11341

### STANDARD FEATURES

- Multi-purpose guest/nesting chairs feature a flip up seat allowing chairs to stack horizontally.
- Durable Black steel frame.
- Black mesh back.
- Models with arms or without arms are available. Armchair features Black polyurethane armcaps.
- Dual wheel carpet casters are standard.
- Seat can be upholstered in all Global grade 1 seating textiles or in Luxhide bonded leather (see page 138).
- Compliant with the emissions guidelines set by the GREENGUARD Environmental Institute.
- Limited Warranty (5-year exceptions apply see page 142).
- Weight capacity for this series is 300 lbs.

#### **OPTIONAL FEATURES**

 Hard surface flooring casters (C9RSET4) can be purchased separately. Add \$76/set.

**GENNEX[™] G** 

#### ALTERNATE TEXTILE OPTIONS

 Graded-in textiles are available (seat only). No minimum quantities. Contact Customer Service for pricing.

		List price							
	OTG11340	555							
		OVER/ W	LL DIMEN D	NSIONS H	SEAT W	DIMENSI D	IONS H	BACK DII W	MENSIONS H
esting Guest Armchair w/Casters, Mesh Back and Uph Seat it weight: 24 LB   <i>10.9 KG</i>		in 25.5 <i>mm 648</i>	22 559	33 <i>838</i>	17.5 <i>445</i>	16.5 <i>419</i>	20.5 <i>521</i>	17 <i>432</i>	15 <i>381</i>
rton weight: 29 LB   <i>13.15 KG</i> rton volume: 15.75 FT ³   <i>0.44 MT</i> ³	Ergonomic features: M, N	RTA 00	courier	2 per carton	(pricing and sp	ecifications a	re for one chair)		
		List price							
	OTG11341	531							
		OVER/ W	LL DIMEN D	NSIONS H	SEAT W	DIMENSI D	IONS H	BACK DII W	MENSIONS H
		IN 22	22	33	17.5	16.5	20.5	17	15
rmless Nesting Guest Chair w/Casters, Mesh Back and Uph Seat Init weight: 21 LB   9.5 KG		мм 559	559	838	445	419	521	432	381
arton weight: 25.5 LB   <i>11.57 KG</i> arton volume: 13.25 FT ³   <i>0.37 MT</i> ³	Ergonomic features: M, N	RTA 00	courier	2 per carton	(pricing and sp	ecifications a	re for one chair)	CHERNOLMAD	



### IBEX





model MVL2801

model MVL2814





model MVL2807

model MVI 2809

### STANDARD FEATURES

- · Ergonomic mesh seating designed to promote good posture and provide maximum comfort. Designed by Zooey Chu, Canadian made.
- Available with four different mechanism options: synchro-tilter, multi-tilter, tilter and task. Height adjustable chairs available with task mechanism only.
- Standard with height adjustable T-arms with • self-skinned urethane (SSU) armcaps (except armles and guest chairs).
- Dual wheel carpet casters (C1) are standard (except four-legged guest chairs).
- Guest chairs have polymer armcaps (except ٠ armless models), a welded steel wall saver frame and are shipped fully assembled.
- Mesh back and mesh seat models can only be upholstered in Black mesh (MS69).
- Mesh back and upholstered seat models: Mesh back is available in Black (MS69) only and seating surface can be upholstered in Luxhide bonded leather (various colours) or in all Global grade 1 seating textiles (see page 138).
- Compliant with the emissions guidelines set by • the GREENGUARD Environmental Institute.
- Limited Warranty (5-year exceptions apply see page 142).
- · Weight capacity for this series is 300 lbs.

#### **OPTIONAL FEATURES**

- · For hard surface flooring casters, please specify (C9R). Add \$21/set.
- For optional sliding seat depth adjustment on multi-tilter chairs, please specify (MD). Add \$32.

#### ALTERNATE TEXTILE OPTIONS

· Graded-in textiles are available. No minimum ntities Contact Customer Service for i

### CHAIR ADJUSTMENTS

- · Synchro-tilter chairs
- Synchro tilt with multi-position tilt lock. - Tilt tension adjustment.

SEATING

- Adjustable lumbar support.
- Pneumatic seat height adjustment.

#### Multi-tilter chairs •

- Infinite position tilt lock. - Tilt tension adjustment.
- Infinite back and seat angle adjustment.
- Adjustable lumbar support. - Pneumatic seat height adjustment.

### • Tilter chairs

- Center tilt with upright position tilt lock.
- Tilt tension adjustment.
- Seat depth adjustment.
- Adjustable lumbar support.
- Pneumatic seat height adjustment.
- Task chairs
- Seat depth adjustment.
- Adjustable lumbar support.
- Pneumatic seat height adjustment.

### • Height adjustable chairs

- Task mechanism.
- Adjustable lumbar support.
- Pneumatic seat height adjustment. - Height adjustable Chrome footrest.

ESCRIPTION	MODEL# / FEATURES								
		List price							
	<b>MVL2801</b> Luxhide bonded leather or fabric	726							
		OVER/ W	LL DIME D	NSIONS H	SEAT W	DIMENS D	SIONS H	BACK DI	MENSIONS H
دی nchro-Tilter, Mesh Back and Uph Seat it weight: 42 LB   <i>19.1 KG</i>		in 26 <i>mm 660</i>	26.5 <i>673</i>	39.5 <i>1003</i>	20 <i>508</i>	18.5 <i>470</i>	16.5-21.5 <i>419-546</i>	19.5 <i>495</i>	20.5 <i>521</i>
ton weight: 51 LB   <i>23.13 KG</i> ton volume: 10.5 FT ³   <i>0.29 MT³</i>	Ergonomic features: A, B, C, D, H, L, M, N	RTA 2	courier	1 per carton	CANADA	CHEDROWARD			
		List price							
	MVL2803 Luxhide bonded leather or fabric	791							
		OVERA W	LL DIME D	NSIONS H	SEAT W	DIMENS D	SIONS H	BACK DI W	MENSIONS H
09		IN 26	27	39.5	20	18.5	17.5-22.5	19.5	20
<b>ılti-Tilter, Mesh Back and Uph Seat</b> it weight: 47 LB   <i>21.4 KG</i>		мм 660	686	1003	508	470	445-572	495	508
nton weight: 56 LB   <i>25.4 KG</i> Inton volume: 10.5 FT ³   <i>0.29 MT</i> ³	Ergonomic features: A, B, C, D, F, G, H, M, N, S	RTA 2	courier	1 per carton	CANADA	CREINCUARD			

DESCRIPTION	MODEL# / FEATURES								
		List price							
	MVL2804 Luxhide bonded leather or fabric	695							
		OVERA W	LL DIME D	NSIONS H	SEAT W	DIMENS	SIONS H	BACK DI	MENSIONS H
		IN 26	26.5	38.5	20	18.5	16.5-21.5	19.5	20.5
Tilter, Mesh Back and Uph Seat Unit weight: 40 LB   <i>18.2 KG</i> Carton weight: 49 LB   <i>22.23 KG</i>	Ergonomic features:	мм 660 <b>RTA 2</b>	673 courier	<i>978</i> 1 per carton	508	470	419-546	495	521
Carton volume: 10.5 FT ³   <i>0.29 MT</i> ³	A, B, C, D, E, H, M, N, S			i por curtori	8 A 0 C I S	CASSINCULARD			
	MVL2806 Luxhide bonded leather or fabric	List price 631							
		OVERA W	LL DIME D	NSIONS H	SEAT W	DIMENS	SIONS H	BACK DI	MENSIONS H
Task, Mesh Back and Uph Seat Unit weight: 32 LB   <i>14.5 KG</i>		in 26 <i>mm 660</i>	26.5 <i>673</i>	37 940	20 <i>508</i>	18.5 <i>470</i>	16-21 <i>406-533</i>	19.5 <i>495</i>	20.5 <i>521</i>
Carton weight: 32 LB   <i>18.6 KG</i> Carton volume: 10.5 FT ³   <i>0.29 MT</i> ³	Ergonomic features: C, D, E, H, M, N	RTA 2	courier	1 per carton	CANADA	CHENCUME			
		List price							
	MVL2807 Luxhide bonded leather or fabric	724							
		OVERA W	LL DIME D	NSIONS H	SEAT W	DIMENS D	SIONS H	BACK DI	MENSIONS H
Armless Height Adjustable, Mesh Back and Uph Seat Unit weight: 31 LB   14.1 KG		in 20 <i>mm 508</i>	26.5 <i>673</i>	48 1219	20 <i>508</i>	18.5 <i>470</i>	23-33 <i>584-838</i>	19.5 <i>495</i>	20.5 <i>521</i>
Carton weight: 40 LB   <i>18.14 KG</i> Carton volume: 10.5 FT3   <i>0.29 MT</i> ³	Ergonomic features: C, D, M, N	RTA 2	courier	1 per carton	CANADA	CREENCLANED			
		List price							
	MVL2808 Luxhide bonded leather or fabric	846							
		OVERA W	LL DIME D	NSIONS H	SEAT W	DIMENS	SIONS H	BACK DI	NENSIONS H
Height Adjustable w/Arms, Mesh Back and Uph Seat Unit weight: 37 LB   16.8 KG		in 26 <i>mm 660</i>	26.5 <i>673</i>	48 1219	20 <i>508</i>	18.5 <i>470</i>	23-33 <i>584-838</i>	19.5 <i>495</i>	20.5 <i>521</i>
Carton weight: 46 LB   20.87 KG Carton volume: 10.5 FT ³   0.29 MT ³	Ergonomic features: C, D, H, M, N	RTA 2	courier	1 per carton	CANADA	CHENCOLLED			
		List price							
	MVL2809 Luxhide bonded leather or fabric	535							
		OVERA W	LL DIME D	NSIONS H	SEAT W	DIMENS D	SIONS H	BACK DI	MENSIONS H
Guest Chair, Mesh Back and Uph Seat	Stacks 5 high.	in 25.25 <i>mm 641</i>	24 610	34.5 <i>876</i>	19.5 <i>495</i>	18 <i>457</i>	17.5 <i>445</i>	19 <i>483</i>	17 <i>432</i>
Unit weight: 20 LB   <i>9.1 KG</i> Carton weight: 28 LB   <i>12.7 KG</i> Carton volume: 15.5 FT ³   <i>0.43 MT</i> ³	Ergonomic features: M, N	RTA 00		1 per carton	CANADA	CREENCLIMED			



hi nongit. 15 16 77.67 and non-balance is 15 47 16 46 MCP. ALL NO CORRELLO MINING IN CONTROL 10 40 MCP. AND AND AND AND AND AND AND AND AND AND	DESCRIPTION	MODEL# / FEATURES									
Lubrids barried widther in failure         VIEALL DIMENSIONS       SEAT DIMENSIONS			List price								
$v_{1}^{2}$ $v_{2}^{2}$ $v_{2}^{2}$ $v_{3}^{2}$ $v_{2}^{2}$ $v_{3}^{2}$		Luxhide bonded leather	647								
Mark Bit Dial         Mark Bit											
Bit consist is later.         Exponents is later. <td>שט Guest Chair w/Casters, Mesh Back and Uph Seat</td> <td></td> <td></td> <td></td> <td></td> <td></td> <td></td> <td></td> <td></td> <td></td>	שט Guest Chair w/Casters, Mesh Back and Uph Seat										
W12/2008/2001 cracing         P25           W12/2008/2001 cracing	arton weight: 28 LB   <i>12.7 KG</i> arton volume: 15.5 FT3   <i>0.43 MT</i> 3		RTA 00		1 per carton	CANADA	CHENCUME				
Lukhdied leichter in fahric           VERALL LUMENSIONS         SEAT DIMENSIONS         POR DATA INTERNATIONS           NE AR Solo, Mach Back and Uph Seat.         No. OVERALL LUMENSIONS         SEAT DIMENSIONS         POR DATA INTERNATIONS           No. CE SOLO IT 16.00 Mithought and 18 Jan 20 AD Anton output colspan=100 MPC         MACK DIMENSIONS Market Solo IT 16.00 Mithought and 18 Jan 20 AD Anton output colspan="6">MACK DIMENSIONS MARKET SOLO IT 16.00 MIT 2000 SOLO IT 10.00 MIT 2000 SOLO IT 10.00 MIT 2000 MPC         SEAT DIMENSIONS MIT 2000 MPC         MARK DIMENSIONS MIT 2000 MPC           MIT 2000 SOLO IT 10.00 MIT 2000 MPC         MIT 2000 SOLO IT 10.00 MIT 2000 MPC         MIT 2000 SOLO IT 10.00 MIT 2000 MPC         MIT 2000 SOLO IT 10.00 MIT 2000 MPC         MIT 2000 SOLO IT 10.00 MIT 2000 MPC         MIT 2000 SOLO IT 10.00 MIT 2000 MPC         MIT 2000 SOLO IT 10.00 MIT 2000 MPC         MIT 2000 SOLO IT 10.00 MIT 2000 MPC         MIT 2000 SOLO IT 10.00 MIT 2000 MPC         MIT 2000 SOLO IT 10.00 MIT 2000 MPC         MIT 2000 SOLO IT 10.00 MIT 2000 MPC         MIT 2000 SOLO IT 10.00 MIT 2000 MPC         MIT 2000 SOLO IT 10.00 MIT 2000 MPC         MIT 2000 SOLO IT 10.00 MIT 2000 MPC         MIT 2000 SOLO IT 10.00 MIT 2000 MPC         MIT 2000 SOLO IT 10.00 MIT 2000 MPC         MIT 2000 MPC <th co<="" td=""><td></td><td></td><td>List price</td><td></td><td></td><td></td><td></td><td></td><td></td><td></td></th>	<td></td> <td></td> <td>List price</td> <td></td> <td></td> <td></td> <td></td> <td></td> <td></td> <td></td>			List price							
W         D         H         W         D         H         W         D         H         W         P           ure BDr Stock, Mesh Back and Uph Seat, Int weight: SD 18 [17.6 KG attor wildm: 20 PT   0.25 MP         Image: BDF		Luxhide bonded leather	795								
W         D         H         W         D         H         W         D         H         W         P           ure BDr Stock, Mesh Back and Uph Seat, Int weight: SD 18 [17.6 KG attor wildm: 20 PT   0.25 MP         Image: BDF			OVER/	ALL DIME	NSIONS	SEAT		SIONS	BACK DI	MENSIONS	
Num 635       654       1143       495       445       724       470       419         Ward 655       654       1143       495       445       724       470       419         Ward 655       654       1143       495       445       724       470       419         Ward 655       654       1143       495       445       724       470       419         Ward 655       654       1143       495       445       724       470       419         Ward 655       654       1143       495       445       724       470       419         Ward 655       654       1148       584       584       584       584       584       584       584       584       584       584       584       584       584       584       584       584       584       585       584       595       595       595       595       595       595       595       595       595       595       595       595       595       595       595       595       595       595       595       595       595       595       595       595       595       595       595       595 <t< th=""><th></th><th></th><th></th><th></th><th></th><th></th><th></th><th></th><th></th><th></th></t<>											
and on vision:         Bit on one is a state with the state of data state with the state state state state with the state											
MV22898 SUU Luchide bonded leather of latin:         892           We Back and Seat article volume: 24 FP   0.67 MP         SEAT DIMENSIONS NW B35         SEAT DIMENSIONS 1 per carticle volume: 14 FP   0.67 MP         BACK DIMENSIONS WW B15 X80         BACK DIMENSIONS H15 X80           Versample:	arton weight: 36 LB   <i>16.33 KG</i> arton volume: 20 FT3   <i>0.56 MT</i> ³		RTA 00		1 per carton	CANADA	CHEINCLIMED				
Luchide bonded leather or fabric         Werkall Dimensions       SEAT DIMENSIONS       SEAT DIMENSIONS       BACK DIMENSIONS         usest far Stool, Upb Back and Seat       N       OV ERALL DIMENSIONS       SEAT DIMENSIONS       BACK DIMENSIONS         Not Upb Back and Seat       Immension of testures:       Immension of testures: <th< td=""><td></td><td></td><td>List price</td><td></td><td></td><td></td><td></td><td></td><td></td><td></td></th<>			List price								
W         D         H         W         D         H         W         D         H         W         H           Nue 81 ar Stool, Uph Back and Seat anton volume; 24 FP   667 MP?         Fgonomic features: M.N         Fgonomic features: M.N         Iper carton         0.0000         1.055         1.055         1.055         1.055         1.055         1.055         1.055         1.055         1.055         1.055         1.055         1.055         1.055         1.055         1.055         1.055         1.055         1.055         1.055         1.055         1.055         1.055         1.055         1.055         1.055         1.055         1.055         1.055         1.055         1.055         1.055         1.055         1.055         1.055         1.055         1.055         1.055         1.055         1.055         1.055         1.055         1.055         1.055         1.055         1.055         1.055         1.055         1.055         1.055         1.055         1.055         1.055         1.055         1.055         1.055         1.055         1.055         1.055         1.055         1.055         1.055         1.055         1.055         1.055         1.055         1.055         1.055         1.055         1.055		Luxhide bonded leather	892								
Itest Back and Seat       MK 635       654       1143       495       470       470       419         Introduct, 24 FP1 (67 M7)       M. N       Iter carton       Iter car											
atton volume: 24 FP   0.67 M7*         M, N         List price           W12811 Luxhide bonded leather or fabric         824         824           VV         D         H         SEAT DIMENSIONS W         BACK DIMENSIONS D         BACK DIMENSIONS H         824           VV         D         H         SEAT DIMENSIONS W         D         H         BACK DIMENSIONS W         BACK DIMENSIONS D         BACK DIMENSIONS H         BACK DIMENSIONS H         BACK DIMENSIONS H         BACK DIMENSIONS D         BACK DIMENSIONS H         BACK DIMENSIONS H </td <td>iuest Bar Stool, Uph Back and Seat Init weight: 25.5 LB   <i>11.6 KG</i></td> <td></td> <td></td> <td></td> <td></td> <td></td> <td></td> <td></td> <td></td> <td></td>	iuest Bar Stool, Uph Back and Seat Init weight: 25.5 LB   <i>11.6 KG</i>										
MVL2811 Luxhide bonded leather or fabric         824           MVL2811 Luxhide bonded leather or fabric         824           MVL2811 Nu 26 AM 660         SEAT DIMENSIONS H         SEAT DIMENSIONS H         BACK DIMENSIONS H         BACK DIMENSIONS H           N         26 AM 660         26.5         39.5         20.9         18.5         16.5-21.5         19.5         20.5           MVL2813 arton volume: 10.5 FP   0.29 M/P         Ergonomic features: A, B, C, D, H, L, M, N         Ergonomic features: Frommer         Ergonomic features: A, B, C, D, H, L, M, N         Ergonomic features: From File         Ergonomic features: From File         Ergonomic features: From File         Ergonomic features: From File         Ergonomic features: File         Ergonomic features: File         Ergonomic features: File         Ergonomic features: File         File	arton weight: 36 LB   <i>16.33 KG</i> arton volume: 24 FT³   <i>0.67 MT</i> ³		RTA 00		1 per carton	CANADA	CHERNOLAND				
Luxhide bonded leather or fabric         ynchro-Titler, Upb Back and Seat nit weight: 42 LB   19.1 KG arton volume: 10.5 FP   0.29 M/P       Regenomic features: A, B, C, D, H, L, M, N       N       26       26.5       39.5       20       18.5       16.5-21.5       19.5       20.5         vin weight: 42 LB   23.1 KG arton volume: 10.5 FP   0.29 M/P       Ergenomic features: A, B, C, D, H, L, M, N       N       20       Immediate       Normality       1 per carton       Refer       Refer       Seath       Immediate       Normality       Age       Normality			List price								
W       D       H       W       D       H       W       D       H       W       H         ynchro-Tiller, Uph Back and Seat nit weight: 42 LB   19.1 KG arton weight: 51 LB   23.13 KG arton weight: 51 LB   23.4 KG       M       D       H       W       D       19.5 32.5 52.1       20.5 52.1         Image: Label part of the state and Seat nit weight: 47 LB   21.4 KG arton weight: 45 LB   25.4 KG       Ergonomic features:       Back marts       Seat       Image: Label part of the state and Seat       19.5 30.8       20.0 47.0       18.5 47.0       17.5-22.5 49.5       19.5 20.8       20.0 50.8		Luxhide bonded leather	824								
Vinchro-Tiller, Uph Back and Seat       MM       660       673       1003       508       470       419-546       495       521         arton weight: 42 LB   23.13 KG arton volume: 10.5 FP   0.29 M79       Ergonomic features: A, B, C, D, H, L, M, N       Ergonomic features: A, B, C, D, H, L, M, N       Image: 1 per carton       Im											
arton weight: 51 LB   23 13 KG arton volume: 10.5 FP   0.29 M79       Ergonomic features: A, B, C, D, H, L, M, N       ETA2       owner i per carton       isom       isom         Image: Will be bounded leather or fabric       MVL2813 Luxhide bonded leather or fabric       892       Image: Will be bounded leather or fabric       892       Image: Will be bounded leather or fabric	ynchro-Tilter, Uph Back and Seat Init weight: 42 LB   <i>19.1 KG</i>										
MVL2813 Luxhide bonded leather or fabric       892         Multi-Titler, Uph Back and Seat nit weight: 47 LB   27.4 KG arton weight: 56 LB   25.4 KG       Multi-Titler, Uph Back and Seat not weight: 56 LB   25.4 KG       Back Dimensions W       Back Dimensions H       Back Dimensions W       Back Dimensions H	arton weight: 51 LB   <i>23.13 KG</i> arton volume: 10.5 FT ³   <i>0.29 MT</i> ³		RTA 2		1 per carton	CANADA	CHEENCLANED				
Luxhide bonded leather or fabric       OVERALL DIMENSIONS W D H       SEAT DIMENSIONS W D H       BACK DIMENSIONS H         Nulti-Titler, Uph Back and Seat nit weight: 47 LB   21.4 KG arton weight: 56 LB   25.4 KG       Ergonomic features:       The sector of the											
W         D         H         W         D         H         W         H           Multi-Tilter, Uph Back and Seat nit weight: 47 LB   27.4 KG arton weight: 56 LB   25.4 KG         Image: Search and Seat Ergonomic features:         Image: Search and Seat 1003         Sold         17.5-22.5         19.5         20		Luxhide bonded leather	892								
Initi-Tilter, Uph Back and Seat         MM         660         686         1003         508         470         445-572         495         508           nit weight: 47 LB   21.4 KG         arton weight: 56 LB   25.4 KG         Ergonomic features:         Course         C											
arton weight: 56 LB   25.4 KG Ergonomic features:	Multi-Tilter, Uph Back and Seat										
	Carton weight: 47 EB   21.4 KG Carton weight: 56 LB   25.4 KG Carton volume: 10.5 FT3   0.29 MT3		RTA 2	courier	1 per carton	CANADA	CHENCOLAND				

DESCRIPTION	MODEL# / FEATURES								
		List price							
	MVL2814 Luxhide bonded leather or fabric	791							
		OVERA W	LL DIME D	NSIONS H	SEAT W	T DIMENS D	SIONS H	BACK DI W	MENSIONS H
Tilter, Uph Back and Seat Unit weight: 40 LB   <i>18.2 KG</i>		in 26 <i>mm 660</i>	26.5 <i>673</i>	38.5 <i>978</i>	20 <i>508</i>	18.5 <i>470</i>	16.5-21.5 <i>419-546</i>	19.5 <i>495</i>	20.5 <i>521</i>
Carton weight: 49 LB   22.23 KG Carton volume: 10.5 FT ³   0.29 MT ³	Ergonomic features: A, B, C, D, E, H, M, N, S	RTA 2	courier	1 per carton	CANADA				
		List price							
	MVL2816 Luxhide bonded leather or fabric	732							
		OVERA W	LL DIME D	NSIONS H	SEAT W	DIMENS D	IONS H	BACK DII W	MENSIONS H
Task, Uph Back and Seat Unit weight: 32 LB   14.5 KG		in 26 <i>mm 660</i>	26.5 <i>673</i>	37 940	20 <i>508</i>	18.5 <i>470</i>	16-21 <i>406-533</i>	19.5 <i>495</i>	20.5 <i>521</i>
Carton weight: 41 LB   18.6 KG Carton volume: 10.5 FT ³   0.29 MT ³	Ergonomic features: C, D, E, H, M, N	RTA 2	courier	1 per carton	CANADA	CSEENCLARED			
	MV/1 2017	List price							
	MVL2817 Luxhide bonded leather or fabric	821							
		OVERA W	LL DIME D	NSIONS H	SEAT W	DIMENS D	SIONS H	BACK DI W	MENSIONS H
Armless Height Adjustable, Uph Back and Seat Unit weight: 31 LB   <i>14.1 KG</i>		in 20 <i>mm 508</i>	26.5 <i>673</i>	48 1219	20 <i>508</i>	18.5 <i>470</i>	23-33 <i>584-838</i>	19.5 <i>495</i>	20.5 <i>521</i>
Carton weight: 40 LB   <i>18.14 KG</i> Carton volume: 10.5 FT ³   <i>0.29 MT</i> ³	Ergonomic features: C, D, M, N	RTA 2	courier	1 per carton	CANADA	CETERCULED			
	MVL2818	List price 942							
	Luxhide bonded leather or fabric	<u>J42</u>							
		OVERA W	LL DIME D	NSIONS H	SEAT W	DIMENS D	IONS H	BACK DI	MENSIONS H
Height Adjustable w/Arms, Uph Back and Seat Unit weight: 37 LB   <i>16.8 KG</i>		in 26 <i>mm 660</i>	26.5 <i>673</i>	48 1219	20 <i>508</i>	18.5 <i>470</i>	23-33 <i>584-838</i>	19.5 <i>495</i>	20.5 <i>521</i>
Carton weight: 46 LB   20.87 KG Carton volume: 10.5 FT ³   0.29 MT ³	Ergonomic features: C, D, H, M, N	RTA 2	courier	1 per carton	CANADA	CHEINCAMED			
	MV/ 2040	List price							
	MVL2819 Luxhide bonded leather or fabric	628							
	Stacks 5 high.	OVERA W	LL DIME D	NSIONS H	SEAT W	DIMENS D	IONS H	BACK DI W	MENSIONS H
Guest Chair, Uph Back and Seat Unit weight: 20 LB   9.1 KG	Back exterior upholstered in Jenny, Ebony (JN02).	in 25.25 <i>mm 641</i>	24 610	34.5 <i>876</i>	19.5 <i>495</i>	18 <i>457</i>	17.5 <i>445</i>	19 <i>483</i>	17 <i>432</i>
Carton weight: 28 LB   <i>12.7 KG</i> Carton volume: 15.5 FT ³   <i>0.43 MT</i> ³	Ergonomic features: M, N	RTA 00		1 per carton	CANADA	CHENCULARD			

DESCRIPTION	MODEL# / FEATURES								
		List price							
	MVL2819C Luxhide bonded leather or fabric	735							
		OVER/ W	ALL DIME D	INSIONS H	SEAT W	DIMENS D	SIONS H	BACK DI W	MENSIONS H
Guest Chair w/Casters, Uph Back and Seat Unit weight: 20 LB   9.1 KG	Back exterior upholstered in Jenny, Ebony (JN02).	in 25.25 <i>mm 641</i>	24 610	34.5 <i>876</i>	19.5 <i>495</i>	18 <i>457</i>	17.5 <i>445</i>	19 <i>483</i>	17 <i>432</i>
Carton weight: 28 LB   <i>12.7 KG</i> Carton volume: 15.5 FT ³   <i>0.43 MT</i> ³	Ergonomic features: M, N	RTA 00		1 per carton	CANADA	CEENCOME			
		List price							
	MVL2821 Black mesh	781							
		OVER/ W	ALL DIME D	NSIONS H	SEAT W	DIMENS D	SIONS H	BACK DI W	MENSIONS H
Synchro-Tilter, Mesh Back and Seat Unit weight: 42 LB   <i>19.1 KG</i>		in 26 <i>mm 660</i>	26.5 <i>673</i>	39.5 <i>1003</i>	20 <i>508</i>	18.5 <i>470</i>	16.5-21.5 <i>419-546</i>	19.5 <i>495</i>	20.5 <i>521</i>
Carton weight: 51 LB   <i>23.13 KG</i> Carton volume: 10.5 FT ³   <i>0.29 MT</i> ³	Ergonomic features: A, B, C, D, H, L, M	RTA 2	courier	1 per carton	ENGINEERED TESTED ASSEMBLED Conçu testé monté	CREINCUARD			
	MVL2823	List price 846							
	Black mesh	040							
			ALL DIME			DIMENS			MENSIONS
		W	D	H	W	D	H	w	H
™ Multi-Tilter, Mesh Back and Seat Unit weight: 47 LB   <i>21.4 KG</i>		in 26 <i>mm 660</i>	27 686	39.5 <i>1003</i>	20 <i>508</i>	18.5 <i>470</i>	17.5-22.5 <i>445-572</i>	19.5 <i>495</i>	20 <i>508</i>
Carton weight: 56 LB   25.4 KG Carton volume: 10.5 FT ³   0.29 MT ³	Ergonomic features: A, B, C, D, F, G, H, M, S	RTA 2	courier	1 per carton	ENGINEERED Tested Assembled Conquitesté Monté	CREENCLIMED			
		List price							
	<b>MVL2824</b> Black mesh	750							
		OVER/ W	ALL DIME D	ENSIONS H	SEAT W	DIMENS D	SIONS H	BACK DI W	MENSIONS H
Tilter, Mesh Back and Seat Unit weight: 40 LB   <i>18.2 KG</i>		in 26 <i>mm 660</i>	26.5 <i>673</i>	38.5 <i>978</i>	20 <i>508</i>	18.5 <i>470</i>	16.5-21.5 <i>419-546</i>	19.5 <i>495</i>	20.5 <i>521</i>
Carton weight: 49 LB   <i>22.23 KG</i> Carton volume: 10.5 FT ³   <i>0.29 MT</i> ³	Ergonomic features: A, B, C, D, E, H, M, S	RTA 2	courier	1 per carton	ENDINCERED TESTED ASSEMBLED Computesté monté	CASEINCULARD			
	MVL2826	List price 686							
TIT	Black mesh	000							
		OVER/ W	ALL DIME D	NSIONS H	SEAT W	DIMENS D	SIONS H	BACK DI W	MENSIONS H
Task, Mesh Back and Seat		in 26 <i>mm 660</i>	26.5 <i>673</i>	37 940	20 <i>508</i>	18.5 <i>470</i>	16-21 <i>406-533</i>	19.5 <i>495</i>	20.5 <i>521</i>
Unit weight: 32 LB   <i>14.5 KG</i> Carton weight: 41 LB   <i>18.6 KG</i> Carton volume: 10.5 FT ³   <i>0.29 MT</i> ³	Ergonomic features: C, D, E, H, M	RTA 2	courier	1 per carton	ENGINEERED TESTED ASSEMBLED Conçu testé monté	CHENCOMED			
		List price							
	MVL2827 Black mesh	779							
		OVER/ W	ALL DIME D	NSIONS H	SEAT W	DIMENS D	SIONS H	BACK DI W	MENSIONS H
Armless Height Adjustable, Mesh Back and Seat		in 20 <i>mm 508</i>	26.5 <i>673</i>	48 1219	20 <i>508</i>	18.5 <i>470</i>	23-33 <i>584-838</i>	19.5 <i>495</i>	20.5 <i>521</i>
Unit weight: 31 LB   <i>14.1 KG</i> Carton weight: 40 LB   <i>18.14 KG</i> Carton volume: 10.5 FT ³   <i>0.29 MT</i> ³	Ergonomic features: C, D, M	RTA 2	courier	1 per carton	ENDINEERED TESTED ASSEMBLED COMOU TESTÉ MONTÉ	CREINCUARD			

DESCRIPTION	MODEL# / FEATURES								
		List price							
	MVL2828 Black mesh	901							
		OVER/ W	ALL DIME D	NSIONS H	SEAT W	DIMENS D	SIONS H	BACK DI W	MENSIONS H
		IN 26	26.5	48	20 <i>508</i>	18.5 <i>470</i>	23-33 584-838	19.5 <i>495</i>	20.5 <i>521</i>
Height Adjustable w/Arms, Mesh Back and Seat Unit weight: 37 LB   <i>16.8 KG</i> Carton weight: 46 LB   <i>20.87 KG</i>	Ergonomic features:	мм 660 <b>RTA 2</b>	673 courier	1219 1 per carton	ENGINEERED TESTED ASSEMBLED COMPUTESTÉ MONTÉ	470	J04-0J0	490	JZT
Carton volume: 10.5 FT ³   <i>0.29 MT</i> ³	C, D, H, M	List price	Ĩ	i por curtori	COMÇU TESTÊ MONTÊ	CREINCUARD			
	MVL2831 Luxhide bonded leather or fabric	498							
						DIMENS			MENSIONS
		W	D	H	W	<b>D</b>	H	<b>W</b>	H
Armless Guest Chair, Mesh Back and Uph Seat Unit weight: 19 LB   <i>8.6 KG</i>	Stacks 5 high.	in 20 <i>mm 508</i>	24 610	34.5 <i>876</i>	19.5 <i>495</i>	18 <i>457</i>	17.5 <i>445</i>	19 <i>483</i>	17 432
Carton weight: 27 LB   <i>12.25 KG</i> Carton volume: 13.75 FT ³   <i>0.38 MT</i> ³	Ergonomic features: M, N	RTA 00		1 per carton	CANADA				
		List price							
	MVL2831C Luxhide bonded leather or fabric	611							
		OVERA W	ALL DIME D	NSIONS H	SEAT W	DIMENS D	SIONS H	BACK DI W	MENSIONS H
W		in 20 <i>mm 508</i>	24 610	34.5 <i>876</i>	19.5 <i>495</i>	18 <i>457</i>	17.5 <i>445</i>	19 <i>483</i>	17 <i>432</i>
Armless Guest Chair w/Casters, Mesh Back and Uph Seat Unit weight: 19 LB   8.6 KG Carton weight: 27 LB   12.25 KG Carton volume: 13.75 FT ³   0.38 MT ³	Ergonomic features: M, N	MM 508	010	070 1 per carton	CANADA	457	440	405	432
		List price							
	MVL2831BSMU Luxhide bonded leather or fabric	755							
		OVERA W	ALL DIME D	NSIONS H	SEAT W	DIMENS D	SIONS H	BACK DI W	MENSIONS H
Armless Guest Bar Stool, Mesh Back and Uph Seat Unit weight: 24 LB   <i>10.9 KG</i>		in 20.75 <i>mm 527</i>	25.75 <i>654</i>	45 1143	19.5 <i>495</i>	17.5 <i>445</i>	28.5 724	18.5 <i>470</i>	16.5 <i>419</i>
Carton weight: 33 LB   14.97 KG Carton volume: 18.25 FT ³   0.51 MT ³	Ergonomic features: M, N	RTA 00		1 per carton	CANADA	CHEINCLARED			
		List price							
	MVL2831BSUU Luxhide bonded leather or fabric	853							
		OVERA W	ALL DIME D	NSIONS H	SEAT W	DIMENS D	SIONS H	BACK DI W	MENSIONS H
Armless Guest Bar Stool, Uph Back and Seat		in 20.75 <i>mm 527</i>	25.75 <i>654</i>	45 1143	19.5 <i>495</i>	18.5 <i>470</i>	28.5 724	18.5 <i>470</i>	16.5 <i>419</i>
Unit weight: 24 LB   <i>10.9 KG</i> Carton weight: 34 LB   <i>15.42 KG</i> Carton volume: 15.75 FT ³   <i>0.44 MT</i> ³	Ergonomic features: M, N	RTA 00		1 per carton	CANADA				

DESCRIPTION	MODEL# / FEATURES								
		List price							
	MVL2832 Luxhide bonded leather or fabric	591							
	Stacks 5 high.	OVERA W	LL DIME D	NSIONS H	SEAT W	DIMENS	ONS H	BACK DIN W	MENSIONS H
Armless Guest Chair, Uph Back and Seat	Back exterior upholstered in Jenny, Ebony (JN02).	in 20 <i>mm 508</i>	24 610	34.5 <i>876</i>	19.5 <i>495</i>	18 <i>457</i>	17.5 <i>445</i>	19 <i>483</i>	17 <i>432</i>
nit weight: 20 LB   <i>9.1 KG</i> arton weight: 28 LB   <i>12.7 KG</i> arton volume: 13.75 FT3   <i>0.38 MT</i> 3	Ergonomic features: M, N	RTA 00		1 per carton	CANADA	CEENCLARD			
		List price							
	MVL2832C Luxhide bonded leather or fabric	697							
		OVERA W	LL DIME D	NSIONS H	SEAT W	DIMENS D	ONS H	BACK DIN W	MENSIONS H
Armless Guest Chair w/Casters, Uph Back and Seat	Back exterior upholstered in Jenny, Ebony (JN02).	in 20 <i>mm 508</i>	24 610	34.5 <i>876</i>	19.5 <i>495</i>	18 <i>457</i>	17.5 <i>445</i>	19 <i>483</i>	17 <i>432</i>
Jnit weight: 20 LB   <i>9.1 KG</i> Jarton weight: 28 LB   <i>12.7 KG</i> Jarton volume: 13.75 FT ³   <i>0.38 MT</i> ³	Ergonomic features: M, N	RTA 00		1 per carton	CANADA	CHERCOMP			

### JAVA



model OTG10902

### STANDARD FEATURES

- Tilter chair with durable rear shroud.
- Flared fixed loop arms.
- Black frame and Black spider base.
- Dual wheel carpet casters (C65) are standard.
- Only available in Black mesh fabric (MS20) seat with contrasting Grey mesh back.
- Compliant with the emissions guidelines set by the GREENGUARD Environmental Institute.
- Limited Warranty (2-year exceptions apply see page 142).
- Weight capacity for this series is 300 lbs.

### CHAIR ADJUSTMENTS

- Center tilt with upright position tilt lock.
- · Tilt tension adjustment.
- Pneumatic seat height adjustment.

### **OPTIONAL FEATURES**

• Hard surface flooring casters (C65R) can be purchased separately. Add \$96/set.

MODEL# / FEATURES								
	List price							
OTG10902	383							
								MENSIONS
	W	D	н	W	D	н	W	Н
	in 24	23	39	19.5	17	17-21	18	20
	мм 610	584	991	495	432	432-533	457	508
Ergonomic features: A, B, C, M, N, S	RTA 8	courier	1 per carton		CHEINCUARD			
	OTG10902 Ergonomic features:	0TG10902 383 ОVERA W N 24 MM 610 Ergonomic features:	List price OTG10902 383 OVERALL DIMER W D IN 24 23 MM 610 584 Ergonomic features:	List price           OTG10902         383           Image: Straight of the	List price           OTG10902         383           OVERALL DIMENSIONS W D H         SEAT W           N 24 23 39 MM 610 584 991         39 495           Ergonomic features:         Course	List price           OTG10902         383           OVERALL DIMENSIONS W D H W D         SEAT DIMENSIONS W D H W D           IN 24 23 39 MM 610 584 991         19.5 17 495 432           Ergonomic features:         Courier         Location	List price           OTG10902         383           OVERALL DIMENSIONS W D H         SEAT DIMENSIONS W D H           N 24         23         39         19.5         17         17-21           IN 24         23         39         19.5         17         17-21           IN 610         584         991         495         432         432-533	List price           OTG10902         383           OVERALL DIMENSIONS W D H         SEAT DIMENSIONS W D H         BACK DII W           N         24 MM 610         23 584         39 991         19.5 495         17 432         17-21 432-533         18 457           Ergonomic features:         Course         Course



### KAYSEE



model OTG12112B

### STANDARD FEATURES

- Mesh high back tilter chair.Standard with height adjustable T-arms with
- self-skinned urethane (SSU) armcaps.Black base with dual wheel carpet casters (C1)
- are standard.
  Only available with Black Luxhide bonded leather seat and Black mesh back.
- Compliant with the emissions guidelines set by the GREENGUARD Environmental Institute.
- Limited Warranty (2-year exceptions apply see page 142).
- Weight capacity for this series is 300 lbs.

### CHAIR ADJUSTMENTS

• Center tilt with upright position tilt lock.

SEATING

- Tilt tension adjustment.
- Height adjustable flexible lumbar support.
- Pneumatic seat height adjustment.

### **OPTIONAL FEATURES**

• Hard surface flooring casters (**C9R**) can be purchased separately. Add \$96/set.

DESCRIPTION	MODEL# / FEATURES								
<i>(1111111111</i> )		List price							
T	0TG12112B	476							
		OVERA W	LL DIME D	NSIONS H	SEAT W	DIMENS D	SIONS H	BACK DII W	MENSIONS H
of الله od High Back Tilter Unit weight: 40 LB   <i>18.14 KG</i>		in 25 <i>mm 635</i>	24 610	41 1041	20 <i>508</i>	18 <i>457</i>	16.5-20.5 <i>419-521</i>	18 <i>457</i>	22 559
Carton weight: 40 LB   <i>18.14 KG</i> Carton volume: 4.1 FT ³   <i>0.11 MT</i> ³	Ergonomic features: A, B, C, D, H, M, N, S	RTA 8	courier	1 per carton		CREENVOLUMED			

KAZAN



model OTG11670B

#### STANDARD FEATURES

- Unique design by Zooey Chu.
- Comfortable multi-segmented cushions with
- deep padding.
- Double needle decorative stitch details.Fully upholstered arms.
- Dual wheel carpet casters (C65) are standard
- Seating surfaces are upholstered in Black
- Luxhide bonded leather.
  Compliant with the emissions guidelines set by the GREENGUARD Environmental Institute.
- Limited Warranty (2-year exceptions apply see page 142).
- Weight capacity for this series is 300 lbs.

### CHAIR ADJUSTMENTS

- · Center tilt with upright position tilt lock.
- Tilt tension adjustment.
- Pneumatic seat height adjustment.

### **OPTIONAL FEATURES**

• Hard surface flooring casters (**C65R**) can be purchased separately. Add \$96/set.

DESCRIPTION	MODEL# / FEATURES								
		List price							
	OTG11670B	750							
		OVERA W	LL DIME D	NSIONS H	SEAT W	r DIMENS D	SIONS H	BACK DI W	MENSIONS H
Ф Ц Ф High Back Tilter Unit weight: 60 LB   27.21 KG		in 25.5 <i>mm 648</i>	29.5 <i>749</i>	46 1 <i>168</i>	21.5 <i>546</i>	20 <i>508</i>	17-21 <i>432-533</i>	17.5 <i>445</i>	27.5 <i>699</i>
Carton weight: 60 LB   <i>27.22 KG</i> Carton volume: 8 FT ³   <i>0.22 MT</i> ³	Ergonomic features: A, B, C, M, N, S	RTA 8	courier	1 per carton		GREINGLAND			



### KNIGHT



model OTG11360

### STANDARD FEATURES

- A versatile all mesh tilter chair designed for conference and collaborative spaces.
- Standard with fixed loop arms.
- Intuitive and easy to use, one single lever for seat height adjustment and for tilt lock.
- One-piece mesh seat and back available in Black only.
- Black frame with a 5-prong, injection molded, fiberglass reinforced Black nylon base with dual wheel carpet casters.
- Black powder coated aluminum under seat structure provides strength and durability.
- Compliant with the emissions guidelines set by the GREENGUARD Environmental Institute.
- · Limited Warranty (2-year exceptions apply see page 142).

### CHAIR ADJUSTMENTS

• Tilter mechanism with upright position tilt lock.

KNIGHT[™]/KODY[™] K

· Pneumatic seat height adjustment.

### **OPTIONAL FEATURES**

• Hard surface flooring casters (C9R) can be purchased separately. Add \$96/set.

		Weight capacity	for this series is	300 lbs.					
ESCRIPTION	MODEL# / FEATURES								
		List price							
	OTG11360	510							
		OVERALL DIM W D	ENSIONS H	SEAT W	DIMEN D	SIONS H	BACK DII W	MENSIONS H	
Medium Back Tilter Init weight: 20 LB   <i>9.1 KG</i>		IN 22 22.5 MM 559 572	36.5 <i>927</i>	19.5 <i>495</i>	17.5 <i>445</i>	16.5-21.5 <i>419-546</i>	18.75 <i>476</i>	17.5 <i>445</i>	
Carton weight: 29 LB   <i>13.15 KG</i> Carton volume: 7 FT ³   <i>0.19 MT</i> ³	Ergonomic features: B, C, M, S	RTA 2	1 per carton		CHEINCLINED				
KODY		STANDARD FEAT				CHAIR ADJUS			
		<ul> <li>High back synch mechanism for a</li> </ul>	ro-tilter chair wit a sleek and polish			<ul> <li>Synchro tilt v</li> <li>Two-setting 1</li> </ul>			
		<ul> <li>Standard with h</li> </ul>		T-arms with		Pneumatic set	,		
T		<ul> <li>Standard with E Black mesh bac</li> </ul>		bric seat and		<b>OPTIONAL FEA</b>	TURES		
		<ul> <li>Black frame wit</li> </ul>	h a 5-prong, injec brced Black nylon			<ul> <li>Hard surface purchased set</li> </ul>	flooring caster parately. Add		
		Compliant with     the GREENGUA	the emissions gui RD Environmental		ру				
nodel OTG13110		<ul> <li>Limited Warran page 142).</li> </ul>	, , , ,	,	ee				
		Weight capacity	for this series is	300 lbs.					
DESCRIPTION	MODEL# / FEATURES								
		List price							
Т	OTG13110	572							
		OVERALL DIM	ENSIONS	SEAT	DIMEN	SIONS	BACK DI	MENSIONS	

		UVLINA		11010110	JLAI	DIMLING	10113	DAGK DI	VILINGIUNG	
-		W	D	H	w	D	Н	W	Н	
u1.1		IN 26.5	22.5	41.75	21	17	19-24	18	22	
High Back Synchro-Tilter Unit weight: 26.5 LB   <i>12 KG</i>		мм 673	572	1060	533	432	483-610	457	559	
Carton weight: 31 LB   <i>14.06 KG</i> Carton volume: 5.5 FT ³   <i>0.15 MT</i> ³	Ergonomic features: A, B, C, H, L, M, N	RTA 8	courier	1 per carton		CRENCUME				

officestogo.com | canadian

### KYLIE



model OTG11355C

### STANDARD FEATURES

- Lightweight multi-purpose stacking chairs.Durable and easy to clean reinforced
- polypropylene.
- Stackable up to 4 high on floor.
- Stackable up to 8 high on dolly (OTG6756).
- Available in Cadet (C), Grey (G) and White (W).
- Integrated non-slip glides.
- Shipped assembled (3 in a carton).
- Compliant with the emissions guidelines set by the GREENGUARD Environmental Institute.
- Limited Warranty (2-year exceptions apply see page 142).
- Weight capacity for this series is 300 lbs.

DESCRIPTION	MODEL# / FEATURES								
		List price							
	OTG11355C OTG11355G OTG11355W	260							
		OVE W	RALL DIME D	INSIONS H	SEAT W	DIMENS D	IONS H	BACK DII W	MENSIONS H
Armless Stacking Chair Unit weight: 11.67 LB   <i>5.29 KG</i>	Stacks 4 high on floor.	in 19 <i>mm 483</i>	20 <i>508</i>	32 813	15.75 <i>400</i>	17 432	18 <i>457</i>	19 <i>483</i>	13.5 <i>343</i>
Carton weight: 11.67 LB   <i>5.29 KG</i> Carton volume: 11 FT ³   <i>0.31 MT</i>		RTA 0	D	3 per carton (pr	ricing and specificat	tions are fo	r one chair)		CHENCULARD
		List price							
	OTG6756	406							
		OVE W	RALL DIME D	ENSIONS H	SEAT W	DIMENS D	IONS H	BACK DI	MENSIONS H
<b>Dolly</b> Unit weight: 10 LB   <i>4.5 KG</i>	Stacks 8 high on dolly.	іл 20.7 <i>мм 527</i>		9.25 <i>235</i>	-	-	-	-	-
Carton weight: 11 LB   4.99 KG Carton volume: 2.4 FT ³   0.06 MT		RTA 0	D	1 per carton					



model OTG11674



For complementary Lite-Lift folding tables, see

page 118.

- Multi-purpose folding chair.
- Lightweight, durable, portable and easy to clean.
- Folds flat for compact storage.
- Molded plastic seat and back in Oyster Grey only.
- Strong steel frame in Charcoal colour with epoxy coating.
- Stackable up to 25 high on dolly (MVL2776). Chairs must be aligned in the same direction.
- Shipped fully assembled.
- Limited Warranty (1-year exceptions apply see page 142).
- Weight capacity for this series is 200 lbs.

DESCRIPTION	MODEL# / FEATURES								
$\bigcirc$		List price							
	OTG11674	513							
AFA		OVERA W	LL DIME D	NSIONS H	SEAT W	DIMENS D	ONS H	BACK DI	MENSIONS H
U Armless Folding Chairs - Set of 4 Unit weight: 54 LB   24.49 KG		in 19 <i>mm 483</i>	22 559	33.5 <i>851</i>	16 <i>406</i>	17 <i>432</i>	17.5 <i>445</i>	18.5 <i>470</i>	17 <i>432</i>
Carton weight: 54 LB   <i>24.49 KG</i> Carton volume: 5.23 FT ³   <i>0.14 MT</i> ³		RTA 00	courier	1 carton (pricing	is for the set, :	specification	s are for one ch	air)	
		List price							
	MVL2776	566							
		OVERA		NSIONS	SEAT	DIMENS	ONS	BACK DI	MENSIONS
		W	D	Н	W	D	н	W	Н
		IN 18.5	43.5	74.75	-	-	-	-	-
<b>Dolly</b> Unit weight: 43 LB   <i>19.5 KG</i>	Stacks OTG11674 chairs horizontally in the same	мм 470	1105	1899	-	-	-	-	-
Carton weight: 48 LB   <i>21.77 KG</i> Carton volume: 3.08 FT ³   <i>0.08 MT</i> ³	direction, up to 25 high.	RTA 8	courier	1 per carton					



### LUMI



model OTG11357

#### STANDARD FEATURES

High transparency mesh back synchro-tilter chair.

- Features a contoured back frame and a thick seat cushion.
- Standard with height adjustable T-arms with sliding (depth) and rotating armcaps.
- Mesh back is available in Grey only.
- Dual wheel carpet casters (C1) are standard.
- Seating surfaces can be upholstered in all Global grade 1 seating textiles or in Luxhide bonded leather (see page 138).
- Compliant with the emissions guidelines set by the GREENGUARD Environmental Institute.
- Limited Warranty (5-year exceptions apply see page 142).
- Weight capacity for this series is 300 lbs.

### CHAIR ADJUSTMENTS

• Synchro tilt with multi position tilt lock.

SEATING

- Tilt tension adjustment.
- Pneumatic seat height adjustment.

### **OPTIONAL FEATURES**

• Hard surface flooring casters (C9R) can be purchased separately. Add \$96/set.

DESCRIPTION	MODEL# / FEATURES								
1998 N		List price							
	OTG11357	583							
		OVERA W	LL DIME D	NSIONS H	SEAT W	DIMEN D	SIONS H	BACK DI	MENSIONS H
Synchro-Tilter, Mesh Back and Uph Seat Unit weight: 32.5 LB   14.8 KG		ім 25.75 <i>мм 654</i>	24 610	38.75 <i>984</i>	19 <i>483</i>	18 <i>457</i>	17.75-21.75 <i>451-552</i>	18.5 <i>470</i>	19.5 <i>495</i>
Carton weight: 37 LB   <i>16.78 KG</i> Carton volume: 4.6 FT ³   <i>0.13 MT</i> ³	Ergonomic features: A, B, C, H, L, M, N, R	RTA 8	courier	1 per carton		CREMACULAND			



### M-TASK

### Synchro-tilter chairs

- Synchro tilt with multi-position tilt lock.

M-TASK[™] M

- Tilt tension adjustment.
- Ratchet back height adjustment.
- Pneumatic seat height adjustment.

### Multi-tilter chairs

•

- Center tilt with infinite position tilt lock.
- Tilt tension adjustment.
- Independent back and seat angle adjustment.
- Forward seat angle adjustment.
- Ratchet back height adjustment. - Sliding seat depth adjustment.
- Pneumatic seat height adjustment.
- **OPTIONAL FEATURES**
- · For hard surface flooring casters, please specify (C9R). Add \$21/set.

### ALTERNATE TEXTILE OPTIONS

- · Graded-in textiles are available. No minimum quantities. Contact Customer Service for pricing.
- · Bantam is a durable, bleach cleanable (9:1) vinyl, but due to the stiff nature of the textile, this vinyl is prone to bunching and will not upholster as smoothly as other coverings in this series.

BACK DIMENSIONS

BACK DIMENSIONS

н

22

559

w

19

483

н

22

559

w

19

483

# DESCRIPTION

model MVL2911

model MVI 2914



#### High Back Synchro-Tilter Unit weight: 44 LB | 20 KG Carton weight: 56 LB | 25.4 KG Carton volume: 10.5 FT3 | 0.29 MT3



Unit weight: 49 LB | 22.3 KG Carton weight: 62 LB | 28.12 KG

Carton volume: 11 FT3 | 0.31 MT3

### MODEL# / FEATURES

MVL2911 830 Luxhide bonded leather or fabric **OVERALL DIMENSIONS** w

STANDARD FEATURES

waterfall seat front.

armcaps.

page 142).

List price

25

635

IN

ΜМ

947

RTA 2

w

25

RTA 2

мм 635

IN

861

• Full function ergonomic seating. Canadian made.

• Slim profile with highly contoured back and

Available with two different mechanism

options: synchro-tilter and multi-tilter.

• Standard with height and width adjustable

• Dual wheel carpet casters (C1) are standard.

· MVL2912 and MVL2914 feature a height and

• Seating surfaces can be upholstered in Luxhide

· Compliant with the emissions guidelines set by

the GREENGUARD Environmental Institute.

· Limited Warranty (5-year exceptions apply - see

· Weight capacity for this series is 300 lbs.

D

23

584

OVERALL DIMENSIONS

D

24

610

н

40.5

1029

1 per carton

1 per carton

н

41

1041

1 per carton

bonded leather (various colours) or in all Global grade 1 seating textiles (see page 138).

angle adjustable headrest.

T-arms with durable self-skinned urethane (SSU)

Ergonomic features: RTA 2 A, B, C, D, H, L, M, N, Q List price

MVL2912

Luxhide bonded leather or fabric

	OVERA	LL DIMEN	SIONS	SEAT	DIMENS	SIONS	BACK DI	MENSIONS
	W	D	H	W	D	Н	W	Н
IN	25	23	48	20.5	17.5	16.5-21.5	19	29
MM	635	584	1219	521	445	419-546	483	737

CANADA

w

20.5

521

w

20.5

521

SEAT DIMENSIONS

D

17.5

445

-

-

SEAT DIMENSIONS

D

18-21

457-533

9

н

17-22

432-559

Н

16.5-21.5

419-546

Ergonomic features: A, B, C, D, H, L, M, N, Q

Luxhide bonded leather

Froonomic features:

A, B, C, D, E, F, G, H, M, N, Q, S

MVL2913

or fabric

List price



High Back Multi-Tilter Unit weight: 50 LB | 22.7 KG Carton weight: 62 | B | 28.12 KG Carton volume: 10.5 FT3 | 0.29 MT3





### M M-TASK[™] / MARLEE[™]

## SEATING

DESCRIPTION	MODEL# / FEATURES								
		List price							
Ē	MVL2914 Luxhide bonded leather or fabric	983							
		OVERA W	LL DIME D	NSIONS H	SEAT W	T DIMENSI D	IONS H	BACK DII W	MENSIONS H
Executive Back Multi-Tilter w/Adj. Headrest Jnit weight: 51 LB   <i>23.2 KG</i>		іл 25 <i>мм 635</i>	24 610	48 1219	20.5 <i>521</i>	18-21 <i>457-533</i>	17-22 432-559	19 <i>483</i>	29 737
Carton weight: 63 LB   <i>28.58 KG</i> Carton volume: 11 FT ³   <i>0.31 MT</i> ³	Ergonomic features: A, B, C, D, E, F, G, H, M, N, Q, S	RTA 2	courier	1 per carton	CANADA	CREENCUARD			

### MARLEE

model MVL11722





### STANDARD FEATURES

- Fully upholstered Canadian made synchro-tilter chair available with or without or arms.
- MVL11722 is standard with height adjustable arms, soft self-skinned urethane (SSU) armcaps that slide forward/backward, and also features width adjustable arm extensions to allow the arms to move away from the seat by 2" on each side for additional space.
- Dual wheel carpet casters (C65) are standard.
- Seating surfaces can be upholstered in Luxhide bonded leather, in various colours or in all Global grade 1 seating textiles (see page 138).
- Compliant with the emissions guidelines set by the GREENGUARD Environmental Institute.
- Limited Warranty (5-year exceptions apply see page 142).
- Weight capacity for this series is 300 lbs.

### CHAIR ADJUSTMENTS

- Synchro tilt with upright position tilt lock.
- Tilt tension adjustment.
- Pneumatic seat height adjustment.

#### **OPTIONAL FEATURES**

• For hard surface flooring casters, please specify (C65R). Add \$21/set.

#### ALTERNATE TEXTILE OPTIONS

 Graded-in textiles are available. No minimum quantities. Contact Customer Service for pricing.

DESCRIPTION	MODEL# / FEATURES								
		List price							
T	MVL11722	686							
X I		OVERA W	ALL DIME D	NSIONS H	SEAT W	DIMENS	SIONS H	BACK DI	MENSIONS H
Mid Back Synchro-Tilter Unit weight: 39.5 LB   <i>18 KG</i>		in 24.5 <i>mm 622</i>	23.5 <i>597</i>	40.75 <i>1035</i>	20 <i>508</i>	18 <i>457</i>	17-22.5 <i>432-572</i>	17 <i>432</i>	21 <i>533</i>
Carton weight: 51.5 LB   <i>23.36 KG</i> Carton volume: 10.5 FT ³   <i>0.29 MT</i> ³	Ergonomic features: A, B, C, H, L, M, N, Q	RTA 2	courier	1 per carton	CANADA	CASENCULARD			
		List price							
	MVL11723	559							
Ŧ		OVERA W	ALL DIME D	NSIONS H	SEAT W	DIMENS	SIONS H	BACK DI	MENSIONS H
Armless Mid Back Synchro-Tilter		in 20 <i>mm 508</i>	23.5 <i>597</i>	40.75 <i>1035</i>	20 <i>508</i>	18 <i>457</i>	17-22.5 <i>432-572</i>	17 <i>432</i>	21 <i>533</i>
Unit weight: 34 LB   <i>15.5 KG</i> Carton weight: 46 LB   <i>20.87 KG</i> Carton volume: 10.5 FT ³   <i>0.29 MT</i> ³	Ergonomic features: A, B, C, L, M, N	RTA 2	courier	1 per carton	CANADA	CHENCOM			



#### DESCRIPTION **MODEL# / FEATURES** • High back management/boardroom chair. • Tilter mechanism with upright position tilt lock. • Upholstered headrest with 2.5" of height • Tilt tension adjustment. adjustment. • Pneumatic seat height adjustment. Durable nylon loop arms. **OPTIONAL FEATURES** • Prominent lumbar support. • Seat covering and headrest are upholstered in • Hard surface flooring casters (C65R) can be purchased separately. Add \$96/set. Black polyester fabric. Black mesh back. • Black base with dual wheel carpet casters. · Compliant with the emissions guidelines set by the GREENGUARD Environmental Institute. model OTG10740 • Limited Warranty (2-year exceptions apply - see page 142).

• Weight capacity for this series is 300 lbs.

DESCRIPTION MODEL# / FEATURES List price OTG10740 520 OVERALL DIMENSIONS SEAT DIMENSIONS BACK DIMENSIONS D w D H W H w н IN 24.62 27 47.5 19.75 19 17-21 19 28.5 мм 625 686 1207 502 483 432-533 483 724 **High Back Tilter** Unit weight: 27.5 LB | 12.5 KG Carton weight: 33 LB | 14.97 KG Ergonomic features: 9 RTA 8 1 per carton Ĩ Carton volume: 5.5 FT3 | 0.15 MT3 A, B, C, M, N, S





model MVL2747

### STANDARD FEATURES

- Multi-purpose stacking chairs. Canadian made.
- Fully upholstered seat and back.
- Four-legged round steel tube frame.
- Armchair has polypropylene armcaps.
- Stackable up to 5 high on floor or on optional dolly (MVL2749).
- Can be upholstered in all Global grade 1 seating textiles with the exception of Luxhide (see page 138).
- Compliant with the emissions guidelines set by the GREENGUARD Environmental Institute.
- Shipped fully assembled.
- Limited Warranty (5-year exceptions apply see page 142).
- Weight capacity for this series is 300 lbs.

 Bantam is a durable, bleach cleanable (9:1) vinyl, but due to the stiff nature of the textile, this vinyl is prone to bunching and will not upholster as smoothly as other coverings in this series.

DESCRIPTION	MODEL# / FEATURES								
		List price							
	MVL2747	282							
		OVERA W	LL DIMEI D	NSIONS H	SEAT W	T DIMENSI D	ONS H	BACK DI	MENSIONS H
ow Back Stacking Armchair	Stacks 5 high.	іл 23 <i>мм 584</i>	22.5 <i>572</i>	32 813	18 <i>457</i>	17.5 <i>445</i>	18 <i>457</i>	17.5 <i>445</i>	13.5 <i>343</i>
nit weight: 15 LB   <i>6.8 KG</i> arton weight: 19 LB   <i>8.62 KG</i> arton volume: 13.75 FT ³   <i>0.38 MT</i> ³	Ergonomic features: M, N	RTA 00		2 per carton (prid	cing and speci	fications are t	for one chair)	CANADA	CESENCLAND
		List price							
	MVL2748	219							
		OVERA W	LL DIMEI D	NSIONS H	SEAT W	T DIMENSI D	ONS H	BACK DI	MENSIONS H
urmless Low Back Stacking Chair	Stacks 5 high.	in 19.5 <i>mm 495</i>	22.5 <i>572</i>	32 813	18 <i>457</i>	17.5 <i>445</i>	18 <i>457</i>	17.5 <i>445</i>	13.5 <i>343</i>
Init weight: 14 LB   <i>6.4 KG</i> Iarton weight: 18 LB   <i>8.16 KG</i> Iarton volume: 13.75 FT ³   <i>0.38 MT</i> ³	Ergonomic features: M, N	RTA 00	courier	2 per carton (	pricing and sp	ecifications a	re for one chair)	CANADA	CHENCOLAND
		List price							
	MVL2749	307							
		OVERA W	LL DIMEI D	NSIONS H	SEAT W	r DIMENSI D	ONS H	BACK DI	MENSIONS H
Dolly	Black steel frame on 2" casters.	ім 23.25 <i>мм 591</i>	24.75 <i>629</i>	12.25 <i>311</i>	-	-	-	-	-
Johy Jnit weight: 13 LB   <i>5.9 KG</i> Carton weight: 16 LB   <i>7.26 KG</i>	Accommodates MVL2747 and MVL2748 chairs, up to 5 high.	RTA 1	courier	1 per carton	CANADA		-	-	-

### **MVL FILE BUDDY**



model MVL1105

### STANDARD FEATURES

- Swivel stool ideal for filing and any mobile desk.
- Five-legged injection molded base available in Black only
- Dual wheel carpet casters (C65) are standard.
- 13.5" diameter seat upholstered in Black vinyl (70).
- Compliant with the emissions guidelines set by the GREENGUARD Environmental Institute.
- Limited Warranty (5-year exceptions apply see page 142).
- Weight capacity for this series is 300 lbs.

#### CHAIR ADJUSTMENTS

• Pneumatic seat height adjustment.

### **OPTIONAL FEATURES**

• For hard surface flooring casters, please specify (**C65R**). Add \$21/set.

MVL FILE BUDDY[™] M

DESCRIPTION									
DESCRIPTION	MODEL# / FEATURES	List price							
	MVL1105	284							
		204							
		OVER/ W	ALL DIME D	NSIONS H	SEAT W	DIMEN D	SIONS H	BACK DIN W	MENSIONS H
Swivel Stool - 5" Pneumatic, 20" Base Jnit weight: 11 LB   <i>5 KG</i>		іл 13.5 <i>мм 343</i>	13.5 <i>343</i>	18.5 <i>470</i>	13.5 <i>343</i>	-	16.5-21.5 <i>419-546</i>	-	-
Carton weight: $14 LB   6.35 KG$ Carton volume: 2.5 FT ³   0.07 MT ³	Ergonomic feature: C	RTA 1	courier	1 per carton		CASENCULARD			
		List price							
	MVL1110	351							
		OVER	ALL DIME	NSIONS	SEAT	DIMEN	SIONS	BACK DI	IENSIONS
		w	D	H	W	D	H	W	Н
- W -		IN 13.5	13.5	27.5	13.5	-	22.5-32.5	-	-
Swivel Stool - 10" Pneumatic, 22" Base Jnit weight: 14 LB   <i>6.4 KG</i>		мм 343	343	699	343	-	572-826	-	-
Carton weight: 17 LB   7.71 KG Carton volume: 2.9 FT ³   0.08 MT ³	Ergonomic feature: C	RTA 1	courier	1 per carton		CHEINCUARD			



### OVERTIME



model MVL2756

#### STANDARD FEATURES

- Canadian made, full function ergonomic chair designed to promote good posture and provide comfort for long-term sitting.
- High comfort seat made from variable density seat foams and a memory foam top.
- Standard with height and width adjustable T-arms with durable self-skinned urethane (SSU) armcaps.
- Dual wheel carpet casters (C65) are standard.
- Seating surfaces can be upholstered in Luxhide bonded leather, in various colours or in all Global grade 1 seating textiles (see page 138).
- Compliant with the emissions guidelines set by the GREENGUARD Environmental Institute.
- Limited Warranty (5-year exceptions apply see page 142).
- Weight capacity for this series is 300 lbs.

#### CHAIR ADJUSTMENTS

• Multi-tilter mechanism with infinite position tilt lock.

SEATING

- Infinite position back and seat angle adjustments, including forward tilt.
- Ratchet back height adjustment.
  - Pneumatic seat height adjustment.

### **OPTIONAL FEATURES**

- For hard surface flooring casters, please specify (C65R). Add \$21/set.
- For optional sliding seat depth adjustment, please specify (MD). Add \$32.

#### ALTERNATE TEXTILE OPTIONS

 Graded-in textiles are available. No minimum quantities. Contact Customer Service for pricing.

DESCRIPTION	MODEL# / FEATURES								
$\bigcirc$		List price							
	<b>MVL2756</b> Luxhide bonded leather or fabric	756							
		OVERA W	LL DIME D	NSIONS H	SEAT W	DIMENS D	SIONS H	BACK D	MENSIONS H
High Back Multi-Tilter Jnit weight: 58 LB   <i>26.4 KG</i>		in 26 <i>mm 660</i>	24.5 <i>622</i>	40 1016	19.5 <i>495</i>	18 <i>457</i>	17-21 <i>432-533</i>	19 <i>483</i>	19-21.5 <i>483-546</i>
Carton weight: 50 E   28.58 KG Carton volume: 10.5 FT ³   <i>0.29 MT³</i>	Ergonomic features: A, B, C, D, F, G, H, M, N, Q, S	RTA 2	courier	1 per carton	CANADA	CHEMICIAND			
OVERTIME 350		STANDAR	D FEATU	RES		(	HAIR ADJUS	IMENTS	



model MVL13040

- Canadian made, specifically intended for users of above average height and/or weight. Not intended for average size users.
- High comfort seat made from variable density seat foams and a memory foam top.
- Standard with height and width adjustable T-arms with sliding, rotating and lockable armcaps.
- Width adjustable arm extensions are standard.
- Dual wheel carpet casters (C65) are standard.
- Seating surfaces can be upholstered in Luxhide bonded leather, in various colours or in all Global grade 1 seating textiles (see page 138).
- Compliant with the emissions guidelines set by the GREENGUARD Environmental Institute.
- Limited Warranty (5-year exceptions apply see page 142).
- Weight capacity for this series is 350 lbs.

- Multi-tilter mechanism with infinite position tilt lock.
- Infinite position back and seat angle adjustments, including forward tilt.
- Ratchet back height adjustment.
- · Pneumatic seat height adjustment.
- Seat depth adjustment.

#### **OPTIONAL FEATURES**

 For hard surface flooring casters, please specify (C65R). Add \$21/set.

#### ALTERNATE TEXTILE OPTIONS

 Graded-in textiles are available. No minimum quantities. Contact Customer Service for pricing.

$\bigcirc$		List price							
	MVL13040 Luxhide bonded leather or fabric	1064							
		OVER/ W	ALL DIME D	NSIONS H	SEAT W	DIMENSI D	ONS H	BACK DI W	MENSIONS H
High Back Heavy Duty Multi-Tilter Jnit weight: 62 LB   28.2 KG		in 26 <i>mm 660</i>	26 <i>660</i>	42 1067	21 <i>533</i>	18-21 <i>457-533</i>	19-23 <i>483-584</i>	20.5 <i>521</i>	19.5-23 <i>495-584</i>
Carton weight: 68 LB   <i>30.84 KG</i> Carton volume: 15.5 FT ³   <i>0.43 MT³</i>	Ergonomic features: A, B, C, D, E, F, G, H, M, N, Q, R, S	RTA 2		1 per carton	CANADA	CASSINCLARED			



### PACIFIC



model MVL11870

### STANDARD FEATURES

- High back management chair. Canadian made.
- Plush cushions and upholstered padded armcaps.
- Dual wheel carpet casters (C65) are standard.
- Seating surfaces are upholstered in Luxhide bonded leather, in various colours (see page 138).
- Compliant with the emissions guidelines set by the GREENGUARD Environmental Institute.
- Limited Warranty (5-year exceptions apply see page 142).
- Weight capacity for this series is 300 lbs.

### CHAIR ADJUSTMENTS

• Center tilt with upright position tilt lock.

PACIFIC[®] P

- Tilt tension adjustment.
- Pneumatic seat height adjustment.

### **OPTIONAL FEATURES**

 For hard surface flooring casters, please specify (C65R). Add \$21/set.

DESCRIPTION	MODEL# / FEATURES								
		List price							
	MVL11870	673							
		OVERA W	LL DIMEI D	NSIONS H	SEAT W	DIMENS	SIONS H	BACK DI	MENSIONS H
High Back Tilter Unit weight 41 LB   <i>18.6 KG</i>		іл 25.5 <i>мм 648</i>	28.5 <i>724</i>	44.5 <i>1130</i>	21.5 <i>546</i>	18.5 <i>470</i>	16.5-21.5 <i>419-546</i>	21.5 <i>546</i>	25.5 <i>648</i>
Carton weight: 47 LB   21.32 KG Carton volume: 9.5 FT ³   0.26 MT ³	Ergonomic features: A, B, C, M, N, S	RTA 8		1 per carton	CANADA	CHENCULARD			



#### **PART-TIME**[™] Ρ

### PART-TIME





model MVL2836

model MVL2847

### STANDARD FEATURES

armless models).

138).

page 142).

Available with two different mechanism

· Contoured cushions and waterfall seat edge.

• Standard with height adjustable T-arms with

self-skinned urethane (SSU) armcaps (except

• Dual wheel carpet casters (C65) are standard.

· Can be upholstered in all Global grade 1 seating

• Compliant with the emissions guidelines set by the GREENGUARD Environmental Institute.

• Limited Warranty (5-year exceptions apply - see

· Weight capacity for this series is 300 lbs.

textiles with the exception of Luxhide (see page

options: task or posture task.

seating.

### • Canadian made, value priced, general office

### CHAIR ADJUSTMENTS • Task chairs

- Infinite position back angle adjustment. - Seat depth adjustment. - Pneumatic seat height adjustment.

SEATING

- Posture task chairs
  - Infinite position back angle adjustment.
  - Manual back height adjustment.
  - Pneumatic seat height adjustment.

### **OPTIONAL FEATURES**

- For hard surface flooring casters, please specify (C65R). Add \$21/set.
- Bantam is a durable, bleach cleanable (9:1) vinyl, but due to the stiff nature of the textile, this vinyl is prone to bunching and will not upholster as smoothly as other coverings in this series.

DESCRIPTION	MODEL# / FEATURES						
		List price					
	MVL2836 Fabric	347					
		OVERALL W	DIMENSIONS D H	SEAT D W	DIMENSIONS D H	BACK DI W	MENSIONS H
Armless Task Unit weight: 27 LB   <i>12.3 KG</i>			24.5 36.5 <i>622 927</i>		17-18 16.5-21.5 432-457 419-546	19 <i>483</i>	20 <i>508</i>
Carton weight: 27 Lb   12.3 KG Carton weight: 33 LB   14.97 KG Carton volume: 6.5 FT ³   0.18 MT ³	Ergonomic features: C, E, M, N		tourier 1 per carton	CANADA	CHINCHARE		
$\bigcirc$		List price					
h.	MVL2837 Fabric	406					
		DIMENSIO L	NS HORS TOUT P H	DIMENSIO L	DNS DE L'ASSISE P H	DIMENS L	IONS DU DOSSIER H
Armless Posture Task Unit weight: 31 LB   14.1 KG		ро 20.5 <i>мм 521</i>	24 37.5 610 <i>953</i>	20.5 <i>521</i>	17.5 16.5-21.5 <i>445 419-546</i>	19 <i>483</i>	16-20 <i>406-508</i>
Carton weight: 37 LB   <i>16.78 KG</i> Carton volume: 6.5 FT ³   <i>0.18 MT</i> ³	Ergonomic features: C, D, G, M, N	RTA 2	1 per carton	CANADA	CHINCOME		
$\bigcirc$		List price					
T	MVL2846 Fabric	438					
		OVERALL W	DIMENSIONS D H	SEAT D W	DIMENSIONS D H	BACK DI W	MENSIONS H
Task w/Arms			24.5 36.5 <i>622 927</i>		17-18 16.5-21.5 432-457 419-546	19 <i>483</i>	20 <i>508</i>
Unit weight: 33 LB   <i>15 KG</i> Carton weight: 39 LB   <i>17.69 KG</i> Carton volume: 7 FT ³   <i>0.19 MT</i> ³	Ergonomic features: C, E, H, M, N	RTA 2	1 per carton	CANADA	CTENCOME		
$\bigcirc$		List price					
E T	<b>MVL2847</b> Fabric	498					
		OVERALL W	DIMENSIONS D H	SEAT D W	DIMENSIONS D H	BACK DI W	MENSIONS H
Posture Task w/Arms		ім 26.5 <i>мм 673</i>	24 37.5 610 <i>953</i>	20.5 <i>521</i>	17.5 16.5-21.5 <i>445 419-546</i>	19 <i>483</i>	16-20 <i>406-508</i>
Unit weight: 37 LB   <i>16.8 KG</i> Carton weight: 43 LB   <i>19.5 KG</i> Carton volume: 8.5 FT ³   <i>0.24 MT</i> ³	Ergonomic features: C, D, G, H, M, N	RTA 2	1 per carton	CANADA	CEENCULER		



### RAVEN 400



model OTG10703B

### STANDARD FEATURES

- Specifically intended for users of above average height and/or weight.
- Multiple shift application (24 hours a day/7 days a week).
- Breathable mesh back.
- Standard with height adjustable arms.
- Lightly padded height adjustable lumbar support.
- Black powder coated heavy duty metal base.
- Dual wheel carpet casters are standard.
- Only available in Black woven fabric seat with a Black mesh back.
- Compliant with the emissions guidelines set by the GREENGUARD Environmental Institute.
- Limited Warranty (2-year exceptions apply see page 142).
- Weight capacity for this series is 400 lbs.

### CHAIR ADJUSTMENTS

Synchro-tilter mechanism with multi position tilt lock.

RAVEN 400[™] R

- Tilt tension adjustment.
- Ratchet back height adjustment.
- Side activated sliding seat depth adjustment.
- · Pneumatic seat height adjustment.

#### **OPTIONAL FEATURES**

• Hard surface flooring casters (**C10R**) can be purchased separately. Add \$104/set.

DESCRIPTION	MODEL# / FEATURES								
		List price							
	0TG10703B	795 OVERA W	LL DIME D	NSIONS H	SEA W	T DIMENSI D	ONS H	BACK DI	MENSIONS H
High Back Heavy Duty Synchro-Tilter Unit weight: 51.5 LB   23.4 KG Carton weight: 60 LB   27.22 KG Carton volume: 9.25 FT ³   0.26 MT ³	Ergonomic features: A, B, C, D, E, H, L, M, N	IN 29 <i>MM</i> 737 <b>RTA 8</b>	27 686 courier	43.5 <i>1105</i> 1 per carton	22.75 <i>578</i>	19-21 <i>483-533</i>	20-23.5 <i>508-597</i>	19.5 <i>495</i>	22.75 578



### SAFARI



model OTG13026

#### STANDARD FEATURES

- · Mesh back tilter chair.
- · Compact design suitable for average to petite size individuals.
- Contoured Black mesh back with lumbar strap provides excellent support.
- · Fixed loop arms.
- Black base with dual wheel carpet casters (C1) is standard.
- Seat can be upholstered in all Global grade 1 seating textiles or in Luxhide bonded leather (see page 138).
- · Compliant with the emissions guidelines set by the GREENGUARD Environmental Institute.
- · Limited Warranty (5-year exceptions apply see page 142).
- · Weight capacity for this series is 300 lbs.

Upholstered in Black, Quilt (QL10) only.

· Weight capacity for this series is 300 lbs.

Compliant with the emissions guidelines set by

the GREENGUARD Environmental Institute.

· Limited Warranty (2-year exceptions apply - see

### **CHAIR ADJUSTMENTS**

• Center tilt with upright position tilt lock.

SEATING

- · Tilt tension adjustment.
- Pneumatic seat height adjustment.

### **OPTIONAL FEATURES**

• Hard surface flooring casters (C9R) can be purchased separately. Add \$96/set.

### ALTERNATE TEXTILE OPTIONS

Graded-in textiles are available (seat only). ٠ No minimum quantities. Contact Customer Service for pricing.

DESCRIPTION	MODEL# / FEATURES								
\$777777D		List price							
	OTG13026	446							
		OVERA W	LL DIMEN D	ISIONS H	SEAT W	DIMEN D	SIONS H	BACK DI	MENSIONS H
Medium Mesh Back Tilter Unit weight: 27 LB   12.3 KG		in 23 <i>mm 584</i>	23.5 <i>597</i>	40 <i>991</i>	19 <i>483</i>	17 <i>432</i>	18.25-22.25 <i>464-565</i>	19 <i>483</i>	19 <i>483</i>
Carton weight: 32 LB   <i>14.51 KG</i> Carton volume: 4.5 FT ³   <i>0.12 MT</i> ³	Ergonomic features: A, B, C, M, N, S	RTA 8	courier	1 per carton		CONTINUED			
SIX 13		STANDAR	D FEATUF	RES			CHAIR ADJUST	MENTS	
				lti-tilter chair w	ith many		• Multi-Center	tilt with infinit	e position tilt locl
		•	nic feature		T 14		Infinite positi	on back and se	at angle
				ght adjustable [:] ane (SSU) armo			adjustments.		1. K. J. J.
				casters (C65) a			<ul> <li>Concealed rat</li> <li>Pneumatic se</li> </ul>		

٠

#### **OPTIONAL FEATURES**

• Hard surface flooring casters (C65R) can be purchased separately. Add \$96/set.

model OTG11613B

DESCRIPTION **MODEL# / FEATURES** List price OTG11613B 585 BACK DIMENSIONS **OVERALL DIMENSIONS** SEAT DIMENSIONS н w w D н w D н IN 25.5 17.5-22.5 17.5-19 18.5 20.5 24 39 21 533 Medium Back Multi-Tilter мм 648 610 991 470 445-572 521 445-483 Unit weight: 41 LB | 18.59 KG Carton weight: 41 LB | 18.6 KG Ergonomic features: 9 RTA 8 1 per carton Ĩ Carton volume: 5.77 FT3 | 0.16 MT3 A, B, C, D, G, H, M, N, S

page 142).



### SIX 31



• A great general purpose office chair.

• Upholstered in Black, Quilt (QL10).

· Contoured seat and back with thick cushions.

• Standard with height adjustable T-arms with

• Dual wheel carpet casters (C65) are standard.

· Compliant with the emissions guidelines set by

the GREENGUARD Environmental Institute.

· Limited Warranty (2-year exceptions apply - see

• Weight capacity for this series is 300 lbs.

self-skinned urethane (SSU) armcaps.

- Multi-tilter chair
   Center tilt with infinite position tilt lock.
  - Tilt tension adjustment.
  - Independent back and seat angle adjustments.
  - Internal rachet back height adjustment.
  - Seat depth adjustment.
     Pneumatic seat height adjustment.

### Operator chair

CHAIR ADJUSTMENTS

- Single lever back and seat angle with tension adjustments.
- Back height adjustment.
- Pneumatic seat height adjustment.

### **OPTIONAL FEATURES**

• Hard surface flooring casters (**C65R**) can be purchased separately. Add \$96/set.

DESCRIPTION	MODEL# / FEATURES								
		List price							
	OTG11631B Black	572							
		OVERA W	LL DIME D	NSIONS H	SEAT W	T DIMEN: D	SIONS H	BACK D W	MENSIONS H
المعند Medium Back Operator		in 25.5 <i>mm 648</i>	25 <i>635</i>	44 1118	20.5 <i>521</i>	19 <i>483</i>	18.5-22.5 <i>470-572</i>	20 <i>508</i>	23-24.5 <i>584-622</i>
Unit weight: 46 LB   <i>20.86 KG</i> Carton weight: 46 LB   <i>20.87 KG</i> Carton volume: 6.5 FT ³   <i>0.18 MT</i> ³	Ergonomic features: A, B, C, D, G, H, M, N, S	RTA 8	courier	1 per carton		CHENCOM			

page 142).



model OTG11631B



### SODA



model MVL13017

#### STANDARD FEATURES

- A contemporary, yet retro light lounge series featuring fully upholstered cushions.
- Back design on lounge chair offers flexible movement.
- Generous proportions allow for a variety of seating positions.
- Chair and ottoman are standard with a Chrome frame with clear polycarbonate glides and are suitable for carpet, rubber or concrete flooring.
- Can be upholstered in all Global grade 1 seating textiles or in Luxhide bonded leather (see page 138).
- Compliant with the emissions guidelines set by the GREENGUARD Environmental Institute.
- Limited Warranty (5-year exceptions apply see page 142).
- Weight capacity for this series is 300 lbs.

### ALTERNATE TEXTILE OPTIONS

 Graded-in textiles are available. No minimum quantities. Contact Customer Service for pricing.

SEATING

 Bantam is a durable, bleach cleanable (9:1) vinyl, but due to the stiff nature of the textile, this vinyl is prone to bunching and will not upholster as smoothly as other coverings in this series.

	0	. ,						
MODEL# / FEATURES								
	List price							
<b>MVL13017</b> Luxhide bonded leather or fabric	711							
	OVERA W	LL DIMEI D	NSIONS H	SEAT W	DIMENSI D	IONS H	BACK DI W	MENSIONS H
	in 27 <i>mm 686</i>	24 610	32 <i>813</i>	27 686	18 <i>457</i>	17 <i>432</i>	22 559	15.5 <i>394</i>
Ergonomic features: M, N	RTA 00		1 per carton	CANADA	CHEINCUARD			
	STANDAR	D FEATU	RES					
				e top surface				
	clear po	lycarbona	te glides and a	re suitable fo				
			able in 13 stand	dard finishes				
	<b>MVL13017</b> Luxhide bonded leather or fabric Ergonomic features:	List price MVL13017 Luxhide bonded leather or fabric	List price         MVL13017       711         Luxhide bonded leather or fabric       711         MVL13017       711         Luxhide bonded leather or fabric       0VERALL DIMEI         M       D         N       27         MM       686         Ergonomic features:       ETA00         M, N       ETA00         STANDARD FEATU         • 1" thick thermally with 2mm matchi         • Tables are standa clear polycarbona carpet, rubber or	List price         MVL13017       711         Luxhide bonded leather or fabric       711         W       D       H         N       27       24       32         MM       686       610       813         Ergonomic features:       MM       1 per carton         M, N       ETADO       1 per carton         STANDARD FEATURES       1" thick thermally fused laminat with 2mm matching edgeband.         Tables are standard with a Chron clear polycarbonate glides and a carpet, rubber or concrete floorin       Top surface available in 13 stand	List price         MVL13017       711         Luxhide bonded leather or fabric       711         OVERALL DIMENSIONS of fabric       SEAT         W       D       H         W       D       H         W       D       H         W       D       H         W       D       H         W       D       H         W       D       H         W       D       H         W       D       H         W       D       H         W       0       H         W       0       H         W       0       H         W       27       24       32       27         MM       686       610       813       686         Ergonomic features:       Image: Colored transmitted toperation to the transm	List price         MVL13017 Luxhide bonded leather or fabric       711         OVERALL DIMENSIONS W D H       SEAT DIMENSIONS W D H         N       27       24       32       27       18         MM       6B6       610       813       686       457         Ergonomic features: M, N       Image: Color of the color	List price         MVL13017 Luxhide bonded leather or fabric       711         OVERALL DIMENSIONS W       SEAT DIMENSIONS W       SEAT DIMENSIONS W       D         MM       086       610       813       686       457       432         Ergonomic features: M, N       Image: Color Col	List price         MVL13017 Luxhide bonded leather or fabric       711         OVERALL DIMENSIONS W       SEAT DIMENSIONS W       BACK DII W         N       27       18       17       22         MM       686       610       813       686       457       432       559         Ergonomic features: M, N       Image: Model of the model o

Meets applicable ANSI/BIFMA standards.

TABLES	MODEL #		WEIGHT KG	VOLUME ^{FT 3}	LIST PRICE	
		W x D x H				
	MVL13016	30 x - x 15.25	40	13	\$445	
	30" round	762 x - x 387	18.14	0.36		
	MVL13023	30 x - x 15.25	45	13	\$445	
	30" square	762 x - x 387	20.41	0.36		
-						

Shipped assembled in 1 carton.



30" Tables

### SPARROW



model OTG10920

### STANDARD FEATURES

- Multi-purpose guest/occasional chair.
- Durable welded four-legged steel frame.
- Black mesh back with Black, Quilt (QL10) seat.
  Seat shroud design protects cushion seat pad when stacked.
- Nylon loop arms.
- Black nylon frame features a unique back grid.
- Shipped assembled 4 per carton.
- Compliant with the emissions guidelines set by the GREENGUARD Environmental Institute.
- Limited Warranty (2-year exceptions apply see page 142).
- Weight capacity for this series is 300 lbs.

DESCRIPTION	MODEL# / FEATURES								
		List price							
	OTG10920	279							
		OVERA W	LL DIMEN D	NSIONS H	SEAT W	DIMENS D	IONS H	BACK DII W	MENSIONS H
Guest Chair, Mesh Back and Uph Seat Unit weight: 20 LB   <i>9.07 KG</i>		in 24 <i>mm 610</i>	21.5 <i>546</i>	33.5 <i>851</i>	18 <i>457</i>	17 <i>432</i>	18.5 <i>470</i>	17 <i>432</i>	15 <i>381</i>
Carton weight: 20 LB   <i>9.07 KG</i> Carton volume: 17.5 FT ³   <i>0.49 MT</i> ³	Ergonomic features: M, N	RTA 00		4 per carton (p	ricing and speci	ifications are	for one chair)	CREENOUMAD	



### STRADIC



model MVL11860

### STANDARD FEATURES

- Tilter chair with a unique design mesh back.
   Standard with height adjustable arms with soft self-skinned urethane (SSU) armcaps that slide forward and backward.
- Dual wheel carpet casters (C1) are standard.
- Air flow mesh back is available in Black only.
- Seating surfaces can be upholstered in all Global grade 1 seating textiles with the exception of Luxhide (see page 138).
- Compliant with the emissions guidelines set by the GREENGUARD Environmental Institute.
- Limited Warranty (5-year exceptions apply see page 142).
- Weight capacity for this series is 300 lbs.

### CHAIR ADJUSTMENTS

• Center tilt with upright position tilt lock.

SEATING

- Tilt tension adjustment.
- Pneumatic seat height adjustment.

### **OPTIONAL FEATURES**

- For hard surface flooring casters, please specify (C9R). Add \$21/set.
- Bantam is a durable, bleach cleanable (9:1) vinyl, but due to the stiff nature of the textile, this vinyl is prone to bunching and will not upholster as smoothly as other coverings in this series.

DESCRIPTION	MODEL# / FEATURES	;							
		List price							
	MVL11860	567							
		OVERALL DIMENSIONS W D H		SEAT DIMENSIONS W D H			BACK DIMENSIONS W H		
Tilter, Mesh Back and Uph seat Unit weight: 35 LB   15.9 KG		ім 25 <i>мм 635</i>	23.5 <i>597</i>	35.5 <i>902</i>	20 <i>508</i>	17.5 <i>445</i>	15.5-20.5 <i>394-521</i>	18.5 <i>470</i>	18 <i>457</i>
Carton weight: 40 LB   <i>18.14 KG</i> Carton volume: 9.5 FT ³   <i>0.26 MT³</i>	Ergonomic features: A, B, C, H, M, N, S	RTA 1	courier	1 per carton	ENGINEERED TESTED ASSEMBLED COMOU TESTE MONTE	CHERICUARD			

### SUBURB



model MVL13051

model MVL13052

### STANDARD FEATURES

- Canadian made sofa series.
- All models are freestanding.
- Thick, plush cushions are reversible and removable.
- Standard with tapered wood legs in Black finish.
- Arms taper forward and feature a radius end.
- Can be upholstered in all Global grade 1 seating textiles or in Luxhide bonded leather (see page 138).
- Compliant with the emissions guidelines set by the GREENGUARD Environmental Institute.
- Limited Warranty (5-year exceptions apply see page 142).
- Weight capacity for this series is 300 lbs. per seat.

### ALTERNATE TEXTILE OPTIONS

 Graded-in textiles are available. No minimum quantities. Contact Customer Service for pricing.

		List price							
	MVL13051	948							
		OVERALL I W	DIMENSIONS D H	SEAT W	DIMENSI D	IONS H	BACK DII W	MENSIONS H	
ounge Chair			2.75 31.5 <i>832 800</i>	21 <i>533</i>	19.5 <i>495</i>	17.5 <i>445</i>	21 <i>533</i>	14.5 <i>368</i>	
nit weight: 49 LB   <i>22.3 KG</i> arton weight: 59 LB   <i>26.76 KG</i> arton volume: 14.5 FT3   <i>0.41 MT</i> ³		RTA 00	ourier 1 per carton	CANADA	CHEINICUMP				
		List price							
	MVL13052	1448							
		OVERALL I W	OVERALL DIMENSIONS W D H		SEAT DIMENSIONS W D H			BACK DIMENSIONS W H	
Init weight: 71 LB   <i>32.3 KG</i>			2.75 31.5 <i>832 800</i>	43 1 <i>092</i>	19.5 <i>495</i>	17.5 <i>445</i>	43 1 <i>092</i>	14.5 <i>368</i>	
Carton weight: 93 LB   <i>37.65 KG</i> Carton volume: 24.25 FT ³   <i>0.68 MT</i> ³		RTA 00	1 per carton	CANADA	CHEINCULARD				
		List price							
	MVL13053	1944							
		OVERALL I W	OVERALL DIMENSIONS W D H		SEAT DIMENSIONS W D H		BACK DIMENSIONS W H		
Three Seat Sofa Jnit weight: 94 LB   42.7 KG			2.75 31.5 <i>832 800</i>	65 <i>1651</i>	19.5 <i>495</i>	17.5 <i>445</i>	65 <i>1651</i>	14.5 <i>368</i>	
Carton weight: 34 LB   <i>48.99 KG</i> Carton volume: 34.25 FT ³   <i>0.96 MT³</i>		RTA 00	1 per carton	CANADA	CHEINCLIARD				

officestogo.com | canadian

### T TAMI™

### TAMI





model MVL1617

model MVL1616

### STANDARD FEATURES

- Canadian made task chairs.
- Hinged back for enhanced comfort.
- Scuff resistant outer back shroud.
- MVL1617 is standard with height adjustable T-arms with self-skinned urethane (SSU) armcaps.
- Dual wheel carpet casters (C65) are standard.
- Can be upholstered in all Global grade 1 seating textiles with the exception of Luxhide (see page 138).
- Compliant with the emissions guidelines set by the GREENGUARD Environmental Institute.
- Limited Warranty (5-year exceptions apply see page 142).
- Weight capacity for this series is 300 lbs.

### CHAIR ADJUSTMENTS

- Seat depth adjustment.
- Pneumatic seat height adjustment.

### **OPTIONAL FEATURES**

• For hard surface flooring casters, please specify (C65R). Add \$21/set.

**SEATING** 

 Bantam is a durable, bleach cleanable (9:1) vinyl, but due to the stiff nature of the textile, this vinyl is prone to bunching and will not upholster as smoothly as other coverings in this series.

DESCRIPTION	MODEL# / FEATURES	1							
		List price							
	MVL1616	254							
		OVERA W	LL DIME D	NSIONS H	SEAT W	DIMENS	SIONS H	BACK DII W	MENSIONS H
Armless Task		in 18 <i>mm 457</i>	22 559	32 <i>813</i>	18 <i>457</i>	16 <i>406</i>	15.5-20.5 <i>394-521</i>	15.5 <i>394</i>	14 <i>356</i>
Unit weight: 18 LB   <i>8.2 KG</i> Carton weight: 21 LB   <i>9.53 KG</i> Carton volume: 3.6 FT ³   <i>0.1 MT</i> ³	Ergonomic features: C, E, M, N	RTA 2	courier	1 per carton	CANADA	CHEMOLAND			
		List price							
	MVL1617	356							
		OVERA W	OVERALL DIMENSIONS W D H		SEAT DIMENSIONS W D H			BACK DIMENSIONS W H	
Task w/Arms		in 22 <i>mm 559</i>	22 559	32 <i>813</i>	18 <i>457</i>	16 <i>406</i>	15.5-20.5 <i>394-521</i>	15.5 <i>394</i>	14 <i>356</i>
Unit weight: 24 LB   <i>10.9 KG</i> Carton weight: 27 LB   <i>12.25 KG</i> Carton volume: 4.6 FT ³   <i>0.13 M</i> T ³	Ergonomic features: C, E, H, M, N	RTA 2	courier	1 per carton	CANADA	CHEENCLIAND			
		List price							
	MVL2784	119							
		OVERA W	LL DIME D	NSIONS H	SEAT W	DIMENS	SIONS H	BACK DII W	MENSIONS H
Height Adjustable T-Arms - 1 pair Unit weight: 8 LB   <i>3.6 KG</i>		in 3 <i>mm 76</i>	10 <i>254</i>	12 <i>305</i>	-	-	-	-	-
Carton weight: 10 LB   4.54 KG Carton volume: 1.3 FT ³   $0.03 MT^3$		RTA00 1 pair per carton (pricing is for the pair, specifications are for one arm)							

model MVL6074

shown with fixed loop arms

model MVL6070HA

shown with 4D arms

TL

٠

### Multi-tilter chair

- Infinite position tilt lock.
- Tilt tension adjustment.
- Independent back and seat angle adjustment.
- Side activated sliding seat depth adjustment.
- Height adjustable lumbar support.
- Pneumatic seat height adjustment

### Weight sensing synchro-tilter chair

- Upright position tilt lock. - Tilt tension adjustment.
- Side activated sliding seat depth adjustment.
- Height adjustable lumbar support.
- Pneumatic seat height adjustment.

### · Height adjustable stool

- Task mechanism.
- Pneumatic seat height adjustment.
- Height adjustable lumbar support. - Height adjustable Chrome footrest.

### **OPTIONAL FEATURES**

- For optional polished aluminum base, please specify (A7). Add \$131.
- For hard surface flooring casters, please specify (C82R). Add \$21/set.

### ALTERNATE TEXTILE OPTIONS

· Graded-in textiles are available. No minimum quantities. Contact Customer Service for pricing.

 Weight capacity for this series is 300 lbs. DESCRIPTION **MODEL# / FEATURES** List price MVL6070 1008 with fixed loop arms **OVERALL DIMENSIONS** BACK DIMENSIONS SEAT DIMENSIONS w n w D н w н н IN 24.75 23 40.62 20 17.5-21 17.5-21.25 16 22 559 **High Mesh Back Multi-Tilter** мм 629 584 1032 508 445-533 445-540 406 Unit weight: 48.5 LB | 22 KG Carton weight: 59.5 LB | 26.99 KG Ergonomic features: ۹ RTA 2 1 per carton Carton volume: 10.5 FT3 | 0.29 MT3 A, B, C, D, E, F, G, M, N, S List price **MVL6070HA** 1066 with height adjustable arms **OVERALL DIMENSIONS** SEAT DIMENSIONS BACK DIMENSIONS D w D w н w н н IN 26 23 40 62 20 17.5-21 17.5-21.25 16 22 **High Mesh Back Multi-Tilter** мм 660 584 1032 508 445-533 445-540 406 559 Unit weight: 48.5 LB | 22 KG Carton weight: 59.5 LB | 26.99 KG Ergonomic features: CANADA 9 RTA 2 1 per carton Carton volume: 10.5 FT3 | 0.29 MT3 A, B, C, D, E, F, G, H, M, N, R, S 1 List price **MVL6070NA** 921 without arms **OVERALL DIMENSIONS** BACK DIMENSIONS SEAT DIMENSIONS w w D н D н w н 20 23 40.62 20 17.5-20 17.5-21.25 16 22 IN High Mesh Back Multi-Tilter мм 508 584 1032 508 445-508 445-540 406 559 Froonomic features: courie 9 RTA 2 1 per carton

A, B, C, D, E, F, G, M, N, S

STANDARD FEATURES

mechanism only

Shadow (D53)

wheel carpet casters.

cover with side band.

page 142).

models

· Designed and made in Canada, this ergonomic

• Work chairs are available with two different

for comfort and clean aesthetics.

task seating series features a tapered shape high

back for ample support and a molded seat foam

mechanism options: synchro-tilter or multi-tilter.

Height adjustable stools are available with task

Mesh back is available in six colours: Black (D55),

· Adjustable lumbar support is standard on all

· Black frame with a 5-prong, injection molded,

Models are available with fixed plastic loop

Seat can be upholstered in Luxhide bonded

fiberglass reinforced Black nylon base with dual

arms, height adjustable arms with sliding and rotating armcaps (4D), or without arms.

leather (various colours) or in all Global grade 1

· Compliant with the emissions guidelines set by the GREENGUARD Environmental Institute.

Limited Warranty (5-year exceptions apply - see

seating textiles (see page 138). Seat upholstered in vinyls (Bantam and Luxhide) will have a sewn

Blue (D51), Fog (D54), Navy (D52), Red (D50) and

Unit weight: 44 LB | 20 KG Carton weight: 55 LB | 24.95 KG Carton volume: 10.5 FT3 | 0.29 MT3

officestogo.com | canadian



# SEATING

SCRIPTION	MODEL# / FEATURES								
		List price							
	MVL6074 with fixed loop arms	911							
B									
I		OVERA W	LL DIME D	NSIONS H	SEAT W	T DIMENS D	IONS H	BACK DI W	MENSIONS H
		IN 24.75	23	39.87	20	17.5-20	17-20.75	16	22
<b>1 Mesh Back Weight Sensing Synchro-Tilter</b> weight: 43 LB   <i>19.5 KG</i>		мм 629	584	1013	508	445-508	432-527	406	559
on weight: 54 LB   <i>24.49 KG</i> on volume: 10.5 FT ³   <i>0.29 MT</i> ³	Ergonomic features: B, C, D, E, L, M, N	RTA 2	courier	1 per carton	CANADA	CASENCULARD			
		List price							
	MVL6074HA with height adjustable arms	969							
							10116		
T		OVERA W	LL DIME D	NSIONS H	SEAT W	T DIMENS D	IONS H	BACK DIN W	MENSIONS H
<b>1</b> 0		IN 26	23	39.87	20	17.5-20	17-20.75	16	22
Nesh Back Weight Sensing Synchro-Tilter weight: 43 LB   19.5 KG		мм 660	584	1013	508	445-508	432-527	406	559
n weight: 54 LB   <i>24.49 KG</i> n volume: 10.5 FT ³   <i>0.29 MT</i> ³	Ergonomic features: B, C, D, E, H, L, M, N, R	RTA 2	courier	1 per carton	CANADA	CREINCULARD			
		List price							
	MVL6074NA without arms	824							
		0		NOIDNO			10110		
		OVERA W	D	NSIONS H	SEA W	T DIMENS D	IONS H	BACK DI	MENSIONS H
		IN 20	23	39.87	20	17.5-20	17-20.75	16	22
Mesh Back Weight Sensing Synchro-Tilter weight: 38 LB   17.3 KG	_	мм 508	584	1013	508	445-508	432-527	406	559
on weight: 54 LB   <i>24.49 KG</i> on volume: 10.5 FT ³   <i>0.29 MT</i> ³	Ergonomic features: B, C, D, E, L, M, N	RTA 2	courier	1 per carton	CANADA	CHENICUMED			
		List price							
P	MVL6076 with fixed loop arms	1105							
	· _	OVERA		NSIONS	6F.47	r dimens	IONS		MENSIONS
		W	D	H	W	DINIENS	H	W	H
		N 24.75	24	50.75	20	17.75	25-35	16	22
h Back Height Adjustable Task Stool weight: 37.5 LB   <i>17 KG</i>	Francis for the second	мм 629	610	1289	508	451	635-889	406	559
on weight: 48.5 LB   <i>22 KG</i> on volume: 10.5 FT ³   <i>0.29 MT</i> ³	Ergonomic features: C, D, M, N	RTA 2	courier	1 per carton	CANADA	CHEENCLIMED			
		List price							
	MVL6076HA with height adjustable arms	1163							
		<b>OVFRA</b>		NSIONS	SFA	r DIMENS	IONS	BACK DI	MENSIONS
		W	D	Н	W	DINIENS	H	W	Н
h Back Height Adjustable Task Steel		in 26 <i>mm 660</i>	24 610	51 <i>1295</i>	20 <i>508</i>	17.75 <i>451</i>	25-35 <i>635-889</i>	16 <i>406</i>	21 <i>533</i>
H Back Height Adjustable Task Stool weight: 37.5 LB   <i>17 KG</i> on weight: 48.5 LB   <i>22 KG</i>	Ergonomic features:	MM UOU	b I U courier	1290		_	000-009	400	000
n volume: 10.5 FT ³   <i>0.29 MT</i> ³	C, D, H, M, N, R	RTA 2	<b>E</b>	1 per carton	CANADA	CHINA			
		List price							
	MVL6076NA without arms	1018							
1		<b>OVFRA</b>		NSIONS	SFA	r dimens	IONS	BACK DI	MENSIONS
		W	D	Н	W	DINIENS	H	W	Н
the Back Hoight Adjustable Teak Steel		in 20 <i>mm 508</i>	24 610	50.75 <i>1289</i>	20 <i>508</i>	17 <i>432</i>	25-35 <i>635-889</i>	16 <i>406</i>	22 559
sh Back Height Adjustable Task Stool		ΜΜ ΟΟΟ	010	1203		_	033-003	400	559
weight: 34 LB   <i>15.5 KG</i> on weight: 45 LB   <i>20.41 KG</i>	Ergonomic features:		courier		CANADA	CHENCUARD			

# SEATING

#### ULTRA





model MVL11730

model MVL11743

#### STANDARD FEATURES

- Canadian made tilter and guest chairs.
- Internal welded steel frame.
- Chrome fixed arms (except armless models) and base.
- Dual wheel carpet casters (C65) are standard (except guest chairs).
- Seating surfaces can be upholstered in Luxhide bonded leather, in various colours (see page 138).
- Compliant with the emissions guidelines set by the GREENGUARD Environmental Institute.
- Limited Warranty (5-year exceptions apply see page 142).
- Weight capacity for this series is 300 lbs.

#### CHAIR ADJUSTMENTS

• Center tilt with upright position tilt lock.

ULTRA® U

- Tilt tension adjustment.
- Pneumatic seat height adjustment.

#### **OPTIONAL FEATURES**

- For hard surface flooring casters, please specify (C65R). Add \$21/set.
- Optional removable upholstered armcaps are available for tilter models with arms, please order (MVL11733). For graded-in textile pricing, please contact Customer Service.

#### ALTERNATE TEXTILE OPTIONS

 Graded-in textiles are available. No minimum quantities. Contact Customer Service for pricing.

DESCRIPTION	MODEL# / FEATURES								
		List price							
	MVL11730	727							
		OVERA W	LL DIME D	NSIONS H	SEAT W	DIMENS D	SIONS H	BACK DIN W	MENSIONS H
Image: State of the state o		in 23.5 <i>mm 597</i>	24.5 <i>622</i>	40 1016	21 <i>533</i>	17.5 <i>445</i>	17.5-22.5 <i>445-572</i>	20 <i>508</i>	21 <i>533</i>
Unit weight: 32 LB   $14.5$ KG Carton weight: 44 LB   $19.96$ KG Carton volume: 11 FT ³   $0.31$ MT ³	Ergonomic features: A, B, C, M, N, S	RTA 1	courier	1 per carton	CANADA	CHEENCLAND			
		List price							
	MVL11732	654							
		OVERA W	LL DIME D	NSIONS H	SEAT W	DIMEN:	SIONS H	BACK DIN W	MENSIONS H
Armless High Back Tilter Unit weight: 28 LB   12.7 KG		in 21 <i>mm 533</i>	24.5 <i>622</i>	40 1016	21 <i>533</i>	17.5 <i>445</i>	17.5-22.5 <i>445-572</i>	20 <i>508</i>	21 <i>533</i>
Carton weight: 38 LB   <i>17.24 KG</i> Carton volume: 11 FT ³   <i>0.31 MT</i> ³	Ergonomic features: A, B, C, M, N, S	RTA 1	courier	1 per carton	CANADA	CREENCLARED			
		List price							
	MVL11733	56							
		OVERA W	LL DIME D	NSIONS H	SEAT W	DIMEN:	SIONS H	BACK DIN W	MENSIONS H
<b>Upholstered Armcaps - 1 pair</b> Unit weight: 0.25 LB   <i>0.1 KG</i>	For models with arms: MVL11730, MVL11734 and	in 5.5 <i>mm 140</i>	9.25 <i>235</i>	0.25 <i>6</i>	-	-	-	-	-
Carton weight: 0.75 LB   0.34 KG Carton volume: 0.2 FT ³   0.01 MT ³	MVL11742.	RTA 00	courier	1 per carton (pric	ing is for the pa	ir, specificat	ons are for one armo	cap) CANADA	CHEINCULLED
		List price							
	MVL11734	706							
		OVERA W	LL DIME D	NSIONS H	SEAT W	DIMEN: D	SIONS H	BACK DIN W	MENSIONS H
Com Back Tilter w/Arms Unit weight: 35 LB   <i>15.9 KG</i>		in 23.5 <i>mm 597</i>	24.5 <i>622</i>	38 <i>965</i>	21 <i>533</i>	17.5 <i>445</i>	17.5-22.5 <i>445-572</i>	20 <i>508</i>	19 <i>483</i>
Carton weight: 42 LB   19.05 KG Carton volume: 11 FT3   0.31 MT3	Ergonomic features: A, B, C, M, N, S	RTA 1	courier	1 per carton	CANADA	CHERICUARD			

# U ULTRA®

# SEATING

DESCRIPTION	MODEL# / FEATURES								
_		List price							
	MVL11735	640							
		OVERA W	LL DIME D	NSIONS H	SEAT W	DIMENS D	SIONS H	BACK DI W	MENSIONS H
G7 Armless Low Back Tilter Unit weight: 31 LB   <i>14.1 KG</i>		in 21 <i>mm 533</i>	24.5 <i>622</i>	38 <i>965</i>	21 <i>533</i>	17.5 <i>445</i>	17.5-22.5 <i>445-572</i>	20 <i>508</i>	19 <i>483</i>
Carton weight: 38 LB   <i>17.24 KG</i> Carton volume: 11 FT ³   <i>0.31 MT</i> ³	Ergonomic features: A, B, C, M, N, S	RTA 1	courier	1 per carton	CANADA	CHEENCLINED			
		List price							
	MVL11742	810							
Ä		OVERA W	LL DIME D	NSIONS H	SEAT W	DIMEN:	SIONS H	BACK DI W	MENSIONS H
Medium Back Guest Chair, Cantilever Base Unit weight: 32 LB   <i>14.5 KG</i>		IN 24.25 MM 616	25 <i>635</i>	35 <i>889</i>	21 <i>533</i>	17.5 <i>445</i>	18 <i>457</i>	21 <i>533</i>	17.5 <i>445</i>
Carton weight: 40 LB   <i>18.14 KG</i> Carton volume: 13.25 FT ³   <i>0.37 MT</i> ³	Ergonomic features: M, N	RTA 00		1 per carton	CANADA	CHEINCULLED			
		List price							
	MVL11743	696							
		OVERA W	LL DIME D	NSIONS H	SEAT W	DIMEN:	SIONS H	BACK DI W	MENSIONS H
Armless Medium Back Guest Chair, Cantilever Base Unit weight: 26 LB   11.8 KG		in 21 <i>mm 533</i>	24.75 <i>629</i>	35 <i>889</i>	21 <i>533</i>	17.5 <i>445</i>	18 <i>457</i>	21 <i>533</i>	17.5 <i>445</i>
Carton weight: 32 LB   <i>14.51 KG</i> Carton volume: 13.75 FT ³   <i>0.38 MT</i> ³	Ergonomic features: M, N	RTA 00		1 per carton	CANADA	CHENCULARD			

# SEATING

#### YOHO



model MVL2789

#### STANDARD FEATURES

- Canadian made task chairs.
- Thick cushion compound-curved back offers great lumbar support.
- Standard with height adjustable T-arms with durable self-skinned urethane (SSU) armcaps (except armless models).
- Dual wheel carpet casters (C65) are standard.
- Height adjustable chairs are equipped with an adjustable Chrome footrest.
- Seating surfaces can be upholstered in Luxhide bonded leather (various colours) or in all Global grade 1 seating textiles (see page 138).
- Compliant with the emissions guidelines set by the GREENGUARD Environmental Institute.
- Limited Warranty (5-year exceptions apply see page 142).
- Weight capacity for this series is 300 lbs.

#### CHAIR ADJUSTMENTS

- · Seat depth adjustment.
- · Pneumatic seat height adjustment.

#### **OPTIONAL FEATURES**

• For hard surface flooring casters, please specify (C65R). Add \$21/set.

ҮОНО™ Ү

 Bantam is a durable, bleach cleanable (9:1) vinyl, but due to the stiff nature of the textile, this vinyl is prone to bunching and will not upholster as smoothly as other coverings in this series.

		0		for this series is					
ESCRIPTION	MODEL# / FEATURES								
	NU (10770	List price							
	MVL2778 Luxhide bonded leather or fabric	606							
		OVERA W	LL DIME D	NSIONS H	SEAT W	DIMENS D	SIONS H	BACK DI W	MENSIONS H
dium Back Task w/Arms weight: 32 LB   <i>14.5 KG</i>		in 24.5 <i>mm 622</i>	24.5 <i>622</i>	38 <i>965</i>	19 <i>483</i>	16 <i>406</i>	16.5-21.5 <i>419-546</i>	18 <i>457</i>	19 <i>483</i>
on weight: 38 LB   <i>17.24 KG</i> on volume: 5.5 FT ³   <i>0.15 MT</i> ³	Ergonomic features: C, E, H, M, N	RTA 2	courier	1 per carton	CANADA	CHEINCLIMED			
		List price							
	MVL2779 Luxhide bonded leather or fabric	502							
		OVERA W	LL DIME D	NSIONS H	SEAT W	DIMENS D	SIONS H	BACK DI W	MENSIONS H
dium Back Armless Task t weight: 23 LB   <i>10.5 KG</i>		in 19 <i>mm 483</i>	24.5 <i>622</i>	38 <i>965</i>	19 <i>483</i>	16.5 <i>406</i>	16.5-21.5 <i>419-546</i>	18 <i>457</i>	19 <i>483</i>
ton weight: 29 LB   <i>13.15 KG</i> ton volume: 5.5 FT ³   <i>0.15 MT</i> ³	Ergonomic features: C, E, M, N	RTA 2	courier	1 per carton	CANADA				
		List price							
	MVL2786 Luxhide bonded leather or fabric	388							
all a		OVERA W	LL DIME D	NSIONS H	SEAT W	DIMENS D	SIONS H	BACK DI W	MENSIONS H
<b>v Back Armless Task</b> t weight: 23 LB   <i>10.5 KG</i>		in 19 <i>mm 483</i>	24 610	34 864	19 <i>483</i>	16.5 <i>419</i>	16-21 <i>406-533</i>	17.5 <i>445</i>	16 <i>406</i>
ton weight: 28 LB   <i>12.7 KG</i> ton volume: 4.7 FT ³   <i>0.13 MT³</i>	Ergonomic features: C, E, M, N	RTA 2	courier	1 per carton	CANADA	CREENCUARD			
		List price							
	MVL2789 Luxhide bonded leather or fabric	510							
		OVERA W	LL DIME D	NSIONS H	SEAT W	T DIMENS D	SIONS H	BACK DI W	MENSIONS H
<b>w Back Task w/Arms</b> t weight: 29 LB   <i>13.2 KG</i>		in 24 <i>mm 610</i>	24 610	34 864	19 <i>483</i>	16.5 <i>419</i>	16-21 <i>406-533</i>	17.5 <i>445</i>	16 <i>406</i>
ton weight: 34 LB   <i>15.42 KG</i> ton volume: 4.7 FT ³   <i>0.13 MT³</i>	Ergonomic features: C, E, H, M, N	RTA 2	courier	1 per carton	CANADA	CHERCUARD			

# Y YOHO[™]

DESCRIPTION

# SEATING MODEL# / FEATURES List price MVL2796 602 Luxhide bonded leather or fabric 602 OVERALL DIMENSIONS SEAT DIMENSIONS H BACK DIMENSIONS H W D H W D H M H Image: Non-State 19 24 44 19 165 23:5:33.5 17.5 16

		OVERA W	LL DIME D	NSIONS H	SEAT W	DIMENS	SIONS H	BACK DIN W	MENSIONS H
G ow Back Armless Height Adjustable Task Stool Init weight: 40 LB   <i>18.2 KG</i>		in 19 <i>mm 483</i>	24 610	44 1118	19 <i>483</i>	16.5 <i>419</i>	23.5-33.5 <i>597-851</i>	17.5 <i>445</i>	16 <i>406</i>
rton weight: 45 LB   <i>20.41 KG</i> rton volume: 7 FT ³   <i>0.19 MT³</i>	Ergonomic features: C, E, M, N	RTA 2	courier	1 per carton	CANADA	CASSINGUARD			
$\overline{\Sigma}$		List price							
	MVL2799 Luxhide bonded leather or fabric	723							
		OVERA W	LL DIME D	NSIONS H	SEAT W	DIMENS D	SIONS H	BACK DIN W	MENSIONS H
G7 w Back Height Adjustable Task Stool w/Arms it weight: 46 LB   <i>20.9 KG</i>		in 24 <i>mm 610</i>	24 610	44 1118	19 <i>483</i>	16.5 <i>419</i>	23.5-33.5 <i>597-851</i>	17.5 <i>445</i>	16 <i>406</i>
rton weight: 50 LB   <i>22.68 KG</i> rton volume: 7 FT ³   <i>0.19 MT³</i>	Ergonomic features: C, E, H, M, N	RTA 2	courier	1 per carton	CANADA	CHENCUARD			
		List price							
	MVL2784	119							
		OVERA W	LL DIME D	NSIONS H	SEAT W	DIMENS	SIONS H	BACK DIN W	MENSIONS H
eight Adjustable T-Arms - 1 pair		in 3 <i>mm 76</i>	10 <i>254</i>	12 <i>305</i>	-	-	-	-	-
nit weight: 8 LB   <i>3.6 KG</i> Irton weight: 10 LB   <i>4.54 KG</i> Irton volume: 1.3 FT ³   <i>0.03 MT</i> ³		RTA 00	courier	1 pair per carto	n (pricing is for	the pair, sp	ecifications are fo	r one arm)	



# SEATING

#### ZIM



model OTG11351AB

model OTG11351AG shown with adjustable headrest

#### STANDARD FEATURES

- High back synchro-tilter chair with wraparound mesh design.
- Standard with height adjustable T arms with self-skinned urethane (SSU) armcaps.
- Available in Black polyester fabric seat with mesh back in Black (B) or Grey (G).
- Black base with dual wheel carpet casters (C1) is standard.
- Optional adjustable headrest OTG11352: tilts and moves up and down to fit comfortably into the curve of the neck. Coat hanger is included with the headrest. Two sets of screws are included to install the headrest with or without the coat hanger.
- Compliant with the emissions guidelines set by the GREENGUARD Environmental Institute.
- Limited Warranty (2-year exceptions apply see page 142).
- Weight capacity for this series is 300 lbs.

#### CHAIR ADJUSTMENTS

- Synchro tilt with multi position tilt lock.
- Automatic tilt tension adjustment.
- Seat depth adjustment.
- Pneumatic seat height adjustment.

#### **OPTIONAL FEATURES**

• Hard surface flooring casters (**C9R**) can be purchased separately. Add \$96/set.

		<ul> <li>vveight</li> </ul>	capacity	for this series is	300 Ibs.				
DESCRIPTION	MODEL# / FEATURES								
		List price							
т	OTG11351AB Black mesh back	540							
T I		OVERA W	LL DIME D	NSIONS H	SEAT W	DIMEN: D	SIONS H	BACK DII W	MENSIONS H
High Back Weight Sensing Synchro-Tilter		in 26 <i>mm 660</i>	24.5 <i>622</i>	43 1 <i>092</i>	19.5 <i>495</i>	18 <i>457</i>	18.5-22.5 <i>470-572</i>	18 <i>457</i>	22.5 <i>572</i>
Unit weight: 37.5 LB   <i>17 KG</i> Carton weight: 44 LB   <i>19.96 KG</i> Carton volume: 5.75 FT ³   <i>0.16 MT</i> ³	Ergonomic features: B, C, E, H, L, M, N	RTA 8	courier	1 per carton		CREINCUARD			
		List price							
TT	OTG11351AG Grey mesh back	540							
T I		OVERA W	LL DIME D	INSIONS H	SEAT W	DIMEN	SIONS H	BACK DII W	MENSIONS H
High Back Weight Sensing Synchro-Tilter		in 26 <i>mm 660</i>	24.5 <i>622</i>	43 1 <i>092</i>	19.5 <i>495</i>	18 <i>457</i>	18.5-22.5 <i>470-572</i>	18 <i>457</i>	22.5 <i>572</i>
Jnit weight: 37.5 LB   <i>17 KG</i> Jarton weight: 44 LB   <i>19.96 KG</i> Jarton volume: 5.75 FT3   <i>0.16 MT</i> 3	Ergonomic features: B, C, E, H, L, M, N	RTA 8	courier	1 per carton		CHEFROLIND			
		List price							
	OTG11352	83							
P		OVERA W	LL DIME D	INSIONS H	SEAT W	DIMEN: D	SIONS H	BACK DII W	MENSIONS H
Adjustable Headrest w/Coat Hanger Unit weight: 2.2 LB   1 KG	Easily attaches to chairs OTG11351AB or OTG11351AG.	ы 16.5 мм 419	7.5 191	9.25 <i>235</i>	-	-	-	-	-
Carton weight: 3.7 LB   1.68 KG			courier			CASENCLIARD			

ZIM[™] Z



Ionic Benching Lite-Lift II Newland series OTG Panels Pashley

# **Desks&Tables**

Ionic benching	110
Lift-Lift II tables	117
Newland	79
Newland privacy panels	106
Newland quick assembly height adjustable tables	108
OTG panels	114
Pashley	116



#### **GENERAL INFORMATION**

- Newland combines classic design, quality and value.
- A modular thermally fused laminate desking line that is sure to become your go-to for quick, functional and practical workplace solutions.
- Newland supports a wide range of workspace applications, including private
  offices, open plan, meeting and training spaces that will stand the test of time.
- Easy to plan with.
- Ease of assembly built into design with metal-to-metal connectors.
- Thermally fused laminate surfaces with 2mm thick edgeband.
- 10 finishes to choose from.
- 1" thick worksurfaces.
- · All drawers are equipped with ball bearing over-travel slides.
- File drawers accommodate letter or legal size filing.
- Silver finish handles and locks.
- Grommets are standard on select models as reflected in the price list lineart.
- Wire access standard on hutches.
- Canadian made and backed by Global's Lifetime Warranty.
- GREENGUARD certified.

#### **GENERAL CONSTRUCTION**

- All components are made from 45 lb. density particle board covered with thermally fused laminate on both sides.
- Interlocking cam lock connectors.
- Leveling glides are standard on all floor units.
- Locks are standard on pedestals, storage cabinets and lateral files, and have removable cores.
- Key locks are random and cannot be specified.
- All file drawers and box drawers have ball bearing over-travel slides to provide full access to drawer interiors.
- Top box drawers include one pencil tray.

#### LAMINATE FINISHES

- ACJ Absolute Acajou
- ASN Asian Night
- DES Dark Espresso
- DWT Designer White
- NBL Noce Biondo
- NGL Noce Grigio
- NEL Noce Leggero
- NML Noce Medio
- WHC White Chocolate
- WCR Winter Cherry

#### **FINISHES - METAL LEGS**

- Available in the following Sandtex finishes:
  - TBL Black
  - TDW Designer White
  - TTU Tungsten

#### TACKBOARD COLORS

- Tackboards are available to fit 66" and 72" wide hutches.
- Lola fabric is standard and is available in the following colors: Blue Mist (LL14) Medium Taupe (LL11)

Sandstone (LL38)

Spray (LL35)

Caramel Cream (LL12) Cinder (LL37) Granite (LL36)

#### TABLE DESK/RETURNS WITH 2" SQUARE METAL H-LEGS

- Rectangular table desks include two 28.5" high H-legs.
- Nominal 30"D table desks are 29.7"D actual.
- Returns include one 28.5" high H-leg.
- H-legs are available in Black (TBL), Designer White (TDW) or Tungsten (TTU).
- Returns are non-handed and can be used for left or right hand applications.
- All table desks include 4"H underside stability panel for structural integrity, recessed from approach side: 5.1" for 24"D table desks, and 5.3" for for 30"D table desks. Stability panel is interchangeable with table desk modesty ordered separately.
- 24"D table desks will not accommodate NLMP232BBF or NL23BBF pedestals; use NLMP23BF with 24"D table desks.
- Underside clearance for keyboard mechanisms: 23.4" per 30"D table desks
  - 17.9" per 24"D table desks

#### **RETURNS WITH LAMINATE GABLES**

- All gables are reversible for left or right hand applications.
- Full modesty panels are standard.

#### HUTCHES

- Hutches are available in 36", 66" and 72" widths. All hutches are 15" deep.
- Hutches are shipped ready to assemble.
- 66" and 72" hutches have a 20" height clearance between the worksurface and the underside of the hutch shelf.
- 36" hutch comes with two shelves. The lower shelf is height adjustable.
- Laminate door kits are available for the 36", 66" and 72" wide hutches. Laminate doors are  $^{11}\!\!\!/_{16}$ " thick.
- Doors for 72" and 66" hutches come in a package of two doors, and accommodate either the left side or right side of the hutch. For full closure, two door kits are required, for a total of four doors.
- Hutches can be mounted onto credenza units without mechanical fasteners. Two-sided tape is provided to secure hutch to the surface it is sitting on.
- Hutches come standard with one grommet and a full-length 1" wire access strip for cable management.

#### STORAGE UNITS (FREESTANDING VS. UNDER WORKSURFACE)

- One set of front-to-back file bars included per file drawer.
- All 24" deep lateral files come with interlock mechanisms. All 24"D lateral files and storage units come standard with tops and are designed to be freestanding.
- All 23" deep lateral files and storage units are designed for use underneath worksurfaces and are not intended to be used as freestanding pieces.
- All mobile pedestals include counterweight.

#### **MODESTY PANELS**

- Modesty panels are available as an add-on component for table desks with H-leg. Modesty panels are recessed 5.1" for 24"D table desks, and 5.3" for for 30"D table desks; 12" high with 16.6" clearance from the floor. Please see individual models for specific codes.
- Full modesty panels are standard on bow front desks, rectangular desks, credenzas, returns with laminate gable and bridges.
- Modesty panel is recessed for knee space on front: Bow front desk - 6.5" recess on ends, 12.5 " at center 30" deep desk - 5.6" recess 36" deep desk - 6.5" recess
- "D" islands and rectangular islands with square post include 12" high modesty with 16.6" clearance from the floor. Please see individual models for specific codes.
- Modesty panel is flush (no recess) for credenzas, returns and bridges.

#### WORKSURFACES WITH 2" SQUARE POST LEGS

- "D" and Rectangular Islands are standard with a single post leg, end gable and 12" high modesty panel.
- Post legs are 2" square and are available in Black (TBL), Designer White (TDW) or Tungsten (TTU).
- Worksurface tops are predrilled with threaded steel inserts to connect legs with Truss head screws.

#### HANDLES

- · Handles are standard on all storage cabinets and pedestals.
- Silver rectangular handle is standard.
- Handles available separately for use with Zira series; can be field exchanged with any standard Zira handle.

#### LOCKS

• Key numbers range from #401-440. Locks are randomly installed at the factory. Key alike or preferred number assignment are not available.

#### GROMMETS

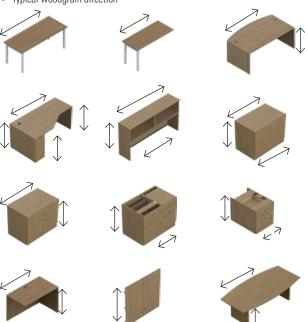
- Grommets are standard where shown in this price list lineart. For location and number of grommets, see price list specifications on individual components.
- Grommet locations are predetermined and  $\underline{cannot}$  be specified.
- Gommets may be removed upon request. Please specify (**RSG**) for no grommet option. **Add \$53**. The no grommet option requires an extended lead time.

#### POWER BLOCK OPTIONS

 Refer to page 123 for power and data for options to deliver desktop power and/or USB charging ports

#### LAMINATES WITH WOODGRAIN

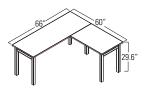
• Typical woodgrain direction



#### ASSEMBLY

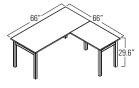
- Pedestals, lateral files and storage cabinets are shipped fully assembled.
- All other components require some assembly, metal-to-metal fasteners where applicable.

NLP223: "L" Shape Suite*



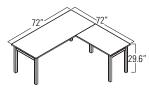
Package Contents	Model Number	Quantity	List Price	Package Price
Table Desk	NL6624DHL	1	\$755	\$1147
Return	NL3624RHL	1	\$392	
Carton weight: 165.7 LB   <i>75.16 KG</i>				
Carton volume: 16.8 FT ³   0.47 MT ³				

NLP222: "L" Shape Suite*



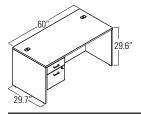
Package Contents	Model Number	Quantity	List Price	Package Price
Table Desk	NL6630DHL	1	\$780	\$1172
Return	NL3624RHL	1	\$392	
Carton weight: 179.5 LB   <i>81.42 KG</i>				
Carton volume: 16.9 FT ³   <i>0.47 MT</i> ³				

#### NLP224: "L" Shape Suite*



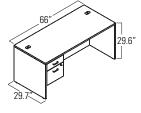
Package Contents	Model Number	Quantity	List Price	Package Price
Table Desk	NL7230DHL	1	\$798	\$1200
Return	NL4224RHL	1	\$402	
Carton weight: 189.1 LB   <i>85.77 KG</i>				
Carton volume: 17.5 FT ³   0.49 MT ³				

#### NLP111: 60" x 30" Single Pedestal Desk*



Model Number	Quantity	List Price	Package Price
NL6030D	1	\$686	\$1203
NL23HBF	1	\$517	
	NL6030D	NL6030D 1	NL6030D 1 <b>\$686</b>

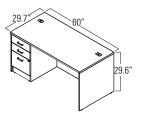
NLP516: 66" x 30" Single Pedestal Desk*



Package Contents	Model Number	Quantity	List Price	Package Price
Rectangular Desk	NL6630D	1	\$703	\$1220
Hanging Box/File Pedestal	NL23HBF	1	\$517	
Carton weight: 196 LB   <i>88.9 KG</i>				
Carton volume: 11.25 FT ³   0.31 MT ³				

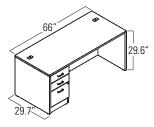
 $\ensuremath{^*}\xspace$  Can be assembled for left or right hand applications

NLP232: 60" x 30" Single Pedestal Desk*



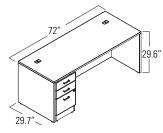
Package Contents	Model Number	Quantity	List Price	Package Price
Rectangular Desk	NL6030D	1	\$686	\$1414
Box/Box/File Pedestal	NL23BBF	1	\$728	
Carton weight: 213 LB   <i>96.62 KG</i> Carton volume: 13.75 FT ³   <i>0.38 MT</i> ³				

NLP517: 66" x 30" Single Pedestal Desk*



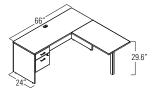
Package Contents	Model Number	Quantity	List Price	Package Price
Rectangular Desk	NL6630D	1	\$703	\$1431
Box/Box/File Pedestal	NL23BBF	1	\$728	
Carton weight: 222 LB   100.7 KG				
Carton volume: 14.25 FT ³   0.4 MT ³				

#### NLP418: 72" x 30" Single Pedestal Desk*



Package Contents	Model Number	Quantity	List Price	Package Price
Rectangular Desk	NL7230D	1	\$739	\$1467
Box/Box/File Pedestal	NL23BBF	1	\$728	
Carton weight: 230 LB   <i>104.33 KG</i> Carton volume: 14.75 FT ³   <i>0.41 MT</i> ³				

#### NLP113: "L" Shape 66" x 66"*



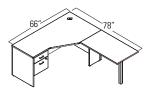
Package Contents	Model Number	Quantity	List Price	Package Price
Credenza - Rectangular	NL6624C	1	\$654	\$1522
Rectangular Island w/Square Post	NL4224RIS	1	\$351	
Hanging Box/File Pedestal	NL23HBF	1	\$517	
Carton weight: 217.8 LB   <i>98.79 KG</i>				
Carton volume: 15.65 FT ³   0.44 MT ³				

#### NLP110: 66" x 30" Double Pedestal Desk

	Package Contents	Model Number	Quantity	List Price	Package Price
29.6"	Rectangular Desk	NL6630D	1	\$703	\$1737
	Hanging Box/File Pedestal	NL23HBF	2	\$517	
	Carton weight: 250 LB   <i>113.4 KG</i> Carton volume: 16.5 FT³   <i>0.46 MT</i> ³				

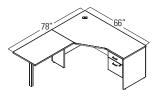


NLP115R: "L" Shape 66" x 78"



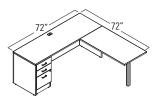
Package Contents	Model Number	Quantity	List Price	Package Price
Extended Corner Credenza - RIGHT	NL6636CER	1	\$886	\$1754
Rectangular Island w/Square Post	NL4224RIS	1	\$351	
Hanging Box/File Pedestal	NL23HBF	1	\$517	
Carton weight: 246.8 LB   <i>111.95 KG</i>				
Carton volume: 16.95 FT ³   0.47 MT ³				

NLP115L: "L" Shape 78" x 66"



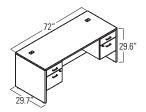
Package Contents	Model Number	Quantity	List Price	Package Price
Extended Corner Credenza - LEFT	NL6636CEL	1	\$886	\$1754
Rectangular Island w/Square Post	NL4224RIS	1	\$351	
Hanging Box/File Pedestal	NL23HBF	1	\$517	
Carton weight: 246.8 LB   <i>111.95 KG</i> Carton volume: 16.95 FT ³   <i>0.47 MT</i> ³				

NLP114 - "L" Shape 72" x 72"*



Package Contents	Model Number	Quantity	List Price	Package Price
Credenza - Rectangular	NL7224C	1	\$672	\$1768
Rectangular Island w/Square Post	NL4824RIS	1	\$368	
Box/Box/File Pedestal	NL23BBF	1	\$728	
Carton weight: 253.8 LB   <i>115.12 KG</i> Carton volume: 18.95 FT ³   <i>0.53 MT</i> ³				

NLP518: 72" x 30" Double Pedestal Desk



Package Contents	Model Number	Quantity	List Price	Package Price
Rectangular Desk	NL7230D	1	\$739	\$1773
Hanging Box/File Pedestal	NL23HBF	2	\$517	
Carton weight: 258 LB   <i>117.03 KG</i> Carton volume: 17 FT ³   <i>0.48 MT³</i>				

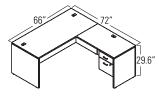
NLP524: "L" Shape Desk*

60"	72"	
Y		29.6″

Package Contents	Model Number	Quantity	List Price	Package Price
Rectangular Desk	NL6030D	1	\$686	\$1783
Return	NL4224R	1	\$580	
Hanging Box/File Pedestal	NL23HBF	1	\$517	
Carton weight: 263 LB   <i>119.29 KG</i> Carton volume: 13.85 FT ³   <i>0.39 MT</i> ³				

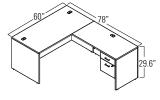
# N NEWLAND[™] - PACKAGES

NLP520: "L" Shape Desk*



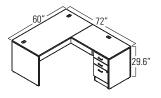
Package Contents	Model Number	Quantity	List Price	Package Price
Rectangular Desk	NL6630D	1	\$703	\$1800
Return	NL4224R	1	\$580	
Hanging Box/File Pedestal	NL23HBF	1	\$517	
Carton weight: 272 LB   123.38 KG				
Carton volume: 14.35 FT ³   0.4 MT ³				

NLP107: "L" Shape Desk*



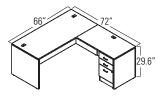
Package Contents	Model Number	Quantity	List Price	Package Price
Rectangular Desk	NL6030D	1	\$686	\$1819
Return	NL4824R	1	\$616	
Hanging Box/File Pedestal	NL23HBF	1	\$517	
Carton weight: 271 LB   <i>122.92 KG</i> Carton volume: 14.15 FT ³   <i>0.4 MT</i> ³				

NLP525: "L" Shape Desk*



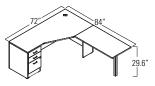
Package Contents	Model Number	Quantity	List Price	Package Price
Rectangular Desk	NL6030D	1	\$686	\$1994
Return	NL4224R	1	\$580	
Box/Box/File Pedestal	NL23BBF	1	\$728	
Carton weight: 289 LB   <i>131.09 KG</i> Carton volume: 16.85 FT ³   <i>0.47 MT</i> ³				

NLP521: "L" Shape Desk*



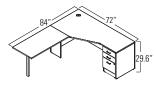
Package Contents	Model Number	Quantity	List Price	Package Price
Rectangular Desk	NL6630D	1	\$703	\$2011
Return	NL4224R	1	\$580	
Box/Box/File Pedestal	NL23BBF	1	\$728	
Carton weight: 298 LB   135.17 KG				
Carton volume: 17.35 FT ³   0.49 MT ³				

NLP116R - "L" Shape 72" x 84"



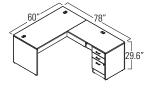
Package Contents	Model Number	Quantity	List Price	Package Price
Extended Corner Credenza - RIGHT	NL7236CER	1	\$939	\$2035
Rectangular Island w/Square Post	NL4824RIS	1	\$368	
Box/Box/File Pedestal	NL23BBF	1	\$728	
Carton weight: 283.8 LB   <i>128.73 KG</i> Carton volume: 19.95 FT³   <i>0.56 MT</i> ³				

NLP116L: "L" Shape 84" x 72"



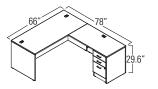
Package Contents	Model Number	Quantity	List Price	Package Price
Extended Corner Credenza - LEFT	NL7236CEL	1	\$939	\$2035
Rectangular Island w/Square Post	NL4824RIS	1	\$368	
Box/Box/File Pedestal	NL23BBF	1	\$728	
Carton weight: 283.8 LB   <i>128.73 KG</i> Carton volume: 19.95 FT3   <i>0.56 MT</i> 3				

NLP515: "L" Shape Desk*



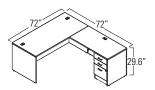
Package Contents	Model Number	Quantity	List Price	Package Price
Rectangular Desk	NL6030D	1	\$686	\$2030
Return	NL4824R	1	\$616	
Box/Box/File Pedestal	NL23BBF	1	\$728	
Carton weight: 297 LB   <i>134.72 KG</i> Carton volume: 17.15 FT3   <i>0.48 MT3</i>				

NLP108: "L" Shape Desk*



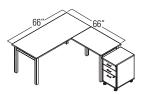
Package Contents	Model Number	Quantity	List Price	Package Price
Rectangular Desk	NL6630D	1	\$703	\$2047
Return	NL4824R	1	\$616	
Box/Box/File Pedestal	NL23BBF	1	\$728	
Carton weight: 306 LB   <i>138.8 KG</i>				
Carton volume: 17.65 FT ³   0.49 MT ³				

NLP403: "L" Shape Desk*



Package Contents	Model Number	Quantity	List Price	Package Price
Rectangular Desk	NL7230D	1	\$739	\$2047
Return	NL4224R	1	\$580	
Box/Box/File Pedestal	NL23BBF	1	\$728	
Carton weight: 306 LB   <i>138.8 KG</i> Carton volume: 17.85 FT³   <i>0.5 MT</i> ³				

NLP315: "L" Shape Desk 66" x 66"*

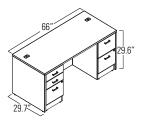


Package Contents	Model Number	Quantity	List Price	Package Price
Table Desk	NL6630DHL	1	\$780	\$2097
Return	NL3624RHL	1	\$392	
Mobile Box/Box/File Pedestal	NLMP23BBF	1	\$925	
Carton weight: 272.5 LB   <i>123.6 KG</i>				
Carton volume: 25.15 FT ³   0.71 MT ³				

 $\ensuremath{^*}\xspace$  Can be assembled for left or right hand applications

# N NEWLAND[™] - PACKAGES

NLP109 - 66" x 30" Double Pedestal Desk

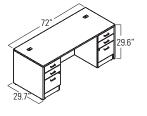


Package Contents	Model Number	Quantity	List Price	Package Price
Rectangular Desk	NL6630D	1	\$703	\$2194
Box/Box/File Pedestal	NL23BBF	1	\$728	
File/File Pedestal	NL23FF	1	\$763	

Box/box/file and file/file pedestal positions are reversible

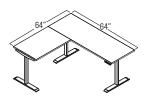
Carton weight: 300 LB | *136.08 KG* Carton volume: 22.5 FT³ | *0.63 MT*³

#### NLP519: 72" x 30" Double Pedestal Desk*



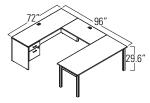
Package Price
\$2195

NLP413: "L" Shaped Desk - 3-Stage Height Adjustable Table*



Package Contents	Model Number	Quantity	List Price	Package Price
Rectangular Top	NL6429HAT	1	\$317	\$2230
3-Stage Height Adjustable Base	MLIR30B	1	\$1049	
Return Top	NL3523RHT	1	\$218	
3-Stage Height Adjustable Return Bas	e MLIR30R	1	\$646	
Carton weight: 212.5 LB   <i>96.39 KG</i> Carton volume: 9.8 FT ³   <i>0.27 MT</i> ³				

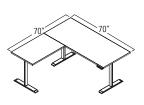
NLP228: "U" Shaped Suite*



Package Contents	Model Number	Quantity	List Price	Package Price
Table Desk	NL7230DHL	1	\$798	\$2251
Bridge Top	NL4224B	1	\$264	
Credenza - Rectangular	NL7224C	1	\$672	
Hanging Box/File Pedestal	NL23HBF	1	\$517	
Carton weight: 337.5 LB   <i>153.09 KG</i> Carton volume: 22.65 FT ³   <i>0.64 MT</i> ³				

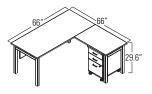


NLP414: "L" Shaped Desk - 3-Stage Height Adjustable Table*



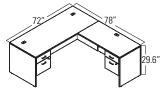
Package Contents	Model Number	Quantity	List Price	Package Price
Rectangular Top	NL7029HAT	1	\$334	\$2265
3-Stage Height Adjustable Base	MLIR30B	1	\$1049	
Return Top	NL4123RHT	1	\$236	
3-Stage Height Adjustable Return Base	MLIR30R	1	\$646	
Carton weight: 221.5 LB   100.47 KG				
Carton volume: 10.3 FT ³   0.29 MT ³				

NLP231: "L" Shape Suite*



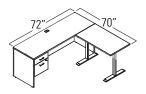
Package Contents	Model Number	Quantity	List Price	Package Price
Table Desk	NL6630DHL	1	\$780	\$2343
Return	NL3624RHL	1	\$392	
Box/Box/File Mobile Pedestal	NLMP23BBF	1	\$925	
Modesty Panel for Table Desk	NL6612MPT	1	\$246	
Carton weight: 288.5 LB   <i>130.86 KG</i> Carton volume: 25.85 FT ³   <i>0.73 MT</i> ³				

NLP522: "L" Shape Desk*



	Package Contents	Model Number	Quantity	List Price	Package Price
	Rectangular Desk	NL7230D	1	\$739	\$2389
,	Return	NL4824R	1	\$616	
	Hanging Box/File Pedestal	NL23HBF	2	\$517	
	Carton weight: 342 LB   <i>155.13 KG</i> Carton volume: 20.4 FT ³   <i>0.57 MT³</i>				

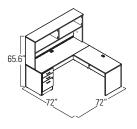
NLP404: "L" Shaped Desk - 3-Stage Height Adjustable Table*



Package Contents	Model Number	Quantity	List Price	Package Price
Rectangular Top	NL4623HAT	1	\$264	\$2502
3-Stage Height Adjustable Base	MLIR30B	1	\$1049	
Credenza - Rectangular	NL7224C	1	\$672	
Hanging Box/File Pedestal	NL23HBF	2	\$517	
Carton weight: 287.2 LB   <i>130.27 KG</i>				
Carton volume: 16.35 FT ³   <i>0.46 MT³</i>				

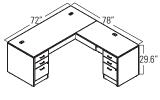
 $\ensuremath{^*}\xspace$  Can be assembled for left or right hand applications

NLP424: Supervisor Suite w/Rectangular Credenza*



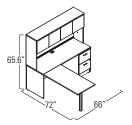
Package Contents	Model Number	Quantity	List Price	Package Price
Return	NL4824R	1	\$616	\$2779
Credenza - Rectangular	NL7224C	1	\$672	
Box/Box/File Pedestal	NL23BBF	1	\$728	
Hutch - 72"	NL71HO	1	\$763	
Carton weight: 432 LB   <i>195.95 KG</i>				
Carton volume: 25.25 FT ³   0.71 MT ³				

NLP523: "L" Shape Desk*



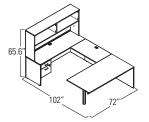
	Package Contents	Model Number	Quantity	List Price	Package Price
	Rectangular Desk	NL7230D	1	\$739	\$2811
	Return	NL4824R	1	\$616	
"	Box/Box/File Pedestal	NL23BBF	2	\$728	
	Carton weight: 394 LB   <i>178.72 KG</i> Carton volume: 26.4 FT ³   <i>0.74 MT</i> ³				

NLP724: Management "L" Suite*



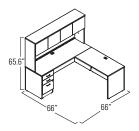
Package Contents	Model Number	Quantity	List Price	Package Price
Rectangular Island w/Square Post	NL4824RIS	1	\$368	\$2858
Credenza - Rectangular	NL6624C	1	\$654	
Laminate Doors - set of 2	NL32DRL	2	\$176	
Hutch - 66"	NL65HO	1	\$721	
File/File Pedestal	NL23FF	1	\$763	
Carton weight: 409 LB   <i>185.52 KG</i> Carton volume: 28.6 FT ³   <i>0.8 MT³</i>				

NLP331: "U" Shaped Suite*



Package Contents	Model Number	Quantity	List Price	Package Price
Rectangular Island w/Square Post	NL7236RMS	1	\$657	\$2996
Bridge	NL4224FB	1	\$387	
Credenza - Rectangular	NL7224C	1	\$672	
Hutch - 72"	NL71HO	1	\$763	
Hanging Box/File Pedestal	NL23HBF	1	\$517	
Carton weight: 521.8 LB   <i>236.68 KG</i>				
Carton volume: 28.95 FT ³   0.81 MT ³				

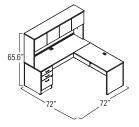
#### NLP408: "L" Shaped Suite 66" x 66"*



Package Contents	Model Number	Quantity	List Price	Package Price
Rectangular Desk	NL6630D	1	\$703	\$3049
Return	NL3624R	1	\$545	
Laminate Doors - set of 2	NL32DRL	2	\$176	
Hutch - 66"	NL65HO	1	\$721	
Box/Box/File Pedestal	NL23BBF	1	\$728	
Carton weight: 453   B   205 48 KG				

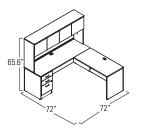
Carton weight: 453 LB | *205.48 KG* Carton volume: 26.9 FT³ | *0.76 MT³* 

#### NLP116: "L" Shaped Suite 72" x 72"*



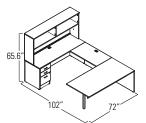
Package Contents	Model Number	Quantity	List Price	Package Price
Return	NL4824R	1	\$616	\$3159
Credenza - Rectangular	NL7224C	1	\$672	
Laminate Doors - set of 2	NL35DRL	2	\$190	
Hutch - 72"	NL71HO	1	\$763	
Box/Box/File Pedestal	NL23BBF	1	\$728	
Carton weight: 462 LB   <i>209.56 KG</i>				
Carton volume: 28.65 FT ³   0.81 MT ³				

NLP420: "L" Shaped Suite 72" x 72"*



Package Contents	Model Number	Quantity	List Price	Package Price
Rectangular Desk	NL7230D	1	\$739	\$3190
Return	NL4224R	1	\$580	
Hutch - 72"	NL71HO	1	\$763	
Laminate Doors - set of 2	NL35DRL	2	\$190	
Box/Box/File Pedestal	NL23BBF	1	\$728	
Carton weight: 479 LB   <i>217.27 KG</i>				
Carton volume: 28.75 FT ³   0.81 MT ³				

#### NLP421: Management Suite - Rectangular Island*



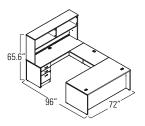
Package Contents	Model Number	Quantity	List Price	Package Price
Rectangular Island w/Square Post	NL7236RMS	1	\$657	\$3207
Bridge	NL4224FB	1	\$387	
Credenza - Rectangular	NL7224C	1	\$672	
Hutch - 72"	NL71HO	1	\$763	
Box/Box/File Pedestal	NL23BBF	1	\$728	
Carton weight: 547.8 LB   <i>248.48 KG</i>				
Carton volume: 31.95 FT ³   <i>0.9 MT³</i>				

# N NEWLAND[™] - PACKAGES

#### NLP624: "U" Shaped Suite*

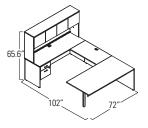
	Package Contents	Model Number	Quantity	List Price	Package Price
	Table Desk	NL7230DHL	1	\$798	\$3225
65.6″	Bridge Top	NL4224B	1	\$264	
	Credenza - Rectangular	NL7224C	1	\$672	
	Hutch - 72"	NL71HO	1	\$763	
96″ 72″	Box/Box/File Pedestal	NL23BBF	1	\$728	
	Carton weight: 506.5 LB   229.74 KG				
	Carton volume: 30.25 FT ³   0.85 MT ³				

NLP477: Management Suite - Rectangular Desk w/Rectangular Credenza*



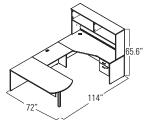
Package Contents	Model Number	Quantity	List Price	Package Price
Rectangular Desk	NL7230D	1	\$739	\$3289
Bridge	NL4224FB	1	\$387	
Credenza - Rectangular	NL7224C	1	\$672	
Hutch - 72"	NL71HO	1	\$763	
Box/Box/File Pedestal	NL23BBF	1	\$728	
Carton weight: 566 LB   <i>256.73 KG</i> Carton volume: 31.45 FT ³   <i>0.89 MT</i> ³				

NLP124: Management "U" Shaped Suite



Package Contents	Model Number	Quantity	List Price	Package Price
Rectangular Island w/Square Post	NL7236RMS	1	\$657	\$3376
Bridge	NL4224FB	1	\$387	
Credenza - Rectangular	NL7224C	1	\$672	
Hutch - 72"	NL71HO	1	\$763	
Laminate Doors - set of 2	NL35DRL	2	\$190	
Hanging Box/File Pedestal	NL23HBF	1	\$517	
Carton weight: 552 LB   <i>250.38 KG</i> Carton volume: 32.45 FT ³   <i>0.91 MT</i> ³				

NLP202R: Management Suite - "D" Island w/Left Extended Credenza

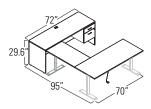


Package Contents	Model Number	Quantity	List Price	Package Price
"D" Island w/Square Post	NL7236DMS	1	\$790	\$3396
Extended Corner Credenza - LEFT	NL7236CEL	1	\$939	
Hutch - 72"	NL71HO	1	\$763	
Bridge	NL4224FB	1	\$387	
Hanging Box/File Pedestal	NL23HBF	1	\$517	
Carton weight: 551.8 LB   <i>250.29 KG</i> Carton volume: 29.95 FT ³   <i>0.84 MT</i> ³				

#### NLP324: "U" Shaped Suite*

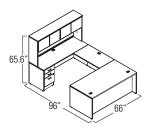
	Package Contents	Model Number	Quantity	List Price	Package Price
	Rectangular Island w/Square Post	NL7236RMS	1	\$657	\$3397
65.6″	Bridge	NL4224FB	1	\$387	
	Credenza - Rectangular	NL7224C	1	\$672	
	Hutch - 72"	NL71HO	1	\$763	
102" 72"	Laminate Doors - set of 2	NL35DRL	1	\$190	
102 72"	Box/Box/File Pedestal	NL23BBF	1	\$728	
	Carton weight: 563 LB   <i>255.37 KG</i>				
	Carton volume: 33.75 FT ³   0.95 MT ³				

NLP411: "U" Shaped Desk - 3-Stage Height Adjustable Table*



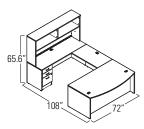
Package Contents	Model Number	Quantity	List Price	Package Price
Rectangular Top	NL7029HAT	1	\$334	\$3454
3-Stage Height Adjustable Base	MLIR30B	1	\$1049	
Return Top	NL4123RHT	1	\$236	
3-Stage Height Adjustable Return Base	MLIR30R	1	\$646	
Credenza - Rectangular	NL7224C	1	\$672	
Hanging Box/File Pedestal	NL23HBF	1	\$517	
Carton weight: 400.5 LB   <i>181.66 KG</i> Carton volume: 21.65 FT ³   <i>0.61 MT³</i>				

NLP415: Management Suite - Rectangular Desk w/Rectangular Credenza*



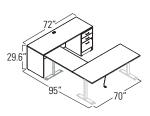
Package Contents	Model Number	Quantity	List Price	Package Price
Rectangular Desk	NL6630D	1	\$703	\$3545
Credenza - Rectangular	NL6624C	1	\$654	
Hutch - 66"	NL65HO	1	\$721	
Laminate Doors - set of 2	NL32DRL	2	\$176	
Bridge	NL4224FB	1	\$387	
Box/Box/File Pedestal	NL23BBF	1	\$728	
Carton weight: 572 LB   <i>259.45 KG</i>				
Carton volume: 33.1 FT ³   0.93 MT ³				

NLP205: Management Suite - Bow Front Desk w/Rectangular Credenza*



Package Contents	Model Number	Quantity	List Price	Package Price
Bow Desk	NL7242BD	1	\$1002	\$3552
Credenza - Rectangular	NL7224C	1	\$672	
Hutch - 72"	NL71HO	1	\$763	
Bridge	NL4224FB	1	\$387	
Box/Box/File Pedestal	NL23BBF	1	\$728	
Carton weight: 598 LB   <i>271.25 KG</i> Carton volume: 33.45 FT ³   <i>0.94 MT</i> ³				

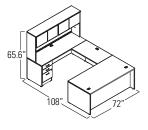
NLP412: "U" Shaped Desk - 3-Stage Height Adjustable Table*



Package Contents	Model Number	Quantity	List Price	Package Price	
Rectangular Top	NL7029HAT	1	\$334	\$3665	
3-Stage Height Adjustable Base	MLIR30B	1	\$1049		
Return Top	NL4123RHT	1	\$236		
3-Stage Height Adjustable Return Base	e MLIR30R	1	\$646		
Credenza - Rectangular	NL7224C	1	\$672		
Box/Box/File Pedestal	NL23BBF	1	\$728		
Box/box/file and file/file pedestal positions are reversible.					

Carton weight: 426.5 LB | *193.46 KG* Carton volume: 24.65 FT³ | *0.69 MT³* 

#### NLP407: Management Suite - Rectangular Desk w/Rectangular Credenza*

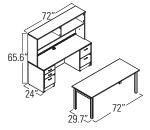


Package Contents	Model Number	Quantity	List Price	Package Price
Rectangular Desk	NL7230D	1	\$739	\$3669
Credenza - Rectangular	NL7224C	1	\$672	
Hutch - 72"	NL71HO	1	\$763	
Laminate Doors - set of 2	NL35DRL	1	\$190	
Bridge	NL4224FB	1	\$387	
Box/Box/File Pedestal	NL23BBF	1	\$728	

Box/box/file and file/file pedestal positions are reversible.

Carton weight: 596 LB | *270.34 KG* Carton volume: 34.85 FT³ | *0.98 MT³* 

#### NLP230: Office Suite



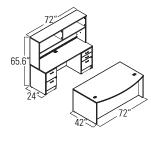
Package Contents	Model Number	Quantity	List Price	Package Price
Table Desk	NL7230DHL	1	\$798	\$3724
Credenza - Rectangular	NL7224C	1	\$672	
Hutch - 72"	NL71HO	1	\$763	
Box/Box/File Pedestal	NL23BBF	1	\$728	
File/File Pedestal	NL23FF	1	\$763	

Box/box/file and file/file pedestal positions are reversible.

Carton weight: 552.5 LB | *250.61 KG* Carton volume: 36.6 FT³ | *1.03 MT*³



#### NLP201: Management Suite - Bow Front Desk



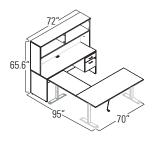
Package Contents Bow Desk Credenza - Rectangular File/File Pedestal Hutch - 72" Box/Box/File Pedestal Box/box/file and file/file pedestal por Carton weight: 608 LB   275.78 KG	Model Number	Quantity	List Price	Package Price			
Bow Desk	NL7242BD	1	\$1002	\$3928			
Credenza - Rectangular	NL7224C	1	\$672				
File/File Pedestal	NL23FF	1	\$763				
Hutch - 72"	NL71HO	1	\$763				
Box/Box/File Pedestal	NL23BBF	1	\$728				
Box/box/file and file/file pedesta	l positions are reversible.						
Carton weight: 608 LB   275.78 KG							
Carton volume: 38.6 FT ³   1.09 MT ³							

NLP416: "U" Shaped Desk - 3-Stage Height Adjustable Table*

	< compared with the second sec
72"	
29.6	
95″	70"

Package Contents	Model Number	Quantity	List Price	Package Price
Rectangular Top	NL7029HAT	1	\$334	\$4055
3-Stage Height Adjustable Base	MLIR30B	1	\$1049	
Return Top	NL4123RHT	1	\$236	
3-Stage Height Adjustable Return Bas	e MLIR30R	1	\$646	
Credenza - Rectangular	NL7224C	1	\$672	
Lateral File - No Top	NL3623LF	1	\$907	
Tackboard	ML71TB	1	\$211	
Carton weight: 481.5 LB   <i>218.4 KG</i> Carton volume: 36.05 FT³   <i>1.02 MT</i> ³				

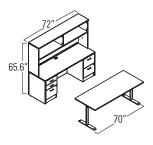
NLP406: Management "U" Shaped Suite - 3-Stage Height Adjustable Table*



Package Contents Model Number		Quantity	List Price	Package Price
Rectangular Top	NL7029HAT	1	\$334	\$4217
3-Stage Height Adjustable Base	MLIR30B	1	\$1049	
Return Top	NL4123RHT	1	\$236	
3-Stage Height Adjustable Return Base	MLIR30R	1	\$646	
Credenza - Rectangular	NL7224C	1	\$672	
Hutch - 72"	NL71HO	1	\$763	
Hanging Box/File Pedestal	NL23HBF	1	\$517	
Carton weight: 543.5 LB   <i>246.53 KG</i>				
Carton volume: 29.15 FT ³   0.82 MT ³				



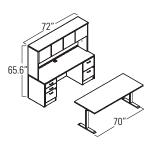
NLP243: Management Suite - 3-Stage Height Adjustable Table



Package Contents	Model Number	Quantity	List Price	Package Price
Rectangular Top	NL7029HAT	1	\$334	\$4309
3-Stage Height Adjustable Base	MLIR30B	1	\$1049	
Credenza - Rectangular	NL7224C	1	\$672	
Hutch - 72"	NL71HO	1	\$763	
Box/Box/File Pedestal	NL23BBF	1	\$728	
File/File Pedestal	NL23FF	1	\$763	
Box/box/file and file/file pedestal po	ositions are reversible			

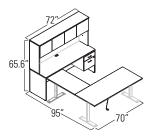
Carton weight: 562.2 LB | *255.01 KG* Carton volume: 36.6 FT³ | *1.03 MT*³

NLP244: Management Suite - 3-Stage Height Adjustable Table



Package Contents	Model Number	Quantity	List Price	Package Price
Rectangular Top	NL7029HAT	1	\$334	\$4689
3-Stage Height Adjustable Base	MLIR30B	1	\$1049	
Credenza - Rectangular	NL7224C	1	\$672	
Hutch - 72"	NL71HO	1	\$763	
Laminate Doors	NL35DRL	2	\$190	
Box/Box/File Pedestal	NL23BBF	1	\$728	
File/File Pedestal	NL23FF	1	\$763	
Carton weight: 592.2 LB   <i>268.62 KG</i> Carton volume: 40 FT ³   <i>1.13 MT</i> ³				

NLP410: Management "U" Shaped Suite - 3-Stage Height Adjustable Table*



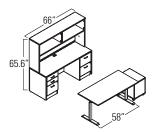
Package Contents	Model Number	Quantity	List Price	Package Price
Rectangular Top	NL7029HAT	1	\$334	\$4808
3-Stage Height Adjustable Base	MLIR30B	1	\$1049	
Return Top	NL4123RHT	1	\$236	
3-Stage Height Adjustable Return Base	MLIR30R	1	\$646	
Credenza - Rectangular	NL7224C	1	\$672	
Hutch - 72"	NL71H0	1	\$763	
Laminate Doors	NL35DRL	2	\$190	
Hanging Box/File Pedestal	NL23HBF	1	\$517	
Tackboard	ML71TB	1	\$211	
Carton weight: 580.5 LB   <i>263.31 KG</i> Carton volume: 33.95 FT ³   <i>0.96 MT</i> ³				

#### NLP417: Management "U" Shaped Suite - 3-Stage Height Adjustable Table*

65.6 95" 70"
--------------------

Package Contents	Model Number	Quantity	List Price	Package Price
Rectangular Top	NL7029HAT	1	\$334	\$4818
3-Stage Height Adjustable Base	MLIR30B	1	\$1049	
Return Top	NL4123RHT	1	\$236	
3-Stage Height Adjustable Return Base	e MLIR30R	1	\$646	
Credenza - Rectangular	NL7224C	1	\$672	
Hutch - 72"	NL71HO	1	\$763	
Lateral file, no top	NL3623LF	1	\$907	
Tackboard	ML71TB	1	\$211	
Carton weight: 624.5 LB   <i>283.27 KG</i> Carton volume: 43.55 FT ³   <i>1.23 MT</i> ³				

NLP246: Management Suite - 3-Stage Height Adjustable Table

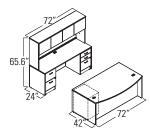


Package Contents	Model Number	Quantity	List Price	Package Price
Rectangular Top	NL5829HAT	1	\$306	\$4995
3-Stage Height Adjustable Base	MLIR30B	1	\$1049	
Credenza - Rectangular	NL6624C	1	\$654	
Hutch - 66"	NL65HO	1	\$721	
Box/Box/File Pedestal	NL23BBF	1	\$728	
File/File Pedestal	NL23FF	1	\$763	
Mobile Box/File Pedestal	NLMP23BF	1	\$774	

Box/box/file and file/file pedestal positions are reversible.

Carton weight: 610.2 LB | *276.78 KG* Carton volume: 41.45 FT³ | *1.17 MT³* 

#### NLP202: Management Suite - Bow Front Desk



Package Contents	Model Number	Quantity	List Price	Package Price
Bow Desk	NL7242BD	1	\$1002	\$5036
Credenza - Rectangular	NL7224C	1	\$672	
File/File Pedestal	NL23FF	1	\$763	
Hutch - 72"	NL71HO	1	\$763	
Laminate Doors	NL35DRL	2	\$190	
Box/Box/File Pedestal	NL23BBF	2	\$728	

Box/box/file and file/file pedestal positions are reversible.

Carton weight: 718 LB | *325.68 KG* Carton volume: 50.25 FT³ | *1.42 MT*³

# N NEWLAND[™]

TABLE DESKS & COMPONENTS

# **DESKS + TABLES**



**Table Desk** 



Return



Bridge Top



H-Leg

MODEL #		WEIGHT KG		LIST PRICE	
	W x D x H				
24" deep					
NL3624DHL	36 x 24 x 29.6	83	4.7	\$668	
	914 x 610 x 752	37.65	0.13		
NL4824DHL	48 x 24 x 29.6	92.5	5.1	\$703	
	1219 x 610 x 752	41.96	0.14		
NL5424DHL	54 x 24 x 29.6	97.5	5.4	\$720	
	1372 x 610 x 752	44.23	0.15		
NL6024DHL	60 x 24 x 29.6	102	5.6	\$738	
	1524 x 610 x 752	46.27	0.15		
NL6624DHL	66 x 24 x 29.6	107.2	5.8	\$755	
	1676 x 610 x 752	48.63	0.16		
NL7224DHL	72 x 24 x 29.6	112.5	6.1	\$773	
	1829 x 610 x 752	51.03	0.17		
30" deep nomina	al (29.7" deep actual)				
NL6030DHL	60 x 29.7 x 29.6	115	6	\$762	
	1524 x 754 x 752	52.16	0.16		
NL6630DHL	66 x 29.7 x 29.6	121	6.2	\$780	
	1676 x 754 x 752	54.88	0.17		
NL7230DHL	72 x 29.7 x 29.6	126.5	6.5	\$798	
	1829 x 754 x 752	57.38	0.18		

Freestanding rectangular desk with two H-legs and 4"H stability panel. Stability panel is recessed from approach side: 5.1" on 24"D table desks, and 5.3" on 30"D table desks; can be interchanged for laminate table desk modesty panel, ordered separately. Shipped easy to assemble in 2 cartons.

NL3024RHL	30 x 24 x 29.6	54.2	4.4	\$381	
	762 x 610 x 752	24.58	0.12		
NL3624RHL	36 x 24 x 29.6	58.5	4.7	\$392	
	914 x 610 x 752	26.54	0.13		
NL4224RHL	42 x 24 x 29.6	62.6	4.9	\$402	
	1067 x 610 x 752	28.39	0.13		
NL4824RHL	48 x 24 x 29.6	66.8	5.1	\$413	
	1219 x 610 x 752	30.3	0.14		
NL5424RHL	54 x 24 x 29.6	71	5.4	\$427	
	1372 x 610 x 752	32.21	0.15		

Returns are non-handed, connects flush to freestanding desk, table desk and credenza to either left or right hand side. One leg included. Connecting hardware included. Shipped easy to assemble in 2 cartons.

NL3624B	36 x 24 x 1	28	1.6	\$246	
	914 x 610 x 25	12.7	0.04		
NL4224B	42 x 24 x 1	32	1.9	\$264	
	1067 x 610 x 25	14.51	0.05		
NL4824B	48 x 24 x 1	36.5	2.1	\$288	
	1219 x 610 x 25	16.56	0.05		

Connects flush between two freestanding units with full end gables or H-legs. Shipped easy to assemble in 1 carton.

NL24RHLEG	23 x 5 x 28.6	19	3.1	\$145	
	584 x 127 x 726	8.62	0.08		

For use with up to 54" wide by 24" deep tops only. Additional support required to support spans greater than 54" wide. Shipped assembled in 1 carton.



# **DESKS + TABLES**

# NEWLAND[™] N

TABLES DESK & COMPONENTS	MODEL #				LIST PRICE
		W x D x H			
	NL3612MPT	30 x 0.7 x 12	8	0.4	\$176
		762 x 18 x 305	3.63	0.01	
	NL4812MPT	42 x 0.7 x 12	11	0.5	\$193
		1067 x 18 x 305	4.99	0.01	
	NL5412MPT	48 x 0.7 x 12	13	0.6	\$211
		1219 x 18 x 305	5.9	0.01	
	NL6012MPT	54 x 0.7 x 12	15	0.7	\$229
		1372 x 18 x 305	6.8	0.01	
	NL6612MPT	60 x 0.7 x 12	16	0.7	\$246
		1524 x 18 x 305	7.26	0.01	
	NL7212MPT	66 x 0.7 x 12	18	0.8	\$264
		1676 x 18 x 305	8.16	0.02	
lodesty Panel for Table Desks	NI 3612MPT can b	e used with NL3624DHL.			
iouesty i allel for table besks		e used with NL4824DHL.			
		e used with NL5424DHL.			
		e used with NL6030DHL an			
		e used with NL6630DHL an			
		e used with NL7230DHL an			
	To be secured to H	I-leg tabs with wood screws	s provided, pilot ho	oles are pre-drilled.	
	Shinned in 1 carto	n			

Shipped in 1 carton.



# Ν

Wx D x H           NL7242BD         72 x 42 x 29.6 1829 x 1067 x 752         182 82.55         8.5 0.24         \$1002           Bow desk with two wire management grommets and a full modesty panel. Modesty panel is recessed 6.5" at bo 12.5" on center. Specify RSG to remove grommets, upcharge applies. Shipped easy to assemble in 1 carton.         NL6030D         60 x 29.7 x 29.6 1524 x 754 x 752         133 0.15         5.5         \$686 5703           NL6030D         60 x 29.7 x 29.6 1576 x 754 x 752         142 6 0.33         6         \$703 1676 x 754 x 752         64.41 0.16         0.16           NL7230D         72 x 29.7 x 29.6 1829 x 754 x 752         150 68.04         6.5         \$739 1829 x 754 x 752         68.04         0.18           NL7236D         72 x 36 x 29.6 173         7.5         \$756 1829 x 914 x 752         78.47         0.21	SKS	MODEL #		WEIGHT KG	VOLUME MT'	LIST PRICE
NL6030D         60 x 29.7 x 29.6         133         5.5         \$686           NL6030D         60 x 29.7 x 29.6         133         5.5         \$686           NL6030D         60 x 29.7 x 29.6         133         5.5         \$686           NL6030D         66 x 29.7 x 29.6         133         5.5         \$686           NL6030D         66 x 29.7 x 29.6         133         5.5         \$703           NL6030D         66 x 29.7 x 29.6         142         6         \$703           NL6030D         66 x 29.7 x 29.6         142         6         \$703           NL6030D         72 x 29.7 x 29.6         150         6.5         \$739           NL7230D         72 x 29.7 x 29.6         150         6.5         \$739           NL7236D         72 x 36 x 29.6         173         7.5         \$756			W x D x H			
NL6030D         60 x 29.7 x 29.6         133         5.5         \$686           1524 x 754 x 752         60.33         0.15           NL6630D         66 x 29.7 x 29.6         142         6         \$703           1676 x 754 x 752         64.41         0.16           NL7230D         72 x 29.7 x 29.6         150         6.5         \$739           1829 x 754 x 752         68.04         0.18         NL7236D         72 x 36 x 29.6         173         7.5         \$756		NL7242BD				\$1002
12.5" on center. Specify RSG to remove grommets, upcharge applies. Shipped easy to assemble in 1 carton.         NL6030D       60 x 29.7 x 29.6       133       5.5       \$686         1524 x 754 x 752       60.33       0.15         NL6630D       66 x 29.7 x 29.6       142       6       \$703         1676 x 754 x 752       64.41       0.16       0.16         NL7230D       72 x 29.7 x 29.6       150       6.5       \$739         1829 x 754 x 752       68.04       0.18       0.18         NL7236D       72 x 36 x 29.6       173       7.5       \$756			1829 x 1067 x 752	82.55	0.24	
1524 x 754 x 752         60.33         0.15           NL6630D         66 x 29.7 x 29.6         142         6         \$703           1676 x 754 x 752         64.41         0.16         1676         \$739           NL7230D         72 x 29.7 x 29.6         150         6.5         \$739           1829 x 754 x 752         68.04         0.18         150           NL7236D         72 x 36 x 29.6         173         7.5         \$756	v Desk					
NL6630D         66 x 29.7 x 29.6         142         6         \$703           1676 x 754 x 752         64.41         0.16           NL7230D         72 x 29.7 x 29.6         150         6.5         \$739           1829 x 754 x 752         68.04         0.18         0.18           NL7236D         72 x 36 x 29.6         173         7.5         \$756						
1676 x 754 x 752         64.41         0.16           NL7230D         72 x 29.7 x 29.6         150         6.5         \$739           1829 x 754 x 752         68.04         0.18         0.18           NL7236D         72 x 36 x 29.6         173         7.5         \$756		NL6030D	60 x 29.7 x 29.6	133	5.5	\$686
NL7230D         72 x 29.7 x 29.6         150         6.5         \$739           1829 x 754 x 752         68.04         0.18           NL7236D         72 x 36 x 29.6         173         7.5         \$756			1524 x 754 x 752	60.33	0.15	
1829 x 754 x 752         68.04         0.18           NL7236D         72 x 36 x 29.6         173         7.5         \$756			<i>1524 x 754 x 752</i> 66 x 29.7 x 29.6	<i>60.33</i> 142	<i>0.15</i> 6	
NL7236D 72 x 36 x 29.6 173 7.5 <b>\$756</b>		NL6630D	1524 x 754 x 752 66 x 29.7 x 29.6 1676 x 754 x 752	60.33 142 64.41	0.15 6 0.16	\$703
		NL6630D	1524 x 754 x 752 66 x 29.7 x 29.6 1676 x 754 x 752 72 x 29.7 x 29.6	60.33 142 64.41 150	0.15 6 0.16 6.5	\$703
1829 x 914 x 752 78.47 0.21		NL6630D NL7230D	1524 x 754 x 752 66 x 29.7 x 29.6 1676 x 754 x 752 72 x 29.7 x 29.6 1829 x 754 x 752	60.33 142 64.41 150 68.04	0.15 6 0.16 6.5 0.18	\$703 \$739
		NL6630D NL7230D	1524 x 754 x 752 66 x 29.7 x 29.6 1676 x 754 x 752 72 x 29.7 x 29.6 1829 x 754 x 752 72 x 36 x 29.6	60.33 142 64.41 150 68.04 173	0.15 6 0.16 6.5 0.18 7.5	\$703 \$739
	ectangular Desk	NL6630D NL7230D NL7236D	1524 x 754 x 752 66 x 29.7 x 29.6 1676 x 754 x 752 72 x 29.7 x 29.6 1829 x 754 x 752 72 x 36 x 29.6 1829 x 914 x 752	60.33 142 64.41 150 68.04 173 78.47	0.15 6 0.16 6.5 0.18 7.5 0.21	\$703 \$739
	ectangular Desk	NL6630D NL7230D NL7236D Rectangular desk	1524 x 754 x 752 66 x 29.7 x 29.6 1676 x 754 x 752 72 x 29.7 x 29.6 1829 x 754 x 752 72 x 36 x 29.6 1829 x 914 x 752 s with two wire managemen	60.33 142 64.41 150 68.04 173 78.47	0.15 6 0.16 6.5 0.18 7.5 0.21	\$703 \$739
30" deep - modesty panel recessed 5.6". 36" deep - modesty panel recessed 6.5".	ctangular Desk	NL6630D NL7230D NL7236D Rectangular desk 30" deep - modes	1524 x 754 x 752 66 x 29.7 x 29.6 1676 x 754 x 752 72 x 29.7 x 29.6 1829 x 754 x 752 72 x 36 x 29.6 1829 x 914 x 752 s with two wire managemen ty panel recessed 5.6".	60.33 142 64.41 150 68.04 173 78.47	0.15 6 0.16 6.5 0.18 7.5 0.21	\$703 \$739

914 x 381 x 914

35 x 0.7 x 34.7 889 x 18 x 881

NL36PHLD



Hutch - 36"



Hutch - 66" and 72"

NL36HO has a fixed center shelf and an adjustable lower shelf. Predrilled to accept laminate door set (NL36PHLD), ordered separately. Shipped easy to assemble in 1 carton.

0.11

3

0.08

43.09

NL65H0	65.69 x 15 x 36	133	6.75	\$721	
NL71H0	<i>1669 x 381 x 914</i> 71.69 x 15 x 36	60.33 143	<i>0.19</i> 7.5	\$763	
INL/ IIIO	1821 x 381 x 914	64.86	0.21	¢705	

NL71HO and NL65HO have fixed shelf dividers. Can be used on any straight worksurface. 20" of clearance between worksurface and bottom of hutch. Predrilled to accept one or two laminate door sets (NLxxDRL). Shipped easy to assemble in 1 carton.

28

12.7

Laminate Doors for 36" Hutch



HUTCH DOORS

Set of two laminate doors that fit onto 36" wide hutch (NL36HO) only. Handles included. Non-locking. Shipped in 1 carton.



**Laminate Doors** 

NL32DRL	32.8 x 0.7 x 15	15	1.6	\$176	
	833 x 18 x 381	6.8	0.04		
NL35DRL	35.8 x 0.7 x 15	15	1.7	\$190	
	909 x 18 x 381	6.8	0.04		

Set of two laminate doors for hutches; two sets required to fully enclose hutch storage area. Hinges included. Non-locking. Extends slightly beyond face of hutch for finger pull access, no handles. Shipped ready to assemble in 1 carton. NL32DRL - Set of 2 doors for NL65HO. NL35DRL - Set of 2 doors for NL71HO.



\$313

# **DESKS + TABLES**

# NEWLAND[™] N

ACKBOARDS	MODEL #			VOLUME MT'	LIST PRICE	
	ML65TB	63.5 x 1 x 15.5	6.4	1.3	\$203	
		1613 x 25 x 394	2.9	0.03		
	ML71TB	70 x 1 x 15.75 <i>1778 x 25 x 400</i>	7 3.18	1.4 <i>0.03</i>	\$211	
		1770 x 23 x 400	5.10	0.00		
ckboard	Fabric covered tac	kboard. Includes mounting	screws. See page	79 for color options.	. Shipped in 1 carton.	
REDENZAS						
	NL6624C	66 x 24 x 29.6	119	5.8	\$654	
	NL7224C	<i>1676 x 610 x 752</i> 72 x 24 x 29.6	<i>53.98</i> 125	<i>0.16</i> 6.1	\$672	
	NL/2246	1829 x 610 x 752	56.7	0.17	ψ072	
edenza - Rectangular	Full height flush m	nza, wire management gron odesty panel. Accepts hang ssemble in 1 carton.				
	Shipped easy to a					
TENDED CORNER CREDENZAS						
	NL6636CEL	66 x 36 x 29.6 <i>1676 x 914 x 752</i>	148 <i>67.13</i>	7.1 <i>0.2</i>	\$886	
	NL7236CEL	72 x 36 x 29.6	155	7.1	\$939	
		1829 x 914 x 752	70.31	0.2		
tended Corner Credenza - LEFT	connected. Corne	ables. Narrow end gable ca r wire management gromme ped easy to assemble in 1 ca	t as shown. Full h			
tended Corner Credenza - LEFT	connected. Corne	r wire management gromme	t as shown. Full h			
	connected. Corne without top. Ship NL6636CER NL7236CER Narrow and full ga connected. Corne	r wire management gromme ped easy to assemble in 1 ca 66 x 36 x 29.6 1676 x 914 x 752 72 x 36 x 29.6	t as shown. Full h arton. 148 <i>67.13</i> 155 <i>70.31</i> h be connected to t as shown. Full h	7.1 7.1 0.2 7.1 0.2 24"D return or flush	I. Accepts hanging pe \$886 \$939 bridge. Full end pane	edestal or pe
ctended Corner Credenza - RIGHT	connected. Corne without top. Ship NL6636CER NL7236CER Narrow and full ga connected. Corne	r wire management gromme ped easy to assemble in 1 ca 66 x 36 x 29.6 1676 x 914 x 752 72 x 36 x 29.6 1829 x 914 x 752 ables. Narrow end gable ca r wire management gromme	t as shown. Full h arton. 148 <i>67.13</i> 155 <i>70.31</i> h be connected to t as shown. Full h	7.1 7.1 0.2 7.1 0.2 24"D return or flush	I. Accepts hanging pe \$886 \$939 bridge. Full end pane	edestal or pe
ttended Corner Credenza - RIGHT	connected. Corne without top. Ship NL6636CER NL7236CER Narrow and full ga connected. Corne	r wire management gromme ped easy to assemble in 1 ca 66 x 36 x 29.6 1676 x 914 x 752 72 x 36 x 29.6 1829 x 914 x 752 ables. Narrow end gable ca r wire management gromme ped easy to assemble in 1 ca 66 x 29.7 x 29.6	t as shown. Full h arton. 148 <i>67.13</i> 155 <i>70.31</i> n be connected to t as shown. Full h rton.	7.1 0.2 7.1 0.2 24"D return or flush leight modesty pane 6.2	I. Accepts hanging pe \$886 \$939 bridge. Full end pane	edestal or pe
tended Corner Credenza - RIGHT	connected. Corne without top. Ship NL6636CER NL7236CER Narrow and full ga connected. Corne without top. Shipp NL6630DMS	r wire management gromme ped easy to assemble in 1 ca 66 x 36 x 29.6 1676 x 914 x 752 72 x 36 x 29.6 1829 x 914 x 752 ables. Narrow end gable ca r wire management gromme ped easy to assemble in 1 ca 66 x 29.7 x 29.6 1676 x 754 x 752	t as shown. Full h arton. 148 <i>67.13</i> 155 <i>70.31</i> n be connected to t as shown. Full h rton. 129 <i>58.51</i>	7.1 0.2 7.1 0.2 24"D return or flush leight modesty pane 6.2 0.17	I. Accepts hanging per state of the second s	edestal or pe
eended Corner Credenza - RIGHT	connected. Corne without top. Ship NL6636CER NL7236CER Narrow and full ga connected. Corne without top. Shipp	r wire management gromme ped easy to assemble in 1 ca 66 x 36 x 29.6 1676 x 914 x 752 72 x 36 x 29.6 1829 x 914 x 752 ables. Narrow end gable ca r wire management gromme ped easy to assemble in 1 ca 66 x 29.7 x 29.6	t as shown. Full h arton. 148 <i>67.13</i> 155 <i>70.31</i> n be connected to t as shown. Full h rton.	7.1 0.2 7.1 0.2 24"D return or flush leight modesty pane 6.2	I. Accepts hanging pe \$886 \$939 bridge. Full end pane I. Accepts hanging pe	edestal or pe
ctended Corner Credenza - RIGHT	connected. Corne without top. Shipp NL6636CER NL7236CER Narrow and full ga connected. Corne without top. Shipp NL6630DMS NL7236DMS 2" square post leg	r wire management gromme ped easy to assemble in 1 ca 66 x 36 x 29.6 1676 x 914 x 752 72 x 36 x 29.6 1829 x 914 x 752 ables. Narrow end gable ca r wire management gromme ped easy to assemble in 1 ca 66 x 29.7 x 29.6 1676 x 754 x 752 72 x 36 x 29.6	t as shown. Full h arton. 148 <i>67.13</i> 155 <i>70.31</i> h be connected to it as shown. Full h rton. 129 <i>58.51</i> 132 <i>59.87</i> 6" clearance inclu	7.1 0.2 7.1 0.2 24"D return or flush leight modesty pane 6.2 0.17 7.1 0.2 ded. No grommet.	I. Accepts hanging per state of the second s	edestal or pe
xtended Corner Credenza - RIGHT	connected. Corne without top. Shipp NL6636CER NL7236CER Narrow and full ga connected. Corne without top. Shipp NL6630DMS NL7236DMS 2" square post leg Reversible for left	r wire management gromme ped easy to assemble in 1 ca $66 \times 36 \times 29.6$ $1676 \times 914 \times 752$ $72 \times 36 \times 29.6$ $1829 \times 914 \times 752$ ables. Narrow end gable ca r wire management gromme ped easy to assemble in 1 ca $66 \times 29.7 \times 29.6$ $1676 \times 754 \times 752$ $72 \times 36 \times 29.6$ $1829 \times 914 \times 752$ and modesty panel with 16 or right hand orientation. S	t as shown. Full h arton. 148 <i>67.13</i> 155 <i>70.31</i> h be connected to t as shown. Full h rton. 129 <i>58.51</i> 132 <i>59.87</i> 6" clearance inclu hipped easy to ass	7.1         0.2         7.1         0.2         7.1         0.2         24"D return or flush         leight modesty pane         6.2         0.17         7.1         0.2	I. Accepts hanging per state of the second s	edestal or pe
ctended Corner Credenza - RIGHT	connected. Corne without top. Shipp NL6636CER NL7236CER Narrow and full ga connected. Corne without top. Shipp NL6630DMS NL7236DMS 2" square post leg	r wire management gromme ped easy to assemble in 1 ca $66 \times 36 \times 29.6$ $1676 \times 914 \times 752$ $72 \times 36 \times 29.6$ $1829 \times 914 \times 752$ ables. Narrow end gable ca r wire management gromme bed easy to assemble in 1 ca $66 \times 29.7 \times 29.6$ $1676 \times 754 \times 752$ $72 \times 36 \times 29.6$ $1829 \times 914 \times 752$ and modesty panel with 16 or right hand orientation. S $66 \times 29.7 \times 29.6$	t as shown. Full h arton. 148 <i>67.13</i> 155 <i>70.31</i> h be connected to t as shown. Full h rton. 129 <i>58.51</i> 132 <i>59.87</i> 6" clearance inclu hipped easy to ass 129	7.1         0.2         7.1         0.2         7.1         0.2         24"D return or flush         leight modesty pane         6.2         0.17         7.1         0.2         ded. No grommet.         semble in 2 cartons.         6.2         0.2	I. Accepts hanging per state of the second s	edestal or pe
ctended Corner Credenza - RIGHT	connected. Corne without top. Shipp NL6636CER NL7236CER Narrow and full ga connected. Corne without top. Shipp NL6630DMS NL7236DMS 2" square post leg Reversible for left NL6630RMS	r wire management gromme ped easy to assemble in 1 ca $66 \times 36 \times 29.6$ $1676 \times 914 \times 752$ $72 \times 36 \times 29.6$ $1829 \times 914 \times 752$ ables. Narrow end gable ca r wire management gromme bed easy to assemble in 1 ca $66 \times 29.7 \times 29.6$ $1676 \times 754 \times 752$ $72 \times 36 \times 29.6$ $1829 \times 914 \times 752$ and modesty panel with 16 or right hand orientation. S $66 \times 29.7 \times 29.6$ $1676 \times 754 \times 752$	t as shown. Full h arton. 148 <i>67.13</i> 155 <i>70.31</i> h be connected to t as shown. Full h rton. 129 <i>58.51</i> 132 <i>59.87</i> 6" clearance inclu hipped easy to ass 129 <i>58.51</i>	7.1         0.2         7.1         0.2         7.1         0.2         24"D return or flush         leight modesty pane         6.2         0.17         7.1         0.2         ded. No grommet.         semble in 2 cartons.         6.2         0.17	I. Accepts hanging per state of the second s	edestal or pe
Extended Corner Credenza - LEFT	connected. Corne without top. Shipp NL6636CER NL7236CER Narrow and full ga connected. Corne without top. Shipp NL6630DMS NL7236DMS 2" square post leg Reversible for left	r wire management gromme ped easy to assemble in 1 ca $66 \times 36 \times 29.6$ $1676 \times 914 \times 752$ $72 \times 36 \times 29.6$ $1829 \times 914 \times 752$ ables. Narrow end gable ca r wire management gromme bed easy to assemble in 1 ca $66 \times 29.7 \times 29.6$ $1676 \times 754 \times 752$ $72 \times 36 \times 29.6$ $1829 \times 914 \times 752$ and modesty panel with 16 or right hand orientation. S $66 \times 29.7 \times 29.6$	t as shown. Full h arton. 148 <i>67.13</i> 155 <i>70.31</i> h be connected to t as shown. Full h rton. 129 <i>58.51</i> 132 <i>59.87</i> 6" clearance inclu hipped easy to ass 129	7.1         0.2         7.1         0.2         7.1         0.2         24"D return or flush         leight modesty pane         6.2         0.17         7.1         0.2         ded. No grommet.         semble in 2 cartons.         6.2         0.2	I. Accepts hanging per state of the second s	edestal or pe

# N NEWLAND[™]

**ISLANDS WITHOUT MODESTY** 

# **DESKS + TABLES**



VOLUME MT WEIGHT KG LIST PRICE MODEL # DIMENSIONS IN MIN WxDxH NL4224RIS \$351 42 x 24 x 29.6 45 4.6 20.41 0.13 1067 x 610 x 752 NL4824RIS 4.6 \$368 48 x 24 x 29.6 49 1219 x 610 x 752 22.23 0.13

Rectangular Island w/Square Post Leg

24"D where surface connects. One 2" square post leg. Connecting hardware included. Optional modesty panel available. Reversible. Shipped easy to assemble in 2 cartons.

#### MODESTY PANELS



\$193 NL4212MP 32 x 0.7 x 12 11 0.5 4.99 813 x 18 x 305 0.01 NL4812MP 38 x 0.7 x 12 12 0.5 \$211 965 x 18 x 305 5.44 0.01

**Modesty Panel for Island Surfaces** 

NL4212MP can be used with NL4224RIS. NL4812MP can be used with NL4824RIS. Shipped easy to assemble in 2 carton.

#### RETURNS



3 NL3024R 30 x 24 x 29.6 61 \$510 762 x 610 x 752 27.67 0.08 NL3624R 2.7 \$545 36 x 24 x 29.6 68 914 x 610 x 752 30.84 0.07 NL4224R 42 x 24 x 29.6 76 3.1 \$580 34.47 0.08 1067 x 610 x 752 NL4824R 48 x 24 x 29.6 84 3.4 \$616 1219 x 610 x 752 38.1 0.09

BRIDGES



Bridge

For use with rectangular desks, credenzas and corner credenzas. Two wire management grommets; one as shown in the top surface, the other in the back panel below. Reversible for left or right hand orientation. Shipped easy to assemble in 1 carton.

NL3624FB	36 x 24 x 29.6 <i>914 x 610 x 752</i>	59 <i>26.76</i>	2.3 0.06	\$352
NL4224FB	42 x 24 x 29.6 1067 x 610 x 752	68 <i>30.84</i>	3.1 0.08	\$387
NL4824FB	48 x 24 x 29.6	78	3.4	\$422
	1219 x 610 x 752	35.38	0.09	

To create a "U" shape configuration by connecting two units with full end gables. Two wire management grommets; one as shown in the top surface, the other in the back panel below. Connecting hardware included. Shipped easy to assemble in 1 carton.



Return

# **DESKS + TABLES**

# NEWLAND[™] N

OBILE PEDESTALS	MODEL #		WEIGHT KG		LIST PRICE	
	NLMP23BF	16 x 22.7 x 22.1 406 x 577 x 561	74 33.57	6.5 <i>0.18</i>	\$774	
x/File Mobile Pedestal	letter size or side- Includes counterw separately. Shippe	vith one box and one file dra to-side legal size hanging fil eight to prevent tipping. Pe ed assembled in 1 carton. Varranty (5-year exceptions a	es. Pedestal top fe ncil tray included.	atures 1" overhang Front locking caster	with built-in grip for ease	of mobility
_	NLMPC23	16 x 23 x 2	9	0.8	\$153	
hion for Box/File Mobile Pedestal	For use with NLM	406 x 584 x 51 P23BF box/file mobile pedes	4.08 tal only. Available	0.02 in all Global grade ²	I seating textiles.	
	NLMP23BBF	16 x 22.7 x 28 406 x 577 x 711	93 42.18	8.25 <i>0.23</i>	\$925	
c/Box/File Mobile Pedestal	front-to-back lette Includes counterw	rith two box drawers and on r size or side-to-side legal si eight to prevent tipping. Fro r without modesty panel or d in 1 carton. 16 x 23 x 18	ze files. Pedestal to nt locking casters.	op features 1" overh Pencil tray include	ang with built-in grip for e d. Sits flush with user edg	ase of mol e under 30
	NL23HBF	406 x 584 x 457	54 24.49	0.14	\$217	
ging Box/File Pedestal	use with bow or re	nd one file drawer. Front loc ectangular desks, returns or ates front-to-back letter size	credenzas with larr	ninate side gables a	nd full modesty panel. Top	
	NL23BBF	16 x 23.3 x 28.5 406 x 592 x 724	80 <i>36.29</i>	8.25 <i>0.23</i>	\$728	
x/Box/File Pedestal	desks, returns or c	and one file drawer. Front lo redenzas with laminate side nt-to-back letter size or side	gables. Can be mo	oved to a left or righ	t hand position. Top is ope	
	NL23FF	16 x 23.3 x 28.5 406 x 592 x 724	78 <i>35.38</i>	8.25 <i>0.23</i>	\$763	
/File Pedestal		ïle drawers. For use with b				



# N NEWLAND[™]

# **DESKS + TABLES**

STORAGE UNITS	MODEL #		WEIGHT KG		LIST PRICE	
	NL3623LF	36 x 23 3 x 28 5 914 x 592 x 724	128 <i>58.06</i>	18.25 <i>0.51</i>	\$907	
Lateral File - No Top		er 24"D worksurface, or with iront-to-back filing orientatio			eturn. Two front locking file	drawers. Fil
-	NL3624LFT	36 x 24 x 29.6 914 x 610 x 752	149 <i>67.59</i>	18.25 <i>0.51</i>	\$1118	
ateral File w/Top		ocking file drawers. File bars e opened at a time. Shipped			ation. Incorporates anti-tip	feature - onl
25	NL3623SC	36 x 23.3 x 28.5 914 x 592 x 724	116 <i>52.62</i>	18.25 <i>0.51</i>	\$605	
storage Cabinet - No Top		er 24"D worksurface, or with Shipped assembled in 1 cart		or 42"/48"W x 24"D r	eturn. Two front locking do	ors. One
-b	NL3624SCT	36 x 24 x 29.6 <i>914 x 610 x 752</i>	136 <i>61.69</i>	18.25 <i>0.51</i>	\$809	
ctorage Cabinet w/Top	24"D. Two front I	ocking doors. One adjustable	e shelf. Shipped a	ssembled in 1 cartor	1.	
111.	NL3623MS	36 x 23 3 x 28 5 914 x 592 x 724	147 <i>66.68</i>	18.25 <i>0.51</i>	\$1097	
Aulti-Storage Unit - No Top	half width file dra	er 24"D worksurface, or with wer and two half width box o tip feature - only one drawer	drawers. All draw	ers lock. File bars in	cluded for front-to-back filin	awer, one g orientatior
- 3	NL3624MST	36 x 24 x 29.6 914 x 610 x 752	164 74.39	18.25 <i>0.51</i>	\$1273	

# **DESKS + TABLES**

# NEWLAND[™] N

DOKCASES	MODEL #		WEIGHT KG		LIST PRICE	
	NL49BC	<b>W x D x H</b> 30 x 12 x 48.6 762 x 305 x 1234	111 <i>50.34</i>	3.75 <i>0.1</i>	\$640	
okcase	<b>48.6"H</b> . Three adj	ustable 1" thick shelves. For	ur levelers. Shipp	ed easy to assemble	in 1 carton.	
	NL66BC	30 x 12 x 65.6 762 x 305 x 1666	137 62.14	5.75 <i>0.16</i>	\$844	
okcase	65.6"H. One fixed	shelf and three adjustable.	1" thick shelves.	Four levelers. Shipp	ed easy to assemble in 1	carton.
ARDROBES						
	NL6618WDL	18 x 24 x 65.6	147	20.75	\$932	
	NL6618WDR	457 x 610 x 1666 18 x 24 x 65.6 457 x 610 x 1666	66.68 147 66.68	0.58 20.75 <i>0.58</i>	\$932	
LEFT RIGHT						
LEFT RIGHT	<b>65.6"H</b> . Personal clearance betweer	wardrobe hinged on the left 1 shelf and top of cabinet. F	(left hand) or right ront locking door.	t (right hand). Includ Shipped assembled	es coat bar and one fixed in 1 carton.	l shelf with 9"
rsonal Wardrobe	<b>65.6"H</b> . Personal clearance betweer	wardrobe hinged on the left h shelf and top of cabinet. F	(left hand) or right ront locking door.	: (right hand). Includ Shipped assembled	es coat bar and one fixed in 1 carton.	d shelf with 9"
rsonal Wardrobe	<b>65.6"H</b> . Personal v clearance betweer HANDLE NS	wardrobe hinged on the left n shelf and top of cabinet. F 3.94 x 0.75 x 0.37 100 x 19 x 9	(left hand) or right ront locking door. 0.25 0.11	t (right hand). Includ Shipped assembled 0.1	es coat bar and one fixed in 1 carton. \$18	d shelf with 9"
	clearance between	a shelf and top of cabinet. F 3.94 x 0.75 x 0.37 100 x 19 x 9 le style. Silver finish For us	0.25 0.11 e on Newland or Z	Shipped assembled 0.1 - Zira series drawers o	in 1 carton. \$18	
arsonal Wardrobe	clearance between	3.94 x 0.75 x 0.37 100 x 19 x 9	0.25 0.11 e on Newland or Z	Shipped assembled 0.1 - Zira series drawers o	in 1 carton. \$18	
arsonal Wardrobe	clearance between	a shelf and top of cabinet. F 3.94 x 0.75 x 0.37 100 x 19 x 9 le style. Silver finish For us	0.25 0.11 e on Newland or Z	Shipped assembled 0.1 - Zira series drawers o	in 1 carton. \$18	
arsonal Wardrobe	clearance between	a shelf and top of cabinet. F 3.94 x 0.75 x 0.37 100 x 19 x 9 le style. Silver finish For us	0.25 0.11 e on Newland or Z	Shipped assembled 0.1 - Zira series drawers o	in 1 carton. \$18	
arsonal Wardrobe	clearance between	a shelf and top of cabinet. F 3.94 x 0.75 x 0.37 100 x 19 x 9 le style. Silver finish For us	0.25 0.11 e on Newland or Z	Shipped assembled 0.1 - Zira series drawers o	in 1 carton. \$18	
arsonal Wardrobe	clearance between	a shelf and top of cabinet. F 3.94 x 0.75 x 0.37 100 x 19 x 9 le style. Silver finish For us	0.25 0.11 e on Newland or Z	Shipped assembled 0.1 - Zira series drawers o	in 1 carton. \$18	
arsonal Wardrobe	clearance between	a shelf and top of cabinet. F 3.94 x 0.75 x 0.37 100 x 19 x 9 le style. Silver finish For us	0.25 0.11 e on Newland or Z	Shipped assembled 0.1 - Zira series drawers o	in 1 carton. \$18	
arsonal Wardrobe	clearance between	a shelf and top of cabinet. F 3.94 x 0.75 x 0.37 100 x 19 x 9 le style. Silver finish For us	0.25 0.11 e on Newland or Z	Shipped assembled 0.1 - Zira series drawers o	in 1 carton. \$18	
arsonal Wardrobe	clearance between	a shelf and top of cabinet. F 3.94 x 0.75 x 0.37 100 x 19 x 9 le style. Silver finish For us	0.25 0.11 e on Newland or Z	Shipped assembled 0.1 - Zira series drawers o	in 1 carton. \$18	



# N NEWLAND[™]

# **DESKS + TABLES**

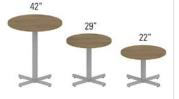
NL42R $42x + x 29$ 1067 x + x 737       111 50.35       9       \$967         nom Table - Round       One-piece round top. Laminate X base. 1° thick top. Shipped easy to assemble in 2 cartons.       NL96BT       96 x 49 x 29 2438 x 1219 x 737       306 138.8       12 0.33       \$1425         nom Table - Boat Shaped       One-piece boat shape top. Two slab laminate bases. 1° thick top. Top tapers to 40°D at the ends. Shipped easy to assemble in 2 cartons.       NL120BT       120 x 48 x 29 3064 x 1219 x 737       193.23 193.23       0.43       \$1952         NL142BT       120 x 48 x 29 3069 x 1219 x 737       193.23 206.84       0.43       \$1952         NL142BT       120 x 48 x 29 3059 x 1219 x 737       206.84       0.43       \$1952         NL142BT       120 x 48 x 29 305 x 1219 x 737       206.84       0.43       \$2128         NL142BT       120 x 48 x 29 305 x 1219 x 737       206.84       0.43       \$2128         NL142BT       120 x 48 x 29 305 x 1219 x 737       206.84       0.43       \$3956         NL30RX22       30 x 30 x 322 314 x 559       40       11.5       \$496         NL30RX22       30 x 30 x 30 x 29 314 x 559       40       14.3       \$496         NL30RX       30 x 30 x 29 314 x 529       40       14.3       \$496         NL30RX       30 x 30 x 29 3	$1067x - x.737$ $50.35$ $0.25$ able - Round       One-piece round top. Laminate X base. 1" thick top. Shipped easy to assemble in 2 cartons.         NL96BT $95 \times 48 \times 29$ $306$ $12$ $$$1425$ able - Boat Shaped       One-piece boat shape top. Two slab laminate bases. 1" thick top. Top tapers to 40"D at the ends. Shipped easy to assemble in 2 cartons.         NL120BT $120 \times 48 \times 29$ $426$ $15.3$ $$$1952$ NL14BT $120 \times 48 \times 29$ $426$ $15.3$ $$$1952$ NL14BT $120 \times 48 \times 29$ $426$ $15.3$ $$$2128$ able - Boat Shaped       NL120BT $120 \times 48 \times 29$ $426$ $15.3$ \$\$1952         NL144BT $144 \times 48 \times 29$ $456$ $15.3$ \$\$2128         able - Boat Shaped       Two-piece boat shape top. Three slab laminate bases. 1" thick top. Top tapers to 40"D at the end. Shipped easy to assemble in 2 cartons. $22"$ high       NL30RX22 $30 \times 30 \times 22$ $40$ $11.5$ \$\$496         NL30RX22 $30 \times 30 \times 22$ $40$ $11.5$ \$\$496 $72 \times 762 \times 76$			W x D x H			
NL96BT       96 x 48 x 29 2438 x 1219 x 737       306 12 38.8       12 0.33       \$1425         om Table - Boat Shaped       One-piece boat shape top. Two slab laminate bases. 1" thick top. Top tapers to 40"D at the ends. Shipped easy to assemble in 2 cartons.       NL120BT       120 x 48 x 29 3048 x 1219 x 737       426 15.3       \$1952 0.43         NL120BT       120 x 48 x 29 3048 x 1219 x 737       426 15.3       \$1952 0.43         NL144BT       144 x 48 x 29 3659 x 1219 x 737       426 20.84       15.3 0.43       \$2128         NL144BT       144 x 48 x 29 3659 x 1219 x 737       40 20.84       0.43       \$2128         Two-piece boat shape top. Three slab laminate bases. 1" thick top. Top tapers to 40"D at the end. Shipped easy to assemble in 2 cartons.       \$2128 206.84       0.43         Z ² high       NL30FX22       30 x 30 x 22 36 x 36 x 22 25.4       40 11.5       \$496 17       \$575 25.4         NL30FX22       30 x 30 x 29 36 x 36 x 22 56       17       \$575 25.4       267         NL30FX       30 x 30 x 29 36 x 36 x 22 56       18.14 0.4       0.4         NL30FX       30 x 30 x 29 36 x 36 x 29 56       56 21 5575       \$575	NU.96BT       96 x 48 x 29 2438 x 1219 x 737       306 138.8       12 0.33       \$1425         able - Boat Shaped       One-piece boat shape top. Two slab laminate bases. 1" thick top. Top tapers to 40"D at the ends. Shipped easy to assemble in 2 cartons.       NI.120BT       120 x 48 x 29 3048 x 1219 x 737       133.23 133.23       0.43         NI.120BT       120 x 48 x 29 3048 x 1219 x 737       193.23 132.3       0.43       \$1952         NI.144BT       144 x 48 x 29 3658 x 1219 x 737       206.84       0.43       \$2128         Two-piece boat shape top. Three slab laminate bases. 1" thick top. Top tapers to 40"D at the end. Shipped easy to assemble in 2 cartons.       NI.144BT       144 x 48 x 29 365 x 1219 x 737       206.84       0.43         Z2" high       NI.30RX22       30 x 30 x 22 36 x 36 x 22 914 x 914 x 559       40 25.4       11.5       \$496 7575         NI.30RX22       30 x 30 x 29 914 x 914 x 737       40 25.4       14.3       \$496 762 x 762 x 737       18.14       0.4 4         Display       762 x 762 x 737       18.14       0.4 4       575 75       1914 x 914 x 737       25.4       0.59         Display       762 x 762 x 737       18.14       0.4 4       757 75       103       14.3       5496 75         Display       762 x 762 x 737       18.14       0.4 4       0.4 4       575 75	2	NL42R				\$967
$2438 \times 1219 \times 737$ $138.8$ $0.33$ Im Table - Boat Shaped       One-piece boat shape top. Two slab laminate bases. 1" thick top. Top tapers to 40"D at the ends. Shipped easy to assemble in 2 cartons.         Im Table - Boat Shaped       NL120BT $120 \times 48 \times 29$ $426$ $15.3$ $$1952$ Im Table - Boat Shaped       NL120BT $120 \times 48 \times 29$ $426$ $15.3$ $$1952$ Im Table - Boat Shaped       NL120BT $120 \times 48 \times 29$ $426$ $15.3$ $$2128$ Im Table - Boat Shaped       NL144BT $144 \times 48 \times 29$ $456$ $15.3$ $$2128$ Im Table - Boat Shaped       Two-piece boat shape top. Three slab laminate bases. 1" thick top. Top tapers to 40"D at the end. Shipped easy to assemble in 2 cartons. $11.5$ $$496$ NL30RX22 $30 \times 30 \times 22$ $40$ $11.5$ $$496$ NL30RX22 $30 \times 30 \times 22$ $40$ $11.5$ $$496$ NL30RX22 $30 \times 30 \times 22$ $56$ $17$ $$575$ NL30RX $30 \times 30 \times 29$ $40$ $14.3$ $$496$ NL30RX $30 \times 30 \times 29$ $40$ $14.3$ $$496$ NL30RX $30 \times 30 \times 29$ $40$	able - Boat Shaped       One-piece boat shape top. Two slab laminate bases. 1" thick top. Top tapers to 40"D at the ends. Shipped easy to assemble in 2 cartons.         NL120BT $120 \times 48 \times 29$ $426$ $15.3$ \$1952         NL142BT $120 \times 48 \times 29$ $426$ $15.3$ \$1952         NL144BT $120 \times 48 \times 29$ $426$ $15.3$ \$1952         NL144BT $144 \times 48 \times 29$ $456$ $15.3$ \$2128         NL144BT $144 \times 48 \times 29$ $456$ $15.3$ \$2128         NL142BT $144 \times 48 \times 29$ $456$ $15.3$ \$2128         NL142BT $144 \times 48 \times 29$ $456$ $15.3$ \$2128         NL142BT $144 \times 48 \times 29$ $456$ $15.3$ \$2128         NL142BT $144 \times 48 \times 29$ $456$ $15.3$ \$2128         NL36RX 22 $30 \times 30 \times 22$ $40$ $11.5$ \$496         NL30RX 22 $30 \times 30 \times 22$ $56$ $17$ \$575         NL30RX $30 \times 30 \times 22$ $40$ $14.3$ \$496         NL30RX $30 \times 30 \times 22$ $56$ $17$ \$575         NL30RX $30 \times 30 \times 22$ </td <td>om Table - Round</td> <td>One-piece round</td> <td>top. Laminate X base. 1" thick</td> <td>k top. Shipped e</td> <td>easy to assemble ir</td> <td>o 2 cartons.</td>	om Table - Round	One-piece round	top. Laminate X base. 1" thick	k top. Shipped e	easy to assemble ir	o 2 cartons.
Shipped easy to assemble in 2 cartons.         NL120BT       120 x 48 x 29       426       15.3       \$1952         3048 x 1219 x 737       193.23       0.43         NL144BT       144 x 48 x 29       456       15.3       \$2128         nom Table - Boat Shaped       Two-piece boat shape top. Three slab laminate bases. 1" thick top. Top tapers to 40"D at the end. Shipped easy to assemble in 2 cartons.         22" high       NL36RX22       30 x 30 x 22       40       11.5       \$496         NL36RX22       30 x 30 x 29       40       14.3       \$496         NL30RX       30 x 30 x 29       40       14.3       \$496         NL30RX       30 x 30 x 29       40       14.4       575         914 x 914 x 737       25.4       0.59       575	Shipped easy to assemble in 2 cartons.         NL120BT       120 x 48 x 29       426       15.3       \$1952         3048 x 1219 x 737       193.23       0.43       \$1952         NL144BT       144 x 48 x 29       456       15.3       \$2128         able - Boat Shaped       Two-piece boat shape top. Three slab laminate bases. 1* thick top. Top tapers to 40°D at the end. Shipped easy to assemble in 2 cartons.       NL30RX22       30 x 30 x 22       40       11.5       \$496         22° high       NL30RX22       30 x 30 x 22       40       11.5       \$496         NL30RX22       30 x 30 x 22       56       17       \$575         NL30RX22       30 x 30 x 29       40       14.3       \$496         NL30RX       30 x 30 x 29       40       14.3       \$496         NL30RX       30 x 30 x 29       40       14.3       \$496         NL30RX       30 x 30 x 29       40       14.3       \$496         NL30RX       30 x 30 x 29       40       14.3       \$496         NL30RX       30 x 30 x 29       6       21.5       \$703         NL30RX       30 x 30 x 29       64       21.5       \$703		NL96BT				\$1425
Joint Table - Boat Shaped       Two-piece boat shape top. Three slab laminate bases. 1" thick top. Top tapers to 40"D at the end. Shipped easy to assemble in 2 cartons.         22" high       NL30RX22       30 x 30 x 22       40       11.5       \$496         NL30RX22       36 x 36 x 22       56       17       \$575         914 x 914 x 559       25.4       0.48         29" high       NL30RX       30 x 30 x 29       40       14.3       \$496         NL30RX       30 x 30 x 29       40       14.3       \$496         NL30RX       30 x 30 x 29       40       14.3       \$496         NL30RX       30 x 30 x 29       56       21       \$575         914 x 914 x 737       25.4       0.59       \$575	$3658 \times 1219 \times 737$ $206.84$ $0.43$ Two-piece boat shape top. Three slab laminate bases. 1" thick top. Top tapers to 40"D at the end. Shipped easy to assemble in 2 cartons. <b>22" high</b> NL30RX22 $30 \times 30 \times 22$ $40$ $11.5$ \$496         NL36RX22 $30 \times 30 \times 22$ $40$ $11.5$ \$496 <b>22" high</b> NL36RX22 $36 \times 36 \times 22$ $56$ $17$ \$575 <b>29" high</b> NL36RX $20 \times 30 \times 29$ $40$ $14.3$ \$496         NL36RX $30 \times 30 \times 29$ $40$ $14.3$ \$496         NL36RX $30 \times 30 \times 29$ $40$ $14.3$ \$496       NL36RX $36 \times 36 \times 29$ $56$ $21$ \$575 $914 \times 914 \times 737$ $25.4$ $0.59$ NL42RX $42 \times 42 \times 29$ $64$ $21.5$ </td <td>om Table - Boat Shaped</td> <td>Shipped easy to</td> <td>assemble in 2 cartons. 120 x 48 x 29</td> <td>426</td> <td>15.3</td> <td></td>	om Table - Boat Shaped	Shipped easy to	assemble in 2 cartons. 120 x 48 x 29	426	15.3	
Shipped easy to assemble in 2 cartons. <b>22" high</b> NL30RX22       30 x 30 x 22       40       11.5       \$496         762 x 762 x 559       18.14       0.32         NL36RX22       36 x 36 x 22       56       17       \$575         914 x 914 x 559       25.4       0.48       29" high         NL30RX       30 x 30 x 29       40       14.3       \$496         762 x 762 x 737       18.14       0.4         NL30RX       30 x 30 x 29       40       14.3       \$496         762 x 762 x 737       18.14       0.4         NL36RX       36 x 36 x 29       56       21       \$575         914 x 914 x 737       25.4       0.59       0.59       0.59	Shipped easy to assemble in 2 cartons. <b>22" high</b> NL30RX22       30 x 30 x 22       40       11.5       \$496         NL30RX22       36 x 36 x 22       56       17       \$575         NL36RX22       36 x 36 x 22       56       17       \$575 <b>29" high</b> NL30RX       30 x 30 x 29       40       14.3       \$496         762 x 762 x 737       18.14       0.4         NL30RX       30 x 30 x 29       40       14.3       \$496         NL30RX       30 x 30 x 29       40       14.3       \$496         NL30RX       30 x 30 x 29       56       21       \$575         914 x 914 x 737       25.4       0.59       575       573         NL42RX       42 x 42 x 29       64       21.5       \$703		NL144BT				\$2128
NL30RX22       30 x 30 x 22       40       11.5       \$496         762 x 762 x 559       18.14       0.32         NL36RX22       36 x 36 x 22       56       17       \$575         914 x 914 x 559       25.4       0.48       56       56 <b>29" high</b> NL30RX       30 x 30 x 29       40       14.3       \$496         762 x 762 x 737       18.14       0.4       575         NL30RX       36 x 36 x 29       56       21       \$575         914 x 914 x 737       25.4       0.59       56       21	NL30RX22       30 x 30 x 22       40       11.5       \$496         762 x 762 x 559       18.14       0.32         NL36RX22       36 x 36 x 22       56       17       \$575         914 x 914 x 559       25.4       0.48       56       56         29" high         NL30RX       30 x 30 x 29       40       14.3       \$496         762 x 762 x 737       18.14       0.4       575         762 x 762 x 737       18.14       0.4       575         914 x 914 x 737       25.4       0.59       575         914 x 914 x 737       25.4       0.59       575         914 x 914 x 737       25.4       0.59       575         NL42RX       42 x 42 x 29       64       21.5       \$703	om Table - Boat Shaped	Shipped easy to a		bases. 1" thick	top. Top tapers to	40"D at the end.
NL36RX22       36 x 36 x 22 914 x 914 x 559       56 25.4       17 0.48       \$575         29" high       NL30RX       30 x 30 x 29 762 x 762 x 737       40       14.3       \$496         NL30RX       36 x 36 x 29 914 x 914 x 737       56       21       \$575	NL36RX22       36 x 36 x 22 914 x 914 x 559       56 25.4       17 0.48       \$575         29" high       NL30RX       30 x 30 x 29 762 x 762 x 737       40       14.3       \$496         NL36RX       36 x 36 x 29 914 x 914 x 737       56       21       \$575         914 x 914 x 737       25.4       0.59       64       21.5       \$703						\$496
NL30RX         30 x 30 x 29         40         14.3         \$496           762 x 762 x 737         18.14         0.4           NL36RX         36 x 36 x 29         56         21         \$575           914 x 914 x 737         25.4         0.59         \$575	NL30RX     30 x 30 x 29     40     14.3     \$496       762 x 762 x 737     18.14     0.4       NL36RX     36 x 36 x 29     56     21     \$575       914 x 914 x 737     25.4     0.59     \$703		NL36RX22	36 x 36 x 22	56	17	\$575
762 x 762 x 737         18.14         0.4           NL36RX         36 x 36 x 29         56         21         \$575           914 x 914 x 737         25.4         0.59         \$575	762 x 762 x 737       18.14       0.4         NL36RX       36 x 36 x 29       56       21       \$575         914 x 914 x 737       25.4       0.59       703         NL42RX       42 x 42 x 29       64       21.5       \$703		29" high				
NL36RX 36 x 29 56 21 <b>\$575</b> 914 x 914 x 737 25.4 0.59	NL36RX         36 x 36 x 29         56         21         \$575           914 x 914 x 737         25.4         0.59         703           NL42RX         42 x 42 x 29         64         21.5         \$703						\$496
	NL42RX 42 x 42 x 29 64 21.5 <b>\$703</b>						¢F7F
			NL36RX				\$2/2

30 x 30 x 42

36 x 36 x 42

762 x 762 x 1067

914 x 914 x 1067



42" high

NL30RX42

NL36RX42

Round Table - X- Base

One piece round 1" thick thermally fused laminate top with painted steel X-base; (X-base column 2.5" square with 1" x 2" rectangular feet, leveling glides and end caps to complement painted finish included). Shipped easy to assemble in 2 cartons.

20.6

0.58

30.4

0.86

40

18.14

56 *25.4* 



\$518

\$625

## **DESKS + TABLES**

BOA

# **NEWLAND[™] N**

DROOM AND MULTI-PURPOSE TABLES	MODEL #	DIMENSIONS	WEIGHT	VOLUME	LIST PRICE
		W x D x H			
	22" high				
	NL30SX22	30 x 30 x 22	45	11.5	\$496
		762 x 762 x 559	20.41	0.32	
	NL36SX22	36 x 36 x 22	64	17	\$575
		914 x 914 x 559	29.03	0.48	
	29" high				
	NL30SX	30 x 30 x 29	45	14.3	\$496
		762 x 762 x 737	20.41	0.4	
	NL36SX	36 x 36 x 29	64	21	\$575
		914 x 914 x 737	29.03	0.59	
	NL42SX	42 x 42 x 29	78	21.5	\$703
42"		1067 x 1067 x 737	35.38	0.6	
29" 22"	42" high				
and the second se	NL30SX42	30 x 30 x 42	45	20.6	\$518
		762 x 762 x 1067	20.41	0.58	
	NL36SX42	36 x 36 x 42	64	30.4	\$625
		914 x 914 x 1067	29.03	0.86	

One piece square 1" thick thermally fused laminate top with painted steel X-base; (X-base column 2.5" square with 1" x 2' rectangular feet, leveling glides and end caps to complement painted finish included). Shipped easy to assemble in 2 cartons.

NL2819PPT	27.5 x 19 x 28.3-43.8	34.8	3.2	\$513	
	699 x 483 x 719-1113	15.79	0.09		

Pneumatic height adjustable personal table with two locking casters. Range of adjustability with 1" thick thermally fused laminate top is 28.3" to 43.8"H. Weight capacity of 17.5 lbs. Tungsten base only. Square tube detailing complements the

Newland series desking components. Shipped easy to assemble in 2 cartons.						
NL4824FT	48 x 24 x 29.5	61.9	4.7	\$690		
	1219 x 610 x 749	28.08	0.13			
NL6024FT	60 x 24 x 29.5	73.7	5.4	\$724		

1524 x 610 x 749

1829 x 610 x 749

72 x 24 x 29.5

NL7224FT

Flip-top table with 1" thick thermally fused laminate top with factory installed inserts to connect the leg assembly. Y-legs and integral modesty panel in Tungsten finish only. Locking casters. 5.25" nesting creep per table when flipped and stored. Shipped easy to assemble in 3 cartons.

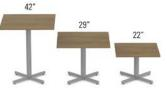
33.43

85.6

38.83

0.15

6 0.16 \$754



Square Table - X- Base



#### **Height Adjustable Personal Table**

#### TRAINING TABLES



Flip-Top Table



# N NEWLAND[™]

# **DESKS + TABLES**

#### PRIVACY PANELS

#### **GENERAL INFORMATION**

- · Ideal for height adjustable or freestanding table desks.
- Install quickly and simply onto the front, back or side edge of a 1" or 1 ¹/₁₆" thick worksurface.
- Upmount and undermount orientations available: fabric panels are specific to orientation; PET Felt panels can be mounted upwards or undermount.
- It is recommended to select a privacy panel 6" less in width than the surface it is being mounting on. The underside or top side of the surface mounting to should have a minimum 3" depth free and clear along the length of the surface for mounting.
- Finished height 13.25" with mounting brackets. 12.5" without mounting brackets.

#### FABRIC PRIVACY PANELS

- Frameless and non-tackable
- Available in the following fabrics:
- Anchorage, Carrera, Fusion, Jenny, Urban and Waterfall

#### PET FELT PRIVACY SCREEN

PRIVACY PANELS

- 9mm thick PET Felt, 100% PET polyester fibre.
- Tackable felt-like finish, in the following finishes: MST Mist SFR Sunflower PWT Pewter LAP Lanis

GPH Graphite RBY Ruby	1 VV I	I GVVLGI	LAI	Lapis
	GPH	Graphite	RBY	Ruby



MODEL #	DIMENSIONS MM	WEIGHT KG	VOLUME ''MT'	LIST PRICE	
	W x D x H				
ML1324DMF	24 x 0.5 x 13.25	2.6	0.4	\$458	
	610 x 13 x 337	1.18	0.01		
ML1330DMF	30 x 0.5 x 13.25	3	0.5	\$460	
	762 x 13 x 337	1.36	0.01		
ML1336DMF	36 x 0.5 x 13.25	3.6	0.6	\$494	
	914 x 13 x 337	1.63	0.01		
ML1342DMF	42 x 0.5 x 13.25	4.2	0.7	\$529	
	1067 x 13 x 337	1.91	0.01		
ML1348DMF	48 x 0.5 x 13.25	4.8	0.8	\$530	
	1219 x 13 x 337	2.18	0.02		
ML1354DMF	54 x 0.5 x 13.25	5.4	0.9	\$565	
	1372 x 13 x 337	2.45	0.02		
ML1360DMF	60 x 0.5 x 13.25	6	1	\$759	
	1524 x 13 x 337	2.72	0.02		
ML1366DMF	66 x 0.5 x 13.25	6.6	1.1	\$785	
	1676 x 13 x 337	2.99	0.03		

..... IB

PRIVACY PANEL CLAMPS

66" wide panels.

worksurface with three screws.

**PRIVACY PANEL AND SCREENS** 

with lonic benching kits - see page 110.

sided table desk. For brackets, see page 113.

· Each clamp is a two-piece die-cast assembly in Silver finish and are affixed to the

MLxxUMF privacy panels and MVLPET felt screens may be used as center dividers

• Adapter brackets are required to center mount the panels/screens between dual

-- FT ³

Two brackets are included with 24" to 54" wide panels; three clamps with 60" and

**Fabric Privacy Panel - Upmount** 

Mounts to a 1" or 1  $^{1}/_{16}$ " thick worksurface. Mounting brackets included. If using a privacy panel with a monitor arm, the mounting style of the arm should be grommet mount or freestanding. These privacy panels cannot be used with edge clamp style monitor arms. Not for use with lonic benching kits. Shipped easy to assemble in 1 carton.



## **DESKS + TABLES**

**PRIVACY PANELS** 

# **NEWLAND[™] N**



**Fabric Privacy Panel - Undermount** 

MODEL #		WEIGHT KG	VOLUME MT'	LIST PRICE	
	W x D x H				
ML1324UMF	24 x 0.5 x 13.25	2.6	0.4	\$458	
	610 x 13 x 337	1.18	0.01		
ML1330UMF	30 x 0.5 x 13.25	3	0.5	\$460	
	762 x 13 x 337	1.36	0.01		
ML1336UMF	36 x 0.5 x 13.25	3.6	0.6	\$494	
	914 x 13 x 337	1.63	0.01		
ML1342UMF	42 x 0.5 x 13.25	4.2	0.7	\$529	
	1067 x 13 x 337	1.91	0.01		
ML1348UMF	48 x 0.5 x 13.25	4.8	0.8	\$530	
	1219 x 13 x 337	2.18	0.02		
ML1354UMF	54 x 0.5 x 13.25	5.4	0.9	\$565	
	1372 x 13 x 337	2.45	0.02		
ML1360UMF	60 x 0.5 x 13.25	6	1	\$759	
	1524 x 13 x 337	2.72	0.02		
ML1366UMF	66 x 0.5 x 13.25	6.6	1.1	\$785	
	1676 x 13 x 337	2.99	0.03		

Mounts to a 1" or 1 1/16" thick worksurface. Mounting brackets included. To add privacy panels to lonic benching kits (pages 110-112), use undermount privacy panels with adapter brackets MVLPPABx (page 113). If using a privacy panel with a monitor arm, the mounting style of the arm should be grommet mount or freestanding. These privacy panels cannot be used with edge clamp style monitor arms. Shipped easy to assemble in 1 carton.

Set of 1 MVLPET42-1	42 x 0.36 x 13.25	2.6	0.8	\$294	
	1067 x 9 x 337	1.18	0.02	ΨΖJŦ	
MVLPET48-1	48 x 0.36 x 13.25	3.3	0.9	\$309	
	1219 x 9 x 337	1.5	0.02		
MVLPET54-1	54 x 0.36 x 13.25	3.6	1	\$396	
	1372 х 9 х 337	1.63	0.02		
MVLPET60-1	60 x 0.36 x 13.25	3.8	1.1	\$409	
	1524 x 9 x 337	1.72	0.03		
MVLPET66-1	66 x 0.36 x 13.25	4.5	1.3	\$482	
	1676 x 9 x 337	2.04	0.03		
Set of 4					
MVLPET42-4	42 x 0.36 x 13.25	9.5	0.8	\$1123	
	1067 x 9 x 337	4.31	0.02		
MVLPET48-4	48 x 0.36 x 13.25	11.9	1	\$1175	
	1219 x 9 x 337	5.4	0.02		
MVLPET54-4	54 x 0.36 x 13.25	12.8	1.1	\$1517	
	1372 x 9 x 337	5.81	0.03		
MVLPET60-4	60 x 0.36 x 13.25	13.8	1.2	\$1561	
	1524 x 9 x 337	6.26	0.03		
MVLPET66-4	66 x 0.36 x 13.25	16.2	1.3	\$1840	
	1676 x 9 x 337	7.35	0.03		

Mounts to 1" thick laminate surface, may be installed as undermount or up mount position. Mounting brackets included. Secured with wood screws, will mar the top surface when installed in upmount position. If using a privacy panel with a monitor arm, the mounting style of the arm should be grommet mount or freestanding. These privacy panels cannot be used with edge clamp style monitor arms. Shipped easy to assemble in 1 carton.



**PET Felt Privacy Screen** 



# N NEWLAND[™] QUICK ASSEMBLY HEIGHT ADJUSTABLE TABLES

# **DESKS + TABLES**

# QUICK ASSEMBLY ELECTRIC HEIGHT ADJUSTABLE TABLES

# **GENERAL INFORMATION**

- · Quick assembly electric height adjustable bases with leg columns preassembled to telescopic cross bar assembly including electric motors. Unfold leg columns. attach feet and worksurface support to base; fasten assembly to top; plug in connections and start to use.
- 3-stage base. Range of adjustability with 1" thick top is 22.6" to 48.2"H.
- 3rd leg kits available for height adjustable L-shaped configurations.
- Easy to use up-down controller with digital read-out and four memory programmable positions.
- Tops are available in 10 laminate finishes.
- May be specified as complete tables or may order tops and bases separately.
- Dual motor with 265 lbs. lift capacity; 330 lbs. lift capacity with return kit.
- Anti-collision sensor.
- Standby power consumption 0.1W. Active power consumption 220W.
- Operates at 1.2" per second.
- · Operating decibel 42db.
- 8' long power cord.

- Meets applicable ANSI/BIFMA x5.5 standards.
- Laminate tops covered by Global's lifetime warranty. Five-year warranty on base components including electrical components and motorized parts.
- ETL/CETL and Greenquard Certified

# TOP FINISHES

ACJ	Absolute Acajou	NGL	Noce Grigio
ASN	Asian Night	NEL	Noce Leggero
DES	Dark Espresso	NML	Noce Medio
DWT	Designer White	WHC	White Chocolate
NBL	Noce Biondo	WCR	Winter Cherry

# CONSTRUCTION

- 1" thick tops are made from 45 lb. density particle board covered with high performance thermally fused laminate and matching 2mm edge.
- Frame and legs are made from steel tubing and flat steel components, available in Black (BLK), Designer White (DWT) or Tungsten (TUN).
- T-leg with flat foot design includes adjustable levelers.
- Telescopic support beam accommodates:
- 2-legged tables from 46" to 76" wide tops, 23" to 29" deep.
- Return kits accommodate 35" to 42" wide tops.

# TOP DIMENSIONS

· All worksurfaces are dimensioned to allow 1" gap around perimeter in a nominal footprint.

JICK ASSEMBLY ELECTRIC HAT	MODEL #		WEIGHT KG	VOLUME MT'	LIST PRICE
		W x D x H			
	NL48243QHT	46 x 23 x 22.6-48.2	108	5	\$1313
		1168 x 584 x 574-1224	48.99	0.14	
	NL60243QHT	58 x 23 x 22.6-48.2	116	5	\$1330
		1473 x 584 x 574-1224	52.62	0.14	
	NL72243QHT	70 x 23 x 22.6-48.2	124	6	\$1351
		1778 x 584 x 574-1224	56.25	0.16	
	NL60303QHT	58 x 29 x 22.6-48.2	126	6	\$1355
		1473 x 737 x 574-1224	57.15	0.16	
	NL72303QHT	70 x 29 x 22.6-48.2	136.2	6.5	\$1383
		1778 x 737 x 574-1224	61.78	0.18	

3-stage base with 1" thick laminate top with matching 2mm edge. Black, Designer White or Tungsten base. Shipped easy to assemble in 2 cartons.

T	Γ	
~		

**Return Kit - 3-Stage** 

NL36243QHR 35 x 23 x 22.6-48.2 81.3 3.6 \$864 36.88 0.1 889 x 584 x 574-1224 NL42243QHR 41 x 23 x 22.6-48.2 85.3 3.8 \$882 1041 x 584 x 574-1224 38.69 0.1

3-stage height adjustable 3rd leg return kits to use with NLxxxx30HT tables only. 1" thick laminate top with matching 2mm edge. Black, Designer White or Tungsten base. Shipped easy to assemble in 2 cartons.



# **DESKS + TABLES**

# ELECTRIC HEIGHT ADJUSTABLE TABLES

# WARRANTY

Customer assumes full responsibility for the attachment method of worksurfaces that were not purchased as part of a complete table assembly. Failure to secure the worksurface capable of supporting the load capacity tested to may result in property damage and/or personal injury. Customer agrees to indemnify and hold harmless Global Upholstery Co. Inc., its affiliates, subsidiaries, officers, directors, employees and shareholders (collectively "Global") from and against any lawsuits or threat of lawsuits and all liabilities, direct or implied, claims, proceedings, actions, causes of action, damages, losses, costs and expenses, including, without limitation, legal fees whatsoever which Global may suffer or incur as a result of fulfilling your product order. Customer acknowledges that product not purchased as a complete table assembly will not be covered under Global's Lifetime Warranty.

ELECTRIC HAT COMPONENTS	MODEL #		WEIGHT KG	VOLUME MT'	LIST PRICE	
		W x D x H				
	MLIR30B	42.5 x 22.8 x 21.6-47.2	77.2	2.9	\$1049	
r I		1080 x 579 x 549-1199	35.02	0.08		

**Quick Assembly Electric HAT -**3-Stage, 2-Leg Base Only

Quick assembly 2-leg, 3-stage electric height adjustable table base. Beam and leg columns with motors are preassembled. Unfold leg columns and lock into place. For use with NLxxxxHAT tops (see below). Range of adjustability without 1" thick top is 21.6" to 47.2"H. Width adjustable for 46"W to 76"W tops. Specify base finish: Black (BLK), Designer White (DWT) or Tungsten (TUN). Shipped partially assembled in 1 carton.

NL4623HAT	46 x 23 x 1	31	2.1	\$264	
	1168 x 584 x 25	14.06	0.05	Ψ <b>L</b> OT	
NL5223HAT	52 x 23 x 1	35	2.3	\$271	
	1321 x 584 x 25	15.88	0.06		
NL5823HAT	58 x 23 x 1	39	2.5	\$281	
	1473 x 584 x 25	17.69	0.07		
NL6423HAT	64 x 23 x 1	43	2.8	\$292	
	1626 x 584 x 25	19.5	0.07		
NL7023HAT	70 x 23 x 1	47	3	\$302	
	1778 x 584 x 25	21.32	0.08		
NL4629HAT	46 x 29 x 1	39	2.4	\$281	
	1168 x 737 x 25	17.69	0.06		
NL5229HAT	52 x 29 x 1	44	2.7	\$292	
	1321 x 737 x 25	19.96	0.07		
NL5829HAT	58 x 29 x 1	49	3	\$306	
	1473 x 737 x 25	22.23	0.08		
NL6429HAT	64 x 29 x 1	54	3.3	\$317	
	1626 x 737 x 25	24.49	0.09		
NL7029HAT	70 x 29 x 1	59	3.6	\$334	
	1778 x 737 x 25	26.76	0.1		

For use with MLIR30B as a primary top. 1" thick laminate top with matching 2mm edge.

MLIR30R	- x 22.8 x 21.6-47.2	57.3	2	\$646
	- x 579 x 549-1199	25.99	0.05	

Quick assembly 3-stage 3rd leg kit. Use with 3-stage height adjustable table base MLIR30B to create L-shaped configurations. For use with NL3523RHT or NL4123RHT tops (see below). 3rd leg kit worksurface support is adjustable to accept top widths from 35" to 42" wide x 23" deep. Specify base finish: Black (BLK), Designer White (DWT) or Tungsten (TUN). Shipped in 1 carton (assembly required).

NL3523RHT	35 x 23 x 1	24	1.6	\$218
	889 x 584 x 25	10.89	0.04	
NL4123RHT	41 x 23 x 1	28	1.8	\$236
	1041 x 584 x 25-1149	12.7	0.05	

For use with MLIR30R to create return for MLIR30B only with primary top (NLxxxxHAT). 1" thick laminate top with matching 2mm edge.



### **Tops For Use with 2 Leg Bases**



**Quick Assembly Electric HAT -**3-Stage, 3rd Leg Kit Only



**Return Tops For Use with 3rd Leg Kit** 



# **IONIC[™] BENCHING**

# **DESKS + TABLES**

# BENCHING SOLUTIONS

# **GENERAL INFORMATION**

- Simplified benching solutions, double-sided straight line applications.
- Meets all applicable ANSI/BIFMA X5.5 desking standards.

# WORKSURFACES

- 1" thick thermally fused laminate with matching 2mm thick edge band; 45 lb. density particle board core.
- Available in all the lonic benching laminate finishes.
- Worksurfaces are equipped with factory installed inserts for a metal-to-metal leg connection.

# METAL LEGS

- 2" square tube post legs with 1" x 2" cross bar in an H-leg configuration.
- Available in Black (**TBL**), Designer White (**TDW**) or Tungsten (**TTU**) paint finishes, Sandtex finish applied for durability.

# **BENCHING KITS**

- Kits have been created for ease of specifying and ordering; each kit also includes all the necessary hardware for installation.
- **Freestanding** dual sided table desks include two worksufaces with support stiffeners and two legs for end conditions.
- **Quad** pack dual sided table desks include two dual sided table desks four workstations consisting of four worksurfaces with support stiffeners, two end legs and one middle leg for shared condition between two side-by-side top sets.
- Quad packs may be extended with **extender kits** consisting of two worksurfaces with support stiffeners and one leg for shared condition between two side-by-side tops sets. Extender kits are to be installed in the middle position(s) sharing a leg between side-by-side top sets.

# PRIVACY SCREENS

- 2.5" center gap between dual sided table desks accommodates privacy screens.
- Privacy screens are available in fabric wrapped and PET Felt options. Refer to Newland privacy panels on pages 106-107.
- Recommend privacy screens be 6" shorter than the worksurfaces. For example, if worksurfaces are 60"W, use 54"W privacy panels.
- Adapter brackets are required to mount the privacy screens between dual sided table desks.

# CABLE MANAGEMENT

- Wire cable management baskets are available to provide cable management and/or lay-in capability for power distribution solution.
- Cable baskets are to be installed on the underside centered between tops on dual sided table desks.

# GROMMETS

- Tops for all kits are standard with no grommets.
- Optional grommets are available in standard worksurface locations. One position per kit may be specified; all tops in each kit ordered will have the same grommet position. Order as: FOG1, FOG2 or FOG3. Add \$192 for freestanding (MLxxxxDST) and extender (MLxxxxDSE) dual sided table desks. Add \$383 for quad pack dual sided table desks (MLxxxxDSQ).

 FOG grommet cap and sleeve may be removed on-site to accommodate Cove mini power unit MVCOVSM2B/S or MVCOVS1UB/S as an alternative to bring power and/or USB charging to the desktop (see page 123).

# LAMINATE FINISHES

ACJ	Absolute Acajou	NBL	Noce Biondo
ASN	Asian Night	NGL	Noce Grigio
AWC	Avant Cherry	NEL	Noce Leggero
AWH	Avant Honey	NML	Noce Medio
CMB	Clear Maple	WHC	White Chocolate
DES	Dark Espresso	WCR	Winter Cherry
DWT	Designer White		

BENCHING KITS	MODEL #		WEIGHT KG	VOLUME ^{FT 3}	LIST PRICE
		W x D x H			
	ML4850DST	48 x 50.4 x 29	151	10.9	\$1418
		1219 x 1280 x 737	68.49	0.3	
	ML5450DST	54 x 50.4 x 29	161	11.5	\$1484
		1372 x 1280 x 737	73.03	0.32	
	ML6050DST	60 x 50.4 x 29	171	12	\$1546
		1524 x 1280 x 737	77.56	0.33	
	ML6650DST	66 x 50.4 x 29	181	12.5	\$1612
		1676 x 1280 x 737	82.1	0.35	
	ML7250DST	72 x 50.4 x 29	191	13	\$1652
		1829 x 1280 x 737	86.64	0.36	

Freestanding Dual Sided Table Desks, 24"D

Each kit includes two 24"D worksurfaces and pair of legs for freestanding dual sided table desk. Not to be used with extender table desks. Support stiffeners included are for end-to-end leg condition. Shipped easy to assemble in 3 cartons.



# **DESKS + TABLES**

**BENCHING KITS** 

# IONIC[™] BENCHING I



# Freestanding Dual Sided Table Desks, 30"D



# Quad Pack Dual Sided Table Desks, 24"D



# Quad Pack Dual Sided Table Desks, 30"D



Extender for Dual Sided Table Desks, 24"D

MODEL #	DIMENSIONS MM	WEIGHT KG	VOLUME MT3	LIST PRICE
	W x D x H			
ML4862DST	48 x 62.4 x 29	180	13.2	\$1594
	1219 x 1585 x 737	81.65	0.37	
ML5462DST	54 x 62.4 x 29	192	13.8	\$1622
	1372 x 1585 x 737	87.09	0.39	
ML6062DST	60 x 62.4 x 29	205	14.5	\$1684
	1524 x 1585 x 737	92.99	0.41	
ML6662DST	66 x 62.4 x 29	218	15.1	\$1762
	1676 x 1585 x 737	98.88	0.42	
ML7262DST	72 x 62.4 x 29	230	15.8	\$1790
	1829 x 1585 x 737	104.33	0.44	

Each kit includes two 30°D worksurfaces and pair of legs for freestanding dual sided table desk. Not to be used with extender table desks. Support stiffeners included are for end-to-end leg condition. Shipped easy to assemble in 3 cartons.

ML9650DSQ	96 x 50.4 x 29	275	19	\$2605	
	2438 x 1280 x 737	124.74	0.53		
ML10850DSQ	108 x 50.4 x 29	295	20.1	\$2733	
	2743 x 1280 x 737	133.81	0.56		
ML12050DSQ	120 x 50.4 x 29	315	21.1	\$2861	
	3048 x 1280 x 737	142.88	0.59		
ML13250DSQ	132 x 50.4 x 29	335	22.1	\$2993	
	3353 x 1280 x 737	151.95	0.62		
ML14450DSQ	144 x 50.4 x 29	355	23.2	\$3073	
	3658 x 1280 x 737	161.03	0.65		

Four-pack dual sided table desks; each kit includes four 24"D worksurfaces, a pair of end legs and one middle leg to be shared between pairs of tops. Use as is for a four-station cluster or can be used with 50.4"D extender tables (MLxx50DSE) installed in the middle position. Support stiffeners included are for end-to-shared leg condition. Shipped easy to assemble in 6 cartons.

ML9662DSQ	96 x 62.4 x 29	330	23	\$2930	
	2438 x 1585 x 737	149.69	0.65		
ML10862DSQ	108 x 62.4 x 29	354	24.3	\$2990	
	2743 x 1585 x 737	160.57	0.68		
ML12062DSQ	120 x 62.4 x 29	380	25.5	\$3122	
	3048 x 1585 x 737	172.37	0.72		
ML13262DSQ	132 x 62.4 x 29	406	26.8	\$3250	
	3353 x 1585 x 737	184.16	0.75		
ML14462DSQ	144 x 62.4 x 29	430	28.1	\$3326	
	3658 x 1585 x 737	195.04	0.79		

Four-pack dual sided table desks; each kit includes four 30"D worksurfaces, a pair of end legs and one middle leg to be shared between pairs of tops. Use as is for a four-station cluster or can be used with 62.4"D extender tables (MLxx62DSE) installed in the middle position. Support stiffeners included are for end-to-shared leg condition. Shipped easy to assemble in 6 cartons.

ML4850DSE	48 x 50.4 x 29	124	8.1	\$1185	
IVIE-000D0E	1219 x 1280 x 737	56.25	0.22	φ1105	
ML5450DSE	54 x 50.4 x 29	134	8.6	\$1251	
	1372 x 1280 x 737	60.78	0.24		
ML6050DSE	60 x 50.4 x 29	144	9.1	\$1315	
	1524 x 1280 x 737	65.32	0.25		
ML6650DSE	66 x 50.4 x 29	154	9.6	\$1379	
	1676 x 1280 x 737	69.85	0.27		
ML7250DSE	72 x 50.4 x 29	164	10.1	\$1421	
	1829 x 1280 x 737	74.39	0.28		

Each kit includes two 24"D worksurfaces and one leg for shared condition, to be used with quad packs MLxx50DSQ to extend the number of workstations. No limit to the number of extender packs that can be joined together. Support stiffeners included are for shared middle leg condition. Extender kits are not to be installed in an end position. Shipped easy to assemble in 3 cartons.

# **IONIC[™] BENCHING**

I

BENCH

# **DESKS + TABLES**

G KITS MODEL #	DIMENSIONS "		VOLUME MT'	LIST PRICE
	W x D x H			
ML4862D	OSE 48 x 62.4 x 29	150	9.8	\$1342
	1219 x 1585 x	737 68.04	0.27	
ML5462E	OSE 54 x 62.4 x 29	162	10.4	\$1362
	1372 x 1585 x .	737 73.48	0.29	
ML6062E	OSE 60 x 62.4 x 29	175	11.1	\$1434
	1524 x 1585 x .	737 79.38	0.31	
ML6662E	OSE 66 x 62.4 x 29	188	11.7	\$1496
	1676 x 1585 x .	737 85.28	0.33	
ML7262E	OSE 72 x 62.4 x 29	200	12.4	\$1538
	1829 x 1585 x .	737 90.72	0.35	

Extender for Dual Sided Table Desks, 30"D

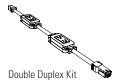
Each kit includes two 30"D worksurfaces and one leg for shared condition, to be used with quad packs MLxx62DSQ to extend the number of workstations. No limit to the number of extender packs that can be joined together. Support stiffeners included are for shared middle leg condition. Extender kits are not to be installed in an end position. Shipped easy to assemble in 3 cartons.

# BENCHING ACCESSORIES





### Wire Management Cable Baskets





Single-Circuit 3-Prong Feed

Double Duplex Kit w/Infeed for Freestanding Dual Sided Table Desk Kits

Set of 2				
ML48WCB2	40 x 8 x 1	3.6	0.32	\$341
	1016 x 203 x 25	1.63	0.01	
ML54WCB2	46 x 8 x 1	4.3	0.37	\$373
	1168 x 203 x 25	1.95	0.01	
ML60WCB2	52 x 8 x 1	4.8	0.41	\$418
	1321 x 203 x 25	2.18	0.01	
ML66WCB2	58 x 8 x 1	5.3	0.46	\$482
	1473 x 203 x 25	2.4	0.01	
ML72WCB2	64 x 8 x 1	5.9	0.51	\$472
	1626 x 203 x 25	2.68	0.01	
Set of 4				
ML48WCB4	40 x 8 x 1	7.2	0.64	\$638
	1016 x 203 x 25	3.27	0.01	
ML54WCB4	46 x 8 x 1	8.6	0.73	\$688
	1168 x 203 x 25	3.9	0.02	
ML60WCB4	52 x 8 x 1	9.6	0.83	\$778
	1321 x 203 x 25	4.35	0.02	
ML66WCB4	58 x 8 x 1	10.6	0.92	\$804
	1473 x 203 x 25	4.81	0.02	
ML72WCB4	64 x 8 x 1	11.8	1.02	\$869
	1626 x 203 x 25	5.35	0.02	

Model number indicates width of worksurface to be used with. Basket is 8" smaller than the top width. Black only. Includes spring steel mounting brackets, allowing basket to swing down from either side for easy access. Shipped easy to assemble in 1 carton.

MLDD48DST	168 x 4 x 2	8.4	2.25	\$509	
	4267 x 102 x 51	3.81	0.06		
MLDD54DST	174 x 4 x 2	8.5	2.25	\$516	
	4420 x 102 x 51	3.86	0.06		
MLDD60DST	180 x 4 x 2	8.7	2.25	\$526	
	4572 x 102 x 51	3.95	0.06		
MLDD66DST	186 x 4 x 2	8.9	2.25	\$531	
	4724 x 102 x 51	4.04	0.06		
MLDD72DST	192 x 4 x 2	9.1	2.25	\$538	
	4877 x 102 x 51	4.13	0.06		

Each duplex kit includes jumper with two duplex outlets and infeed. Single circuit only, 15 amp service. Maximum of 12 duplex receptacles per infeed (24 outlets). Prior to use, confirm amperage required based on intended equipment use. Infeed to be hardwired by certified electrician. Use with freestanding dual sided table desks MLxxDST. Model number indicates width of dual sided table desk to be used with. Lay-in capability using wire cable management baskets. Shipped easy to assemble in 1 cartons.



# **DESKS + TABLES**

**BENCHING ACCESSORIES** 

# Double Duplex Kit



Single-Circuit 3-Prong Feed

# Quad Duplex Kit w/Infeed for Quad Pack Dual Sided Table Desk Kits

MODEL #		WEIGHT ^{LB} KG	VOLUME HT 3	LIST PRICE	
	W x D x H				
MLDD48DSQ	216 x 4 x 2	10.7	4.5	\$746	
	5486 x 102 x 51	4.85	0.12		
MLDD54DSQ	228 x 4 x 2	10.9	4.5	\$758	
	5791 x 102 x 51	4.94	0.12		
MLDD60DSQ	240 x 4 x 2	11.3	4.5	\$773	
	6096 x 102 x 51	5.13	0.12		
MLDD66DSQ	252 x 4 x 2	11.7	4.5	\$789	
	6401 x 102 x 51	5.31	0.12		
MLDD72DSQ	264 x 4 x 2	12.1	4.5	\$802	
	6706 x 102 x 51	5.49	0.12		

IONIC[™] BENCHING I

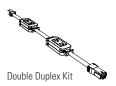
Each quad duplex kit includes two jumper with two duplex outlets and infeed. Single circuit only, 15 amp service. Maximum of 12 duplex receptacles per infeed (24 outlets). Prior to use, confirm amperage required based on intended equipment use. Infeed to be hardwired by certified electrician. Use with quad pack dual sided table desks MLxxDSQ. Model number indicates width of dual sided table desk to be used with. Lay-in capability using wire cable management baskets. Shipped easy to assemble in 1 cartons.

MLDD48DSE	48 x 2 x 2	2.3	2.25	\$235	
	1219 x 51 x 51	1.04	0.06		
MLDD54DSE	54 x 2 x 2	2.4	1.5	\$242	
	1372 x 51 x 51	1.09	0.04		
MLDD60DSE	60 x 2 x 2	2.6	2.25	\$248	
	1524 x 51 x 51	1.18	0.06		
MLDD66DSE	66 x 2 x 2	2.8	1.5	\$258	
	1676 x 51 x 51	1.27	0.04		
MLDD72DSE	72 x 2 x 2	3	2.25	\$263	
	1829 x 51 x 51	1.36	0.06		

Each extender duplex kit includes jumper with two duplex outlets. Single circuit only, 15 amp service. Maximum of 12 duplex receptacles per infeed (24 outlets). Prior to use, confirm amperage required based on intended equipment use. Use with quad duplex kits and extender dual sided table desks MLxxDSE. Model number indicates width of dual sided table desk to be used with. Lay-in capability using wire cable management baskets. Shipped easy to assemble in 1 carton.

MVLPPAB2	6 x 1.7 x 1	1	0.1	\$48	
	152 x 43 x 25	0.45	0.03		
Set of 3					
MVLPPAB3	6 x 1.7 x 1	1.3	0.1	\$71	
	152 x 43 x 25	0.59	0.03		
Set of 4					
MVLPPAB4	6 x 1.7 x 1	1.8	0.1	\$95	
	152 x 43 x 25	0.82	0.03		

Use with undermount privacy screens to upmount privacy screens between dual sided table desks. For Newland privacy panels, see pages 106-107. Number of adapter brackets required should correspond with the number of clamps included with privacy screen; varies by width.



# Extender Duplex Kit for Extender Dual Sided Table Desk Kits



**Privacy Screen Adapter Brackets** 



# **0 OTG PANELS**

# **DESKS + TABLES**

# PANELS

# **GENERAL INFORMATION**

- An innovative and economical tool for creating efficient workspace surrounds, and freestanding or mobile dividers.
- Minimal components offering maximum flexibility that are simple to specify and easy to install.
- Self-leveling connectors accommodate any angle including 90°, 120°, T and X connections. Off module connectors are also available for mid span connections.
- Sleek simple aesthetic only 1.3" thick overall.
- Painted Aluminum frame with fabric upholstered inserts, non-tackable.
- Three standard panel sizes. Separate hardware kits are also available to accommodate various workplace needs.
- Foot kits are available to create freestanding or mobile divider applications.

# FINISHES

# Panel frame, flat foot and mobile foot

- BLK Black
- DWT Designer White
- TUN Tungsten

# Fabric

- LL14 Blue Mist LL12 Caramel Cream
- LL37 Cinder
- LL36 Granite
- LL11 Medium Taupe
- LL38 Sandstone
- LL35 Spray

ANELS + ACCESSORIES	MODEL #			VOLUME MT'	LIST PRICE	
		W x D x H				
	ML6636FFP	36 x 1.3 x 66	35	3	\$702	
		914 x 33 x 1676	15.88	0.08		
and the second se	ML6648FFP	48 x 1.3 x 66	47	3.9	\$780	
and the second se		1219 x 33 x 1676	21.32	0.11		
	ML6660FFP	60 x 1.3 x 66	59	4.9	\$850	
and the second se		1524 x 33 x 1676	26.76	0.13		
	Specify fabric and	l frame finish.				
anel - Fabric Top and Bottom		Painted aluminum frame wi ssemble in 1 carton.	th fabric upholste	red inserts. 4" raised	l bottom for ease of cleaning.	
	MLPCHK	5 x 0.75 x 3 127 x 19 x 76	0.17 <i>0.08</i>	0.01	\$56	
nel Connecting Hinge Kit	3 hinges and conn	necting hardware in each kit.	One kit required	per every 2 panels b	eing connected. Zinc finish only.	
A AN	MLOMCP	3 x 2 x 4 76 x 51 x 102	1 <i>0.45</i>	0.01	\$67	
f Module Connector	Connect two pane	76 x 51 x 102 els perpendicular to one anot	0.45 ther to create a T c	- configuration anywhe	\$67 re along mid span. Bolt top and Specify finish to match panel fra	
f Module Connector	Connect two pane vertical then conn	76 x 51 x 102 els perpendicular to one anot ects to top and bottom rail o	0.45 ther to create a T c f adjacent panel.	configuration anywhe Fasteners included.	re along mid span. Bolt top and Specify finish to match panel fra	
f Module Connector	Connect two pane	76 x 51 x 102 els perpendicular to one anot	0.45 ther to create a T c	- configuration anywhe	re along mid span. Bolt top and	
all of	Connect two pane vertical then conn MLPPWA Wall adapter to st to slide over faste	76 x 51 x 102 els perpendicular to one anot ects to top and bottom rail o 1.5 x 2.5 x 4 38 x 64 x 102 tart a run of panels affixed to	0.45 ther to create a T of f adjacent panel. 1 0.45 o the wall. Bolt to alled to the wall.	onfiguration anywhe Fasteners included. 0.08 - panel in place of uni	re along mid span. Bolt top and Specify finish to match panel fra	ame. le ope
all of	Connect two pane vertical then conn MLPPWA Wall adapter to st to slide over faste determine fastene	76 x 51 x 102 els perpendicular to one anot ects to top and bottom rail o 1.5 x 2.5 x 4 38 x 64 x 102 tart a run of panels affixed to eners which are to be preinst ers based on type of wall ma	0.45 ther to create a T of f adjacent panel. 1 0.45 o the wall. Bolt to alled to the wall.	onfiguration anywhe Fasteners included. 0.08 - panel in place of uni	re along mid span. Bolt top and Specify finish to match panel fra <b>\$62</b> versal hinged connector. Keyhol	ame. le ope
all o	Connect two pane vertical then conn MLPPWA Wall adapter to st to slide over faste	76 x 51 x 102 els perpendicular to one anot ects to top and bottom rail o 1.5 x 2.5 x 4 38 x 64 x 102 tart a run of panels affixed to eners which are to be preinst ers based on type of wall ma	0.45 ther to create a T of f adjacent panel. 1 0.45 o the wall. Bolt to alled to the wall.	onfiguration anywhe Fasteners included. 0.08 - panel in place of uni	re along mid span. Bolt top and Specify finish to match panel fra <b>\$62</b> versal hinged connector. Keyhol	ame. le ope
all o	Connect two pane vertical then conn MLPPWA Wall adapter to st to slide over faste determine fastene Flat foot, single	76 x 51 x 102 els perpendicular to one anot ects to top and bottom rail o 1.5 x 2.5 x 4 38 x 64 x 102 tart a run of panels affixed to eners which are to be preinst ers based on type of wall ma <b>pack</b>	0.45 ther to create a T of f adjacent panel. 1 0.45 the wall. Bolt to alled to the wall. terial securing to.	onfiguration anywhe Fasteners included. 0.08 - panel in place of uni Mounting hardware	re along mid span. Bolt top and Specify finish to match panel fra <b>\$62</b> versal hinged connector. Keyhol to affix to wall not included; inst	ame. le ope
all o	Connect two pane vertical then conn MLPPWA Wall adapter to st to slide over faste determine fastene Flat foot, single	76 x 51 x 102 els perpendicular to one anot eects to top and bottom rail o 1.5 x 2.5 x 4 38 x 64 x 102 tart a run of panels affixed to eners which are to be preinst ers based on type of wall ma pack 20 x 2 x 6	0.45 ther to create a T of f adjacent panel. 1 0.45 to the wall. Bolt to alled to the wall. terial securing to. 3.5	onfiguration anywhe Fasteners included. 0.08 - panel in place of uni Mounting hardware 0.28	re along mid span. Bolt top and Specify finish to match panel fra <b>\$62</b> versal hinged connector. Keyhol to affix to wall not included; inst	ame. le ope
all o	Connect two pane vertical then conn MLPPWA Wall adapter to st to slide over faste determine fastene Flat foot, single MLSFFKP	$76 \times 51 \times 102$ els perpendicular to one anot tects to top and bottom rail of 1.5 x 2.5 x 4 38 x 64 x 102 tart a run of panels affixed to eners which are to be preinst ters based on type of wall ma <b>pack</b> 20 x 2 x 6 508 x 51 x 152	0.45 ther to create a T of f adjacent panel. 1 0.45 to the wall. Bolt to alled to the wall. terial securing to. 3.5	onfiguration anywhe Fasteners included. 0.08 - panel in place of uni Mounting hardware 0.28	re along mid span. Bolt top and Specify finish to match panel fra <b>\$62</b> versal hinged connector. Keyhol to affix to wall not included; inst	ame. le ope
f Module Connector	Connect two pane vertical then conn MLPPWA Wall adapter to st to slide over faste determine fastene Flat foot, single	$76 \times 51 \times 102$ els perpendicular to one anot tects to top and bottom rail of 1.5 x 2.5 x 4 38 x 64 x 102 tart a run of panels affixed to eners which are to be preinst ters based on type of wall ma <b>pack</b> 20 x 2 x 6 508 x 51 x 152	0.45 ther to create a T of f adjacent panel. 1 0.45 to the wall. Bolt to alled to the wall. terial securing to. 3.5	onfiguration anywhe Fasteners included. 0.08 - panel in place of uni Mounting hardware 0.28	re along mid span. Bolt top and Specify finish to match panel fra <b>\$62</b> versal hinged connector. Keyhol to affix to wall not included; inst	ame. le ope

Freestanding Foot Kit

Sold individually or in pairs. Flat feet do not have levelers. Use to create a freestanding dividers that do not require leveling adjustment. Specify finish to match panel frame.

$\langle \rangle$	OFFICES
$\sim$	
<u> </u>	IO <b>GO</b>

# **DESKS + TABLES**

# OTG PANELS 0

	-
-	

Mobile Foot Kit

PANELS

MODEL #	DIMENSIONS "MM	WEIGHT KG	VOLUME ''	LIST PRICE	
	W x D x H				
Mobile foot, sir	ngle pack				
MLSCFKP	20 x 2 x 6	3.9	0.28	\$149	
	508 x 51 x 152	1.77	0.01		
Mobile foot, pa	ck of 2				
MLDCFKP	20 x 2 x 6	7.7	0.28	\$295	
	508 x 51 x 152	3.49	0.01		

Sold individually or in pairs. Use to create a mobile divider. Black dual wheel locking casters. Specify finish to match panel frame.





# **GENERAL INFORMATION**

- Pashley's tapered angled legs offer a mid-century vibe and adapts well to small
  office or home office with commercial grade performance.
- Simplicity and elegance supported with superior strength and stability.
- 1" thick thermally fused laminate worksurfaces.
- 14 standard worksurface finishes to choose from.
- · Easy to assemble.
- Meets applicable ANSI/BIFMA x5.5 standards.
- Laminate tops backed by Global's Limited Lifetime Warranty.
- Greenguard Certified.

# CONSTRUCTION

- Tops are made from 45 lb. density particle board covered with thermally fused laminate on both sides with 2mm matching edge band.
- · Welded metal legs with mechanically connected frame.
- Legs and frames finished in a highly durable powder coated paint finish.
- Leveling glides included.

### **SPECIAL SIZES**

TABLE

• Custom sizes are not available.

# **FINISH - METAL LEGS**

• Available in flat Pearl color only.

### **FINISHES - TOPS**

· Available in the following standard colors with no upcharge:

ACJ	Absolute Acajou	NBL	Noce Biondo
ASN	Asian Night	NGL	Noce Grigio
AW	C Avant Cherry	NEL	Noce Leggero
AW	H Avant Honey	NML	Noce Medio
CME	3 Clear Maple	WHC	White Chocolate
DES	Dark Espresso	WCR	Winter Cherry
DW	I Designer White		

MODEL #		WEIGHT ^{LB}	VOLUME MT'	LIST PRICE
	W x D x H			
24" deep				
ML48240GD	48 x 24 x 29.5	75.9	4.7	\$768
	1219 x 610 x 749	34.43	0.13	
ML60240GD	60 x 24 x 29.5	84.7	5.1	\$894
	1524 x 610 x 749	38.42	0.14	
ML72240GD	72 x 24 x 29.5	92.7	5.45	\$983
	1829 x 610 x 749	42.05	0.15	
30" deep				
ML48300GD	48 x 30 x 29.5	93.7	5.7	\$874
	1219 x 762 x 749	42.5	0.16	
ML60300GD	60 x 30 x 29.5	105.5	6.3	\$986
	1524 x 762 x 749	47.85	0.17	
ML72300GD	72 x 30 x 29.5	115.5	6.7	\$1094
	1829 x 762 x 749	52.39	0.18	
	24" deep ML48240GD ML60240GD ML72240GD <b>30" deep</b> ML48300GD ML60300GD	Wx D x H           24" deep           ML48240GD         48 x 24 x 29.5 1219 x 610 x 749           ML60240GD         60 x 24 x 29.5 1524 x 610 x 749           ML72240GD         72 x 24 x 29.5 1829 x 610 x 749           30" deep           ML48300GD         48 x 30 x 29.5 1219 x 762 x 749           ML60300GD         60 x 30 x 29.5 1524 x 762 x 749           ML60300GD         60 x 30 x 29.5 1524 x 762 x 749           ML72300GD         72 x 30 x 29.5	W x D x H           24" deep           ML48240GD         48 x 24 x 29.5         75.9           1219 x 610 x 749         34.43           ML60240GD         60 x 24 x 29.5         84.7           1524 x 610 x 749         38.42           ML72240GD         72 x 24 x 29.5         92.7           1829 x 610 x 749         42.05           30" deep         ML48300GD         48 x 30 x 29.5         93.7           1219 x 762 x 749         42.5         ML60300GD         60 x 30 x 29.5         105.5           1524 x 762 x 749         47.85         ML72300GD         72 x 30 x 29.5         115.5	W x D x H           24" deep           ML48240GD         48 x 24 x 29.5         75.9         4.7           1219 x 610 x 749         34.43         0.13           ML60240GD         60 x 24 x 29.5         84.7         5.1           1524 x 610 x 749         38.42         0.14           ML72240GD         72 x 24 x 29.5         92.7         5.45           1829 x 610 x 749         42.05         0.15           30" deep         ML48300GD         48 x 30 x 29.5         93.7         5.7           1219 x 762 x 749         42.5         0.16         ML60300GD         60 x 30 x 29.5         105.5         6.3           1524 x 762 x 749         47.85         0.17         ML72300GD         72 x 30 x 29.5         115.5         6.7

Table Desk

Freestanding table desk with metal support frame and angled legs. Shipped easy to assemble in 3 cartons.





# **GENERAL INFORMATION**

- Lite-Lift II is ideal for applications that require a lightweight and easy to clean table. It is THE economical, durable, multi-purpose table.
- Meets applicable ANSI/BIFMA standards.
- Greenguard Certified.

# CONSTRUCTION

- Lightweight.
- Polyethylene surface with UV protection.
- Shock-proof.
- Constructed to withstand heavy loads.
- Suitable for outdoor use.
- Solid welded joints, nuts and bolts.
- Powder coated 1.125" diameter steel legs. Textured Charcoal epoxy coated (TC).
- Perforated underside surface allows for non-warping.
- Individual polypropylene clip to hold the leg in position when folded. Solid and durable fastening device.

# FINISHES

• Oyster Grey only.



# L LITE-LIFT[™] II TABLES

FOLDING TABLES

# **DESKS + TABLES**

X
1

**Rectangular Folding Table** 



**Round Folding Table** 

TABLE DOLLIES



Dolly for 48" Rectangular Folding Table



Dolly for 60", 72" and 96" Rectangular Folding Table



Dolly for 48" and 60" Round Folding Table

MODEL #				LIST PRICE	
	W x D x H				
MVLFRT48	48 x 24 x 29.25	23	1.57	\$217	
	1219 x 610 x 743	10.43	0.04		
MVLFRT60	60 x 30 x 29.25	30	2.43	\$290	
	1524 x 762 x 743	13.61	0.06		
MVLFRT72	72 x 30 x 29.25	36	2.91	\$305	
	1829 x 762 x 743	16.33	0.08		
MVLFRT96	96 x 30 x 29.25	50	3.87	\$469	
	2438 x 762 x 743	22.68	0.1		

Durable high impact polypropylene top. 1.125" diameter steel legs finished in a scuff resistant, textured Charcoal epoxy coating. Lightweight, easy to clean and simple to fold and store. Easy lock leg brace for added stability. Shipped assembled in 1 carton.

MVLFRT48D	48 x 48 x 29.25	31	3.26	\$349	
	1219 x 1219 x 743	14.06	0.09		
MVLFRT60D	60 x 60 x 29.25	47	5.6	\$558	
	1524 x 1524 x 743	21.32	0.15		

Durable high impact polypropylene top. 1.125" diameter steel legs finished in a scuff resistant, textured Charcoal epoxy coating. Lightweight, easy to clean and simple to fold and store. Easy lock leg brace for added stability. Shipped assembled in 1 carton.

OTG11840	24.5 x 52 x 45.25	52.5	5.5	\$518	
	622 x 1321 x 1149	23.81	0.15		

Dolly for stacking and moving 48" Rectangular Folding Table (MLFRT48). 1.125" steel tubing. Textured Charcoal epoxy coating. Tables lay horizontally on dolly. Maximum capacity is 20 tables.

OTG11841	30.25 x 75.75 x 45.25	76	9.25	\$734	
01011011			0.20	<i></i>	
	768 x 1924 x 1149	34.47	0.26		

Dolly for stacking and moving 60", 72" and 96" Rectangular Folding Tables (MLFRT60, MLFRT72 and MLFRT96). 1.125" steel tubing. Textured Charcoal epoxy coating. Tables lay horizontally on dolly. MLFRT60 - Maximum capacity is 20 tables. MLFRT72 - Maximum capacity is 20 tables. MLFRT96 - Maximum capacity is 18 tables.

OTG11842	32.75 x 52 x 40.25	76	55	\$633	
01011012		04.47	0.15	<i></i>	
	832 x 1321 x 1022	34.47	0.15		

Dolly for stacking and moving 48" and 60" Round Folding Tables (MVLFRT48D and MVLFRT60D). 1.125" steel tubing. Textured Charcoal epoxy coating. Tables stand vertically on dolly. MVLFRT48D - Maximum capacity is 15 tables. MVLFRT60D - Maximum capacity is 12 tables.



MVL monitor arms MVL keyboard supports Accessories Power and data

# Accessories

# **M** MONITOR ARMS / KEYBOARD SUPPORTS

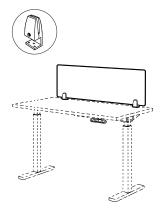
# **OTG ACCESSORIES**

MONITOR ARMS	MODEL #				LIST PRICE
	MVL1SDEH	<b>W x D x H</b> 4.75 x 4.23-26 x 19.5 121 x 107-660 x 495	8 <i>3.63</i>	0.72 <i>0.02</i>	\$346
≫ ingle Monitor Double Extension /Height Adjustment	with standard VE Enclosed cable m	SA standards. Pole-less arm	monitor provide: commodate mor	s a clean design and nitors up to 14 lbs. A	lick connect option for mounting m folds into a $4 \frac{3}{8}$ area for more de ttach to any standard 1" to 1.5" th
	MVL2SDEH	22 x 5.95-26 x 17.5 559 x 151-660 x 445	9.4 <i>4.26</i>	1.57 0.04	\$476
ual Monitor Double Extension //Height Adjustment	with standard VE Dual cross bar ho makes assembly	SA standards. Counterbalanc Ids monitors up to 22" in hori	ed spring techno zontal width eac	logy allows for 2 to 2 h. Enclosed cable m	ck connect option for mounting mo 20 lbs. load (max 10 lbs. per screer anager. Tool-less clamp installation th flush edge by a desk clamp or th
-	OTGMA2	30 x 4.5-26 x 20 <i>762 x 114-660 x 508</i>	8.4 <i>3.81</i>	0.6 <i>0.01</i>	\$269
	17.6 lbs per moni 180-degree rotati or portrait. Meet post and arm ma	tor. Accommodates: 17 - 29" ion. Quick release VESA plat is applicable ANSI/BIFMA X5 nagement. Available in Tung	monitor sizes. Mes included (72 x 5. Desk clamp a sten only.	Monitor tile: -40 degr 72mm, 100 x 100mr and grommet mounts	Arm extension: 15". Loading capac ees upward tilt, -15 degrees dowr n). VESA rotation: 90 degrees for l included (0.5 - 1.25" thick tops). I
	17.6 lbs per moni 180-degree rotati or portrait. Meet	tor. Accommodates: 17 - 29" ion. Quick release VESA plat s applicable ANSI/BIFMA X5	monitor sizes. Nes included (72 x .5. Desk clamp a	Aonitor tile: -40 degr 72mm, 100 x 100mr	ees upward tilt, -15 degrees down n). VESA rotation: 90 degrees for
EYBOARD SUPPORTS	17.6 lbs per moni 180-degree rotati or portrait. Meet post and arm mai MVLKBT Mounts on two lo Palm rest/pen co	tor. Accommodates: 17 - 29" ion. Quick release VESA plat is applicable ANSI/BIFMA X5 nagement. Available in Tung 20.6 x 12.5 x 4 523 x 318 x 102	monitor sizes. Mes included (72 x 5. Desk clamp a sten only. 4.78 2.17 for storage belo m accommodate	Nonitor tile: -40 degr 72mm, 100 x 100mr and grommet mounts 0.42 0.01 w workstation. Pull- es standard and ergoi	rees upward tilt, -15 degrees down n). VESA rotation: 90 degrees for included (0.5 - 1.25" thick tops). I \$173
EYBOARD SUPPORTS	17.6 lbs per moni 180-degree rotati or portrait. Meet post and arm mai MVLKBT Mounts on two lo Palm rest/pen co	tor. Accommodates: 17 - 29" ion. Quick release VESA plat is applicable ANSI/BIFMA X5 nagement. Available in Tung; 20.6 x 12.5 x 4 523 x 318 x 102 ow friction ball bearing slides mpartment. Keyboard platfor	monitor sizes. Mes included (72 x 5. Desk clamp a sten only. 4.78 2.17 for storage belo m accommodate	Nonitor tile: -40 degr 72mm, 100 x 100mr and grommet mounts 0.42 0.01 w workstation. Pull- es standard and ergoi	rees upward tilt, -15 degrees down n). VESA rotation: 90 degrees for included (0.5 - 1.25" thick tops). I \$173
KEYBOARD SUPPORTS	17.6 lbs per moni 180-degree rotati or portrait. Meet post and arm man MVLKBT Mounts on two lo Palm rest/pen co <b>Requires 17" of</b>	tor. Accommodates: 17 - 29" ion. Quick release VESA plat is applicable ANSI/BIFMA X5 nagement. Available in Tung: 20.6 x 12.5 x 4 <i>523 x 318 x 102</i> ow friction ball bearing slides mpartment. Keyboard platfor <b>depth clearance</b> under the 27.5 x 11.5 x 0.38	monitor sizes. Mes included (72 x .5. Desk clamp a sten only. 4.78 2.17 for storage belo m accommodate surface for insta 13.6	Aonitor tile: -40 degr 72mm, 100 x 100mr and grommet mounts 0.42 0.01 w workstation. Pull- is standard and ergo illation. 0.93	rees upward tilt, -15 degrees dowr n). VESA rotation: 90 degrees for included (0.5 - 1.25" thick tops). I <b>\$173</b> Fout mouse tray (mountable left or nomic shaped keyboards.
KEYBOARD SUPPORTS	17.6 lbs per moni 180-degree rotati or portrait. Meet post and arm mai MVLKBT Mounts on two lo Palm rest/pen co <b>Requires 17" of</b> MVLKP01 Package includes 360° swivel. HD	tor. Accommodates: 17 - 29" ion. Quick release VESA plat is applicable ANSI/BIFMA X5 nagement. Available in Tung: 20.6 x 12.5 x 4 <i>523 x 318 x 102</i> ow friction ball bearing slides mpartment. Keyboard platfor <b>depth clearance</b> under the 27.5 x 11.5 x 0.38 <i>699 x 292 x 10</i>	monitor sizes. Mes included (72 x .5. Desk clamp a sten only. 4.78 2.17 for storage belo m accommodate surface for insta 13.6 6.17 PE tray. Arm has a removable wri	Anonitor tile: -40 degr 72mm, 100 x 100mr and grommet mounts 0.42 0.01 w workstation. Pull- is standard and ergo llation. 0.93 0.02	ees upward tilt, -15 degrees dowr n). VESA rotation: 90 degrees for included (0.5 - 1.25" thick tops). I \$173 •out mouse tray (mountable left or nomic shaped keyboards. \$369 80° tilt adjustment. Low profile de
height	17.6 lbs per moni 180-degree rotati or portrait. Meet post and arm mai MVLKBT Mounts on two lo Palm rest/pen co <b>Requires 17" of</b> MVLKP01 Package includes 360° swivel. HD	tor. Accommodates: 17 - 29" ion. Quick release VESA plat is applicable ANSI/BIFMA X5 nagement. Available in Tung: 20.6 x 12.5 x 4 <i>523 x 318 x 102</i> ow friction ball bearing slides mpartment. Keyboard platfor <b>depth clearance</b> under the 27.5 x 11.5 x 0.38 <i>699 x 292 x 10</i> e articulating arm and 27" HD PE tray is 0.38" thick and has	monitor sizes. Mes included (72 x .5. Desk clamp a sten only. 4.78 2.17 for storage belo m accommodate surface for insta 13.6 6.17 PE tray. Arm has a removable wri	Anonitor tile: -40 degr 72mm, 100 x 100mr and grommet mounts 0.42 0.01 w workstation. Pull- is standard and ergo llation. 0.93 0.02	ees upward tilt, -15 degrees dowr n). VESA rotation: 90 degrees for included (0.5 - 1.25" thick tops). I \$173 •out mouse tray (mountable left or nomic shaped keyboards. \$369 80° tilt adjustment. Low profile de

# **OTG ACCESSORIES**

# **ACCESSORIES / POWER A**

KEYBOARD SUPPORTS	MODEL #				LIST PRICE	
		W x D x H				
	MVL5230B5	42 x 38 x 6.2 <i>1067 x 965 x 157</i>	55 <i>24.95</i>	9.3 <i>0.26</i>	\$1508	
orner Desktop Sit-Stand Workstation		4" or deeper corner worksur adjustment. Primary surface				
CCESSORIES		nanagement. No tools requ				oomoo with
	MVLCPU	4 x 11 x 1.5 <i>102 x 279 x 38</i>	4 1.81	0.39 <i>0.01</i>	\$165	
CPU Holder Dual Strap	simple installation	" track and swivels to allow . Accommodates CPU's we the surface for installation.				
	ML1324DMF	24 x 0.5 x 13.25	2.6	0.4	\$458	



# Fabric Privacy Panel - Upmount





**Fabric Privacy Panel - Undermount** 

ML1324DMF	24 x 0.5 x 13.25	2.6	0.4	\$458	
	610 x 13 x 337	1.18	0.01		
ML1330DMF	30 x 0.5 x 13.25	3	0.5	\$460	
	762 x 13 x 337	1.36	0.01		
ML1336DMF	36 x 0.5 x 13.25	3.6	0.6	\$494	
	914 x 13 x 337	1.63	0.01		
ML1342DMF	42 x 0.5 x 13.25	4.2	0.7	\$529	
	1067 x 13 x 337	1.91	0.01		
ML1348DMF	48 x 0.5 x 13.25	4.8	0.8	\$530	
	1219 x 13 x 337	2.18	0.02		
ML1354DMF	54 x 0.5 x 13.25	5.4	0.9	\$565	
	1372 x 13 x 337	2.45	0.02		
ML1360DMF	60 x 0.5 x 13.25	6	1	\$759	
	1524 x 13 x 337	2.72	0.02		
ML1366DMF	66 x 0.5 x 13.25	6.6	1.1	\$785	
	1676 x 13 x 337	2.99	0.03		

Mounts to a 1" or 1 1/16" thick worksurface. Mounting brackets included. If using a privacy panel with a monitor arm, the mounting style of the arm should be grommet mount or freestanding. These privacy panels cannot be used with edge clamp style monitor arms. Not for use with lonic benching kits. Shipped easy to assemble in 1 carton.

ML1324UMF	24 x 0.5 x 13.25	2.6	0.4	\$458	
	610 x 13 x 337	1.18	0.01		
ML1330UMF	30 x 0.5 x 13.25	3	0.5	\$460	
	762 x 13 x 337	1.36	0.01		
ML1336UMF	36 x 0.5 x 13.25	3.6	0.6	\$494	
	914 x 13 x 337	1.63	0.01		
ML1342UMF	42 x 0.5 x 13.25	4.2	0.7	\$529	
	1067 x 13 x 337	1.91	0.01		
ML1348UMF	48 x 0.5 x 13.25	4.8	0.8	\$530	
	1219 x 13 x 337	2.18	0.02		
ML1354UMF	54 x 0.5 x 13.25	5.4	0.9	\$565	
	1372 x 13 x 337	2.45	0.02		
ML1360UMF	60 x 0.5 x 13.25	6	1	\$759	
	1524 x 13 x 337	2.72	0.02		
ML1366UMF	66 x 0.5 x 13.25	6.6	1.1	\$785	
	1676 x 13 x 337	2.99	0.03		

Mounts to a 1" or 1 1/16" thick worksurface. Mounting brackets included. To add privacy panels to lonic benching kits (pages 110-110), use undermount privacy panels with adapter brackets MVLPPABx (page 113). If using a privacy panel with a monitor arm, the mounting style of the arm should be grommet mount or freestanding. These privacy panels cannot be used with edge clamp style monitor arms. Shipped easy to assemble in 1 carton.



# A ACCESSORIES / POWER

ACCESSORIES

# **OTG ACCESSORIES**

LIST PRICE

\$294 \$309 \$396 \$409 \$482

\$1123 \$1175 \$1517 \$1561 \$1840

001011				
MVLPET42-1	42 x 0.36 x 13.25	2.6	0.8	
	1067 x 9 x 337	1.18	0.02	
MVLPET48-1	48 x 0.36 x 13.25	3.3	0.9	
	1219 x 9 x 337	1.5	0.02	
MVLPET54-1	54 x 0.36 x 13.25	3.6	1	
	1372 x 9 x 337	1.63	0.02	
MVLPET60-1	60 x 0.36 x 13.25	3.8	1.1	
	1524 x 9 x 337	1.72	0.03	
MVLPET66-1	66 x 0.36 x 13.25	4.5	1.3	
	1676 x 9 x 337	2.04	0.03	
Set of 4				
MVLPET42-4	42 x 0.36 x 13.25	9.5	0.8	
	1067 x 9 x 337	4.31	0.02	
MVLPET48-4	48 x 0.36 x 13.25	11.9	1	
	1219 x 9 x 337	5.4	0.02	
MVLPET54-4	54 x 0.36 x 13.25	12.8	1.1	
	1372 x 9 x 337	5.81	0.03	
MVLPET60-4	60 x 0.36 x 13.25	13.8	1.2	
	1524 x 9 x 337	6.26	0.03	
MVLPET66-4	66 x 0.36 x 13.25	16.2	1.3	
	1676 x 9 x 337	7.35	0.03	

DIMENSIONS

WxDxH

WEIGHT

VOLUME

MODEL #

Set of 1

Mounts to 1" thick laminate surface, may be installed as undermount or up mount position. Mounting brackets included. Secured with wood screws, will mar the top surface when installed in upmount position. If using a privacy panel with a monitor arm, the mounting style of the arm should be grommet mount or freestanding. These privacy panels cannot be used with edge clamp style monitor arms. Shipped easy to assemble in 1 carton.


MLDTP3224	31.5 x 15.5 x 23.5	7	0.5	\$256	
	800 x 394 x 597	3.18	0.01		

Lightweight freestanding desktop partition. Move wherever you need to provide a focus space. 9mm thick PET Felt, no hardware connections. Folds flat for storage when not in use. Ships in two pieces with a puzzle-like joint. Easy to assemble.

MLFSP3260	31.5 x 15.5 x 60	13	1.2	\$769	
	800 x 394 x 1524	5.9	0.03		

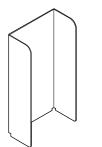
Lightweight freestanding floor partition. Move wherever you need to provide a focus space. 9mm thick PET Felt, no hardware connections. Folds flat for storage when not in use. Ships in two pieces with a puzzle-like joint. Easy to assemble.







# **Desktop Short Partition**



**Floor Standing Tall Partition** 

# **OTG ACCESSORIES**

# ACCESSORIES / POWER A

POWER DATA	MODEL #			VOLUME MT ³	LIST PRICE	
	MVLPDM	<b>W x D x H</b> 6.5 x 3.5 x 2.8 <i>165 x 89 x 71</i>	2 0.91	0.1	\$268	
Power/Data Block		er and data module. Two por staller to accept MVLPDM.			eles. 9' cord. Worksurface cut-out r le in <b>Black</b> only.	must be
	MVCOVSM2B MVCOVSM2S	2.25 x 3.75 x 3.12 2.25 x 3.75 x 3.12	2.35 2.35	0.5 0.5	\$313 \$313	
Mini Power Block	mounts to 0.5" to 2	2" thick surface. Includes tw	vo 12A, 120 VAC s	pill resistant power	Fits in 3.27" x 1.9" cut-out (FOG, PC receptacles. 9' power cord with 90 / last character of model number.	DG) and )° flat
	MVCOVS1UB MVCOVS1US	2.25 x 3.75 x 3.12 2.25 x 3.75 x 3.12	2.35 2.35	0.5 0.5	\$494 \$494	
مری Mini Power/USB Block	and mounts to 0.5	" to 2" thick surface. Include power cord with 90° flat plu	es one 12A, 120 V/	AC spill resistant po	Fits in 3.27" x 1.9" cut-out (FOG, PC wer receptacle and two 2.1A (11W) able in Black ( <b>B</b> ) or Silver ( <b>S</b> ) as ind	) USB
	MVLDK1000	4.13 x 2.16 x 2.28 <i>105 x 55 x 58</i>	2.5 1.13	1.7	\$234	
Surface Mounted Power Module	Above surface or b Available in <b>Blaci</b>		ule with one powe	er outlet and two 2.1	amp USB ports. Includes 10' powe	er cord.

officestogo.com | canadien



MVL1900 lateral files MVL25 vertical files MVLPED pedestals MVLSTOR storage cabinets

# Filing



# **GENERAL INFORMATION**

- Commercial quality lateral files.
- Keylock included with removable core.
- · Lock bars on both sides of cabinet for increased security.
- Standard with counterweights.
- Leveling glides included.
- All drawer fronts feature a recessed angled full pull.
- 5 high lateral file top opening has a receding door and roll-out shelf, four lower drawers have fixed fronts.
- Side-to-side hanging file bars are included and installed.
- Files bars can be positioned for letter/legal materials filing.
- All drawers feature ball bearing suspension.
- Coated with environmentally friendly, recyclable paint, electrostatically applied for a durable finish.
- Meets applicable ANSI/BIFMA standards.
- Canadian made with a Lifetime Warranty.
- Greenguard Certified.

# CONSTRUCTION

- Fully welded seamless corners with internal steel corner gussets increase strength and rigidity.
- Key locks are random and cannot be specified.
- · Positive interlocking system allows only one drawer to open at a time.
- Full extension ball bearing suspensions with a built-in feature to prevent drawer bounce back.
- Four adjustable leveling glides are easily accessible from inside or outside of the cabinet for quick and proper installation.
- Counterweights are included in 1 ½, 2, 3 and 4 high cabinets. 5 high cabinet is counterbalanced and does not need additional counterweights.
- Inside clearance of 12" openings is 11 ¼" high.

# FINISHES

- MVL1900 lateral files are available in Black (BLK), Designer White (DWT), Grey (GRY) and Nevada (NEV) finishes.
- Available in all other Global standard colors at no upcharge, minimum order of 10 pieces (visit officestogo.com to see Global colors). Standard lead time will apply.
- An upcharge of 10% will apply to Metallic, Mica, Tungsten and special White finishes.

### ACCESSORIES

- Lateral file laminate top
- Low storage cushions for 1 1/2" high units
- Mobile lateral kit
- Front-to-back file bars
- Side-to-side file bars
- Plate dividers
- Extra keys

# SHIPPING

• MVL1900 lateral files are shipped fully assembled.



# **M MVL1900 LATERAL FILES**

TERAL FILES	MODEL #				LIST PRICE	
	M1930PXBF	<b>W x D x H</b> 30 x 19.25 x 21.25	117	9.5	\$876	
		762 x 489 x 540	53.07	0.26	φ07 <b>0</b>	
	M1936PXBF	36 x 19.25 x 21.25	127 57 61	11.25 <i>0.31</i>	\$910	
		914 x 489 x 540	57.61	0.31		
2 Drawer High Lateral Cabinet		ront drawer, one 12" high fix ull pulls. Side-to-side file ba d in 1 carton.				4" high respective
	M19301XSN	30 x 19.25 x 21.25	50	9.5	\$587	
	M19361XSN	762 x 489 x 540 36 x 19.25 x 21.25	<i>22.68</i> 56	<i>0.26</i> 11.25	\$630	
		914 x 489 x 540	25.4	0.31		
2 Open Shelf	21 ¼" high open sl Shipped assemble	nelf, 18" high inside clearand d in 1 carton.	ce with one 2-pos	ition adjustable shel	f. Levelers included.	
_	MVL1936P2	36 x 19.25 x 27.31	124	14.6	\$956	
		914 x 489 x 694	56.25	0.41		
Drawer High Lateral Cabinet		" opening fixed front drawe assembled in 1 carton.	rs. Recessed ang	led full pulls. Side-to	p-side file bars, counter	weights and lock
	MVL1936P3	36 x 19.25 x 39.68 <i>914 x 489 x 1008</i>	149 <i>67.59</i>	15.67 <i>0.44</i>	\$1323	
Drawer High Lateral Cabinet		2″ opening fixed front draw	ers. Recessed an	gled full pulls. Side	-to-side file bars, count(	erweights and loc
	included. Shipped	assembled in 1 carton.				
	included. Shipped MVL1936P4	36 x 19.25 x 52.06	179	20.88	\$1643	
			179 <i>81.19</i>	20.88 <i>0.59</i>	\$1643	
		36 x 19.25 x 52.06			\$1643	
		36 x 19.25 x 52.06			\$1643	
The second Cobinet	MVL1936P4	36 x 19.25 x 52.06 914 x 489 x 1322	81.19	0.59		
Drawer High Lateral Cabinet	MVL1936P4 <b>36" wide</b> . Four 12	36 x 19.25 x 52.06	81.19	0.59		weights and lock
Drawer High Lateral Cabinet	MVL1936P4 <b>36" wide</b> . Four 12	36 x 19.25 x 52.06 <i>914 x 489 x 1322</i> ?" opening fixed front drawe assembled in 1 carton. 36 x 19.25 x 66.56	81.19 rs. Recessed ang 204	0.59 led full pulls. Side-t		weights and lock
Drawer High Lateral Cabinet	MVL1936P4 <b>36" wide</b> . Four 12 included. Shipped	36 x 19.25 x 52.06 914 x 489 x 1322 2" opening fixed front drawe assembled in 1 carton.	81.19 rs. Recessed ang	0.59 led full pulls. Side-t	o-side file bars, counter	weights and lock
Drawer High Lateral Cabinet	MVL1936P4 <b>36" wide</b> . Four 12 included. Shipped	36 x 19.25 x 52.06 <i>914 x 489 x 1322</i> ?" opening fixed front drawe assembled in 1 carton. 36 x 19.25 x 66.56	81.19 rs. Recessed ang 204	0.59 led full pulls. Side-t	o-side file bars, counter	weights and lock
Drawer High Lateral Cabinet	MVL1936P4 <b>36" wide</b> . Four 12 included. Shipped	36 x 19.25 x 52.06 <i>914 x 489 x 1322</i> ?" opening fixed front drawe assembled in 1 carton. 36 x 19.25 x 66.56	81.19 rs. Recessed ang 204	0.59 led full pulls. Side-t	o-side file bars, counter	weights and lock
Drawer High Lateral Cabinet	MVL1936P4 <b>36" wide</b> . Four 12 included. Shipped	36 x 19.25 x 52.06 <i>914 x 489 x 1322</i> ?" opening fixed front drawe assembled in 1 carton. 36 x 19.25 x 66.56	81.19 rs. Recessed ang 204	0.59 led full pulls. Side-t	o-side file bars, counter	weights and lock

5 Drawer High Lateral Cabinet

**36" wide**. Top opening has a 12" receding door and roll-out shelf. Four lower openings have 12" opening fixed front drawers. Recessed angled full pulls. Side-to-side file bars, counterweights and lock included. Shipped assembled in 1 carton.



# FILING

# MVL1900 LATERAL FILES M

ERAL FILES	MODEL #		WEIGHT KG	VOLUME MT'	LIST PRICE
	MVL1936M2	36 x 19.25 x 30 <i>914 x 489 x 762</i>	130 <i>58.97</i>	14.77 <i>0.41</i>	\$1209
8					
bile 2 High Lateral File	<b>36" wide</b> . Consist Shipped assemble	ts of MVL1936P2 (Two Drav d in 2 cartons.	ver High Lateral Fil	le) plus MVLMLK (I	Nobile Lateral Kit).
TAL BOOKCASES					
	MVLBC36-4	36 x 13 x 53.7 <i>914 x 330 x 1364</i>	75 <i>34.02</i>	17.9 <i>0.5</i>	\$725
tal Bookcase, 4 High		ase with three adjustable s ed assembled in 1 carton.	helves and one fix	ed bottom shelf. L	oad capacity per shelf of 85 lbs
	MVLBC36-5	36 x 13 x 66.4 <i>914 x 330 x 1687</i>	90 <i>40.82</i>	21.9 <i>0.62</i>	\$878
tal Bookcase, 5 High		ase with four adjustable sh ed assembled in 1 carton.	elves and one fixe	d bottom shelf. Lo	ad capacity per shelf of 85 lbs (
tal Bookcase, 5 High L1900 ACCESSORIES			elves and one fixe	d bottom shelf. Lo	ad capacity per shelf of 85 lbs o
		ed assembled in 1 carton. 72 x 19.25 x 1	elves and one fixe 33 14.97	1.81	ad capacity per shelf of 85 lbs of 8
	distributed. Shipp	ed assembled in 1 carton. 72 x 19.25 x 1 <i>1829 x 489 x 25</i> 66 x 19.25 x 1	33 <i>14.97</i> 30	1.81 <i>0.05</i> 1.67	
	distributed. Shipp ML7219LT	ed assembled in 1 carton. 72 x 19.25 x 1 <i>1829 x 489 x 25</i> 66 x 19.25 x 1 <i>1676 x 489 x 25</i> 60 x 19.25 x 1	33 14.97 30 13.61 28	1.81 0.05 1.67 0.04 1.53	\$204
	distributed. Shipp ML7219LT ML6619LT	ed assembled in 1 carton. 72 x 19.25 x 1 1829 x 489 x 25 66 x 19.25 x 1 1676 x 489 x 25 60 x 19.25 x 1 1524 x 489 x 25 36 x 19.25 x 1	33 14.97 30 13.61 28 12.7 17	1.81 0.05 1.67 0.04 1.53 0.04 0.97	\$204 \$197
	distributed. Shipp ML7219LT ML6619LT ML6019LT	ed assembled in 1 carton. 72 x 19.25 x 1 1829 x 489 x 25 66 x 19.25 x 1 1676 x 489 x 25 60 x 19.25 x 1 1524 x 489 x 25	33 14.97 30 13.61 28 12.7	1.81 0.05 1.67 0.04 1.53 0.04	\$204 \$197 \$192

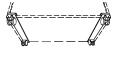


# M MVL1900 LATERAL FILES

MVL1900 ACCESSORIES

MODEL #			VOLUME MT'	LIST PRICE	
	W x D x H				
MVL1930C	30 x 19.25 x 2	11	1.3	\$250	
	762 x 489 x 51	4.99	0.03		
MVL1936C	36 x 19.25 x 2	13	2.6	\$286	
	914 x 489 x 51	5.9	0.07		
MVL1960C	60 x 19.25 x 2	20	2.6	\$460	
	1524 x 489 x 51	9.07	0.07		
MVL1966C	66 x 19.25 x 2	16	5.2	\$496	
	1676 x 489 x 51	7.26	0.14		
MVL1972C	72 x 19.25 x 2	22	2.4	\$532	
	1829 x 489 x 51	9.98	0.06		

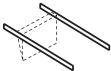
Low Storage Cushions



**Mobile Lateral Kit** 



Front-to-Back File Bars



Side-to-Side File Bars



**Plate Dividers** 



Extra Key

MVL1966C	66 x 19.25 x 2	16	5.2	\$496	
	1676 x 489 x 51	7.26	0.14		
MVL1972C	72 x 19.25 x 2	22	2.4	\$532	
	1829 x 489 x 51	9.98	0.06		
	5"D low storage lateral files (l top to accept the cushion. W		,	,	0
innoneu luminate		atoman nont and	buok bugb, attacht	a with voice at the lank	Jilouj.

Can be upholstered in all OTG seating fabrics (see page 138). Shipped assembled in 1 carton.

Alternate textile options: Graded-in textiles are available. No minimum quantities. Contact Customer Service for pricing

MVLMLK	20.9 x 2.5 x 3.9	6	0.17	\$253
	531 x 64 x 99	2.72	4.31	

Use kit to convert MVL1936P2 (Two Drawer High Lateral File) to a mobile two high lateral file. Kit includes support rails and non-locking four casters. Shipped assembled in 1 carton.

MVLFBB	15.5 x 1 x 1	1	0.8	\$29	
	394 x 25 x 25	0.45	0.02		

Must be used in conjunction with MVLHFB36 (Side-to-Side File Bars). One pair. Shipped in 1 carton.

MVLHFB36 33.25 x 0.4 x 1.25 4 0.5 <b>\$52</b>					
	MVLHFB36		4	0.5	
		845 x 10 x 32	1.81	0.01	

Hanging file bars. One pair. Shipped in 1 carton.

MVLPD	13 25 v 0 01 v 7	1	05	\$52
	1J.ZJ X U.UT X /	4	0.5	ψJZ
	337 v 0 25 v 178	1.81	0.01	
	JJ/ X 0.2J X 1/0	1.01	0.01	

Three per package. EFC (environmentally friendly color - similar to Charcoal Grey due to the use of recycled powder). Shipped in 1 carton.

- 0.1 0.1 \$17			0.1	0.1	617
- 0.05 -	IVIVLEK	-	0.1	0.1	\$17
		-	0.05	-	

Please specify key number at time of order. Key range W401-W550. Shipped in 1 carton.





# **GENERAL INFORMATION**

- Commercial quality vertical files.
- To be used in freestanding applications, not intended to support worksurfaces.
- · Keylock included with removable core.
- All drawer fronts feature a recessed angled full pull.
- Models are available in letter and legal widths.
- All drawers feature ball bearing suspension.
- Case rests directly on floor, leveling glides are not included.
- Coated with environmentally friendly, recyclable paint, electrostatically applied for a durable finish.
- Meets applicable ANSI/BIFMA standards.
- Canadian made with a Lifetime Warranty.
- Greenguard Certified.

# CONSTRUCTION

- Welded one-piece top.
- High side walls accommodate hanging file folders.
- Locks are standard and have removable cores.
- Key locks are random and cannot be specified.
- Drawers are 25"D.

# FINISHES

- MVL25 vertical files are available in Black (BLK), Designer White (DWT), Grey (GRY) and Nevada (NEV) finishes.
- Available in all other Global standard colors at no upcharge, minimum order of 10 pieces (visit officestogo.com to see Global colors). Standard lead time will apply.
- An upcharge of 10% will apply to Metallic, Mica, Tungsten and special White finishes.

# SHIPPING

• MVL25 vertical files are shipped fully assembled.

# M MVL25 VERTICAL FILES

officestogo.com | canadian

VERTICAL FILES	MODEL #		WEIGHT KG	VOLUME MT ³	LIST PRICE	
	MVL25201	<b>W x D x H</b> 15.15 x 25 x 29 <i>385 x 635 x 737</i>	62 <i>28.12</i>	9 <i>0.25</i>	\$457	
2 Drawer Vertical File	<b>Letter width</b> . Tw Shipped assemble	ro 25"D drawers. Ball bearir ed in 1 carton.	ng suspension. Re	ecessed angled full p	ulls. Lock included.	
	MVL25251	18.15 x 25 x 29 <i>461 x 635 x 737</i>	67 <i>30.39</i>	11 0.31	\$481	
2 Drawer Vertical File	<b>Legal width</b> . Tw Shipped assemble	o 25"D drawers. Ball bearin d in 1 carton.	g suspension. Re	cessed angled full pu	ulls. Lock included.	
	MVL25401	15.15 x 25 x 52 <i>385 x 635 x 1321</i>	112 <i>50.8</i>	16 <i>0.45</i>	\$703	
Drawer Vertical File	<b>Letter width</b> . For Shipped assemble	ur 25"D drawers. Ball bearin d in 1 carton.	ng suspension. Re	ecessed angled full p	ulls. Lock included.	
	MVL25451	18.15 x 25 x 52 461 x 635 x 1321	122 55.34	18 <i>0.5</i>	\$771	
Drawer Vertical File	<b>Legal width</b> . Fou Shipped assemble	ur 25"D drawers. Ball bearir d in 1 carton.	ng suspension. Re	cessed angled full p	ulls. Lock included.	
WVL25 ACCESSORIES	MVLFB	10 x 5 x 9 <i>254 x 127 x 229</i>	1.34 <i>0.61</i>	0.17	\$29	
Follower Block	Shipped assemble	d in 1 carton.				
	MVLEK	-	0.1 <i>0.05</i>	0.1	\$17	
Extra Key	Please specify key	number at time of order. K	ey range W401-W	/550. Shipped in 1 ca	arton.	



# **GENERAL INFORMATION**

- Commercial quality pedestals.
- To be used under a worksurface. May be used in a worksurface supporting application.
- Keylock included with removable core.
- All drawer fronts feature a recessed angled full pull.
- Leveling glides included except on mobile units.
- Box/box/file and file/file models are available.
- Box/box/file and box/file configurations come with one pencil tray.
- Side-to-side hanging file bars are included in file drawers.
- All drawers feature ball bearing suspension.
- Pedestals are 23"D, 27 5/8"H and 15"W.
- Coated with environmentally friendly, recyclable paint, electrostatically applied for a durable finish.
- Meets applicable ANSI/BIFMA standards.
- Canadian made with a Lifetime Warranty.
- Greenguard Certified.

# CONSTRUCTION

- Wrap around corners.
- · High side walls to accommodate hanging file folders.
- Locks are standard and have removable cores.
- · Key locks are random and cannot be specified.
- Four adjustable leveling glides are easily accessible from inside or outside of the pedestal for quick and proper installation.

# FINISHES

- MVLPED pedestals are available in Black (BLK), Designer White (DWT), Grey (GRY) and Nevada (NEV) finishes.
- Available in all other Global standard colors at no upcharge, minimum order of 10 pieces (visit officestogo.com to see Global colors). Standard lead time will apply.
- An upcharge of 10% will apply to Metallic, Mica, Tungsten and special White finishes.

# SHIPPING

• MVLPED pedestals are shipped fully assembled.



# **M MVLPED PEDESTALS**

PEDESTALS	MODEL #		WEIGHT KG	VOLUME ^{FT} ,	LIST PRICE	
	MVLW23BBF	15 x 23 x 27.62 <i>381 x 584 x 702</i>	84 <i>38.1</i>	7 0.19	\$507	
Box/Box/File Pedestal	non-weight bearing	g applications. Recessed ar	igled full pulls. Le	veling glides. Ball b	e in both surface supporting and earing suspension. Includes pe surface. Shipped assembled in	ncil tray.
	MVLW23FF	15 x 23 x 27.62 381 x 584 x 702	84 <i>38.1</i>	7 0.19	\$493	
File/File Pedestal	applications. Rece		ling glides. Ball b	earing suspension.	porting and non-weight bearing Lock mounted on right-hand side arton.	
MOBILE PEDESTALS						
	MVL19BF	15 x 18.5 x 23.13 <i>381 x 470 x 588</i>	54 <i>24.49</i>	4.5 <i>0.12</i>	\$613	
Box/File Mobile Pedestal	suspension. Includ		f side-to-side file	bars. Counterweigh	oded casters included. Ball bea t included. Lock mounted on rig	
	MVL19C	15 x 18.5 x 2.5 <i>381 x 470 x 64</i>	5 <i>2.2</i> 7	1.1 <i>0.03</i>	\$138	
Cushion for Box/File Mobile Pedestal					lied). Can be upholstered in all e 138). Shipped in 1 carton.	OTG
	Limited Lifetime W In seating applicat	arranty (5-year exceptions a ions, weight capacity for thi	apply - see page 1 s series is 300 lbs	42).	s. Contact Customer Service for	pricing.
	MVL23BF	15 x 22.5 x 23.13 <i>381 x 572 x 588</i>	58 <i>26.31</i>	5.4 0.15	\$638	
Box/File Mobile Pedestal	suspension. Includ		f side-to-side file	bars. Counterweigh	oded casters included. Ball bea t included. Lock mounted on rig	



# FILING

# **MVLPED PEDESTALS M**

MOBILE PEDESTALS	MODEL #		WEIGHT KG		LIST PRICE
	MVL23C	<b>W x D x H</b> 15 x 22.5 x 2.5 <i>381 x 572 x 64</i>	6 2.72	1.1 <i>0.03</i>	\$169
Cushion for Box/File Mobile Pedestal		<b>23BF</b> (above). Attaches to m cluding Luxhide finishes in po			lied). Can be upholstered in all OTG e 138). Shipped in 1 carton
	Limited Lifetime V In seating applica	Varranty (5-year exceptions a tions, weight capacity for thi	apply - see page 1 s series is 300 lbs	42).	s. Contact Customer Service for pricir
	MVLM23BBF	15 x 22.62 x 27.87 381 x 575 x 708	75 <i>34.02</i>	5.5 <i>0.15</i>	\$639
x/Box/File Mobile Pedestal	on the right-hand	side. Concealer casters. Co	unterweight inclu	ded. Shipped assem	
	MVLM23FF	15 x 22.62 x 27.87 381 x 575 x 708	72 32.66	5.5 <i>0.15</i>	\$625
e/File Mobile Pedestal	<b>23" deep</b> . Two fil Counterweight ind	le drawers. Recessed anglec cluded. Shipped assembled i	l full pulls. Lock n in 1 carton.	nounted on the right-	hand side. Concealer casters.









MVLS72L

# **GENERAL INFORMATION**

- Commercial quality storage cabinets.
- All doors feature a recessed angled vertical full pull.
- 42"H cabinet comes with two shelves (one fixed and one adjustable).
- 72"H cabinet comes with four shelves (one fixed and three adjustable).
- Bottom pan can also be used as a shelf.
- Leveling glides included.
- Coated with environmentally friendly, recyclable paint, electrostatically applied for a durable finish.
- Meets applicable ANSI/BIFMA standards.
- Canadian made with a Lifetime Warranty.
- Greenguard Certified.

# CONSTRUCTION

- Welded one-piece top.
- Locks are standard and have removable cores.
- Key locks are random and cannot be specified.
- Four adjustable leveling glides are easily accessible from inside or outside of the cabinet for ease of adjustment.
- Cabinets are 18"D.

# FINISHES

- MVLSTOR storage cabinets are readily available in Black (BLK), Designer White (DWT), Grey (GRY) and Nevada (NEV) finishes.
- Available in all other Global standard colors at no upcharge, minimum order of 10 pieces (visit officestogo.com to see Global colors.) Standard lead time will apply.

# ACCESSORIES

· Additional shelf for storage cabinet.

# SHIPPING

• MVLSTOR storage cabinets are shipped fully assembled.

# FILING

# MVLSTOR STORAGE CABINETS M

TORAGE CABINETS	MODEL #				LIST PRICE	
	MVLS42L	<b>W x D x H</b> 36 x 18 x 42 <i>914 x 457 x 1067</i>	100 <i>45.36</i>	20 <i>0.56</i>	\$629	
ecessed Angled Full Pull Cabinet	<b>42" high</b> . One fi Recessed angled	xed shelf and one adjustable I vertical full pulls. Lock and I	shelf. Bottom par eveling glides incl	n can also be used a: luded. Shipped asse	s a shelf. Two door hinged embled in 1 carton.	storage cabi
	MVLS72L	36 x 18 x 72 914 x 457 x 1829	135 <i>61.23</i>	36 1.01	\$850	
ecessed Angled Full Pull Cabinet	72" high. One fi cabinet. Recess	xed shelf and three adjustable ed angled vertical full pulls. L	e shelves. Bottom ock and leveling g	n pan can also be use glides included. Ship	ed as a shelf. Two door hin oped assembled in 1 carton	nged storage 1.
DDITIONAL SHELF	MVLFWS	36 x 18 x 0.75 914 x 457 x 19	7 3.18	0.4 0.01	\$99	
lditional Shelf for Storage Cabinet	Extra shelf for st	orage cabinets. Available in f	inishes to match o	cabinet. Shipped in	1 carton.	



# **Textiles&Finishes**

# **Care and Cleaning**

# Textiles

**Fabrics**: To extend the life of your seating upholstered in fabric, regularly dust the chair to prevent airborne particles from penetrating the fabric surface.

For light soiling, use a damp cloth and blot the spot with very light pressure, taking care never to soak the fabric. Dry with a clean cloth by blotting - never rub fabric. More intense stains can be treated the same way, but with a mild detergent. Always test fabric first in an unseen area before using any cleaning method.

### **Hard Surfaces**

**Laminate & painted metal finishes**: Wipe the surface with a clean soft damp cloth; if needed, a mild soap solution (i.e. lvory dishwashing liquid) can be used. To prevent streaks, dry the surface with a clean dry soft cloth moving in a circular motion.

Luxhide bonded leather: For regular cleaning, simply use a soft damp cloth, taking care not to soak the leather. For more thorough treatment, soak a soft cloth in a mild soap solution and wipe surface in a light circular motion. Repeat with clean water. Allow to dry and polish with a soft dry cloth. Do not use detergents, aerosol sprays or other polishes.

- Water-based cleaner (W): Spot clean, using the foam only from a water-based cleaning agent, such as a mild detergent or non-solvent upholstery shampoo
  product. Apply foam with a soft brush in a circular motion. Vacuum when dry. Pretest small area before proceeding.
- Solvent cleaner (S): Spot clean, using a mild water-free solvent or dry cleaning product. Clean only in a well-ventilated room and avoid any product containing carbon tetrachloride or other toxic materials. Pretest a small area before proceeding.
- Water/solvent cleaner (WS): Spot clean with a mild solvent, an upholstery shampoo, or the foam from a mild detergent. When using a solvent or dry cleaning product, follow instructions carefully and clean only in a well-ventilated room. Avoid any product that contains carbon tetrachloride or other toxic materials. With either method, pretest a small area before proceeding.
- Vacuum only (X): Clean this fabric only by vacuuming or light brushing to prevent accumulation of dust and grime. Water-based foam cleaning agents of any kind may cause excessive shrinking, staining, or distortion of the surface pile and therefore, should not be used.
- These recommendations and codes were developed by fabric specialists. However, because of the various ways fabric can be stained or damaged, there is no guarantee that the results will be completely successful. Use suggested methods on your own responsibility. To help prevent overall soil, frequent vacuuming or light brushing to remove dust and grime is recommended. Use professional furniture cleaning service when overall soiled condition has been reached.

# **TEXTILES AND FINISHES**

# SEATING UPHOLSTERY

# DANTAM

BANTAM Apple (BM21) Iron (BM24)	Cosmic (BM25) Rabbit (BM20)	Dove (BM23) Tropical (BM28)	Firelight (BM26)	Ghost (BM22)	Ginger (BM27)
Bantam is a durable, bleach cleana	able (9:1) vinyl, but due to the stiff n into, Part-Time, Soda, Stradic and Ta	ature of the textile, this vinyl is pror	ne to bunching and will not upholste	er as smoothly as other coverings in	the following series.
CARRERA Aspen (CE88) Ink (CE95) Slate (CE86)	Azure (CE91) Java (CE97) Zest (CE84)	Charcoal (CE98) Jute (CE93)	Chili (CE92) Rainforest (CE87)	Dune (CE89) Sangria (CE96)	Flannel (CE90) Savannah (CE85)
<b>DOBBY</b> Berry (DB39) Medium Taupe (DB37) Titanium (DB41)	Black (DB42) Pewter (DB34)	Bonsai (DB31) Royal (DB40)	Charcoal (DB38) Sand (DB33)	Cloud (DB32) Santa Fe (DB35)	Corfu (DB36) Snowcap (DB30)
<b>FUSION</b> Aqua (FU75) Granite (FU77) Tangerine (FU71)	Cadet (FU79) Graphite (FU81) Tomato (FU74)	Carbon (FU85) Moss (FU73) Viola (FU82)	Cobalt (FU83) Oasis (FU80)	Flax (FU84) Рорру (FU78)	Fresh (FU72) Sandstone (FU76)
ILLUSION Cappuccino (II01) Hemp (II05) Wicker (II04)	Cayenne (1106) Maui (1107)	Currant (II10) Ozone (II12)	Dusk (II08) Paprika (II02)	Ebony (II13) Smoke (II09)	Fiji (II11) Tropic (IIO3)
<b>JENNY</b> Admiral (JN08) Harvest (JN29) Slate (JN03)	Berry (JN31) Melon (JN30) Sunflower (JN27)	Cascade (JN28) Midnite (JN01) Vermillion (JN07)	Charcoal (JN11) Oatmeal (JN26)	Ebony (JN02) Roast (JN33)	Green Grass (JN32) Silver Lining (JN25)
<b>LUXHIDE BONDED LEATHER</b> Black (PU30/BL20) Saddle (PU33/BL23)	Burgundy (PU36/BL26) White (PU38/BL28)	Charcoal (PU37/BL27)	Dark Brown (PU34/BL24)	Light Grey (PU41/BL34)	Parchment (PU32/BL22)
	yurethane and a poly-cotton weave. Ynthetic leather may be used on the		and feel of top grain leather. Luxhio	de Offices to Go chairs are upholster	red using bonded leather on
MESH FABRIC - AVRO AND IBE Black (MS69) - Avro, Ibex	EX Natural (MS74) - Avro	Stone (MS71) - Avro			
<b>QUILT</b> Black (QL10) Feather (QL20) Silver (QL19)	Cadet (QL23) Geranium (QL24) Tangerine (QL28)	Charcoal Grey (QL11) Meadow (QL22) Wine (QL16)	Cocoa (QL29) Navy (QL14)	Daisy (QL25) Punch (QL27)	Dune (QL21) Quest (QL26)
TERRACE					

TERRACE Apple (TC66)

Flirt (TC73) Tigerlily (TC61)

# TRAK

Apple (TK47) Midnight Sky (TK50) Teal (TK46)

# URBAN

Black Coal (UR22) Ocean Blue (UR11)

WATERFALL

Dance (WA54) Rainforest (WA46) Tranquility (WA49) Grand (WA50) Rumble (WA47) Tryst (WA41)

Bluebell (TC65)

Glacier (TC75)

Twilight (TC69)

Carbon (TK52)

Mocha (TK51)

Blue Bayou (UR12)

White Sand (UR19)

Cement (TK43) Mustard (TK41)

Wintergreen (TC70)

Cerise (TC68)

Haze (TC67)

Brown Bridge (UR18)

Imagine (WA44) Rushing (WA51)

Victoria (WA43)

Gravel Road (UR21) Magestic (WA52) Sky (WA45)

Cherry Blossom (TC64)

Ironwork (TC71)

Copper (TK45)

Silver (TK44)

Granite Rock (UR20)

Pacific (WA53)

Splash (WA42)

Cobble (TC63)

Latte (TK42)

Steel (TK48)

Pine Cone (TC72)

Prism (WA48) Trance (WA40)

Echo (TC74)

Shadow (TC62)

Merlot (TK49)

Taupe (TK40)

Green Glass (UR13)



# SEATING UPHOLSTERY (cont'd)

# WAVELENGTH

Bluejay (WV14)	Cancun (WV09)	Corfu (WV13)	Flame (WV04)
Mint (WV02)	Moonrock (WV11)	Mykonos (WV05)	Panther (WV15)
Rubine (WV12)	Savannah (WV06)	Stone (WV03)	

) 5) Lime (WV01) Plasma (WV08) Mesa (WV07) Quartz (WV10)

# ALTERNATIVE TEXTILE OPTIONS

Offices to Go seating is available in a variety of upholstery options which are specific to each series. Please see individual series details for available textiles, colors and graded textile options.

FILING FINISHES					
Black (BLK)	Designer White (DWT)	Grey (GRY)	Nevada (NEV)		
LAMINATE FINISHES	CRAFT TABLES, IONIC B	ENCHING, PASHLEY AN	ID SODA TABLES		
Absolute Acajou (ACJ) Designer White (DWT)	Asian Night (ASN) Noce Biondo (NBL)	Avant Cherry (AWC) Noce Grigio (NGL)	Avant Honey (AWH) Noce Leggero (NEL)	Clear Maple (CMB) Noce Medio (NML)	Dark Espresso (DES) White Chocolate (WHC)
Winter Cherry (WCR)					
LAMINATE FINISHES	NEWLAND				
Absolute Acajou (ACJ) Noce Leggero (NEL)	Asian Night (ASN) Noce Medio (NML)	Dark Espresso (DES) White Chocolate (WHC)	Designer White (DWT) Winter Cherry (WCR)	Noce Biondo (NBL)	Noce Grigio (NGL)
NEWLAND TACKBOAN Blue Mist (LL14)	RDS Caramel Cream (LL12)	Cinder (LL37)	Granite (LL36)	Medium Taupe (LL11)	Sandstone (LL38)
Spray (LL35)					

# METAL LEG FINISHES - NEWLAND, IONIC BENCHING AND IONIC BENCHES

Black (TBL) Designer White (TDW) Tungsten (TTU)



# **OFFICES TO GO TERMS AND CONDITIONS**

Offices to Go (OTG) is a division of Global Furniture Group ("Global") focused on providing high-value products for the budget minded business. This illustrated list price book has been designed to facilitate fast reference and easy use. Products are categorized into "seating", "desks + tables", "accessories" or "filing" and are listed numerically within their categories. The line drawings match actual photographs (where possible) to aid in instant recognition of the total range within a series.

Sales of OTG products are made only on Global's standard Terms and Conditions of sale which are contained in this list price book. The "Purchaser" in these Terms and Conditions shall refer to Dealers and those who originally purchase directly from Global for use or re-sale. These standard Terms and Conditions may be modified or supplemented only by a separately written document signed by Global's authorized personnel at its head office in Toronto, Ontario, Canada. Any term or condition contained in any purchase order or other form used by the Purchaser to order goods (including standard, printed language) which is different from, in addition to, or in any way inconsistent with Global's standard Terms and Conditions shall be of no force or effect whatsoever.

All illustrations, specifications and prices in this list price book are based on the latest product information available at time of publication. Global reserves the right to make changes at any time and without prior notice to prices, colors, materials, specifications and models offered.

### Description

Each product shown or described in this list price book is standard OTG product. Available options are noted at the beginning of each series. Available options may require additional delivery time and cost, and may affect the warranty given. Sizes and weights shown are approximate and are subject to slight changes from time to time.

### **Prices and Payment**

The prices shown in this list price book as well as those quoted by Global, are in Canadian dollars for orders shipped to destinations in Canada.

If shipping date requested is more than 90 days from date of order, Global shall reserve the right to use published list prices effective at time of shipment.

Orders are invoiced at time of shipment. Terms of payment are net 30 days from date of invoice unless otherwise stated. The Purchaser agrees that Global shall reserve the right to enforce a charge amounting to 1.5% per month (18% per year) on invoices outstanding more than 30 days.

If the Purchaser's most recent annual net volume is less than \$5,000, Global may suggest payment be made in advance.

All orders are subject to the Purchaser complying with Global's prevailing credit policy.

Any products sold by Global shall remain the property of Global until fully paid.

Prices are suggested list prices only and are subject to change without notice. Global will, however, attempt to keep the Purchasers up-to-date on all developments including price changes.

### Taxes

All prices shown in this list price book are exclusive of sales, use, excise, HST and other applicable taxes and duties which may be the Purchaser's responsibility as per the invoice issued by Global. If the Purchaser claims an exemption from such taxes, it shall be the Purchaser's responsibility to furnish Global with an appropriate exemption certificate at time of order.

### Ordering Information

Global requires that all orders be submitted in writing and will be acknowledged on Global's acknowledgement forms governing the transaction.

The details appearing on this acknowledgement will describe the items to be shipped and the approximate shipping date. It is the Purchaser's responsibility to determine that the information in the acknowledgment is correct. In the event of an error, the Purchaser must notify their Global Customer Service representative immediately by telephone followed by written confirmation. Shipping dates are assigned to orders based on the items having the longest manufacturing lead time (unless instructed to partial ship).

At time of order, please provide the following information:

- 1. Account number (if possible)
- 2. PO number
- 3. "Bill to" and/or "Ship to" and name and address
- 4. Complete model number and selected options including textiles/finishes
- 5. Special instructions and tag information
- 6. Shipping instructions, please indicate:
  - a. pick up
  - b. Global trailer program
  - c. common carrier, provide name of carrier, your account number

The above points will be checked by Global for accuracy. Global will process orders using the codes provided by the Purchaser. Price discrepancy is the responsibility of the Purchaser. The Purchaser must notify Global prior to invoicing.

The Purchaser is responsible for providing correct information at time of order. If no option(s) are selected the system will default to standard feature(s). Orders with missing/incorrect information (finish, etc.) will be put on hold until all information is complete. Orders will be scheduled for manufacturing upon receipt of complete information.

### **Changes and Cancellations**

After the date of Global's acknowledgment of the Purchaser's order, the order may not be changed or cancelled by the Purchaser without the written consent of Global. Textile-covered items are considered to be in production once the textile is scheduled for cutting. Other standard items already in production are subject to a minimum 35% cancellation charge.

### **Errors and Omissions**

All quotations, acknowledgements and invoices are subject to corrections for any errors and omissions.

### Casters

The list price book specifies the caster which comes standard with each chair model. Most chairs are equipped with C9 or C65 casters which are best used on carpeted surfaces. If it is intended to use the product on hard surfaces such as ceramics, concrete, linoleum or hardwood, it is recommended to use different casters. It is the responsibility of the customer to determine the standard caster for a particular product and whether such caster is appropriate for the given application.

# **File Finishes**

There is no upcharge on any standard file finish, minimum order quantity is 10 pieces. Any non-standard file finish must be approved by Global prior to acceptance of order and may be subject to an upcharge.

An upcharge of 10% will apply to Metallic, Mica, Tungsten and any non-standard White finishes regardless of the number of units ordered.

### Upholstery Coverings

Slight variations in color may occur between dye lots. Although Global attempts to minimize these variances, they do occur and must be accepted as normal and will not be considered defects.

### Weight

For seating products, unit weight and carton weight are provided. For casegood products, carton weight is provided.

### Delays

Global's order acknowledgment will state a shipping date which is Global's best estimate at the time the order is acknowledged. However, Global shall not incur any obligation or liability to the Purchaser for failure to ship by specified date unless Global has agreed to an unequivocal shipping date in a separately signed written document executed by its authorized personnel at its head office. In addition, Global will not be liable for any loss or damage resulting from any delay or failure in shipment or other failure to perform all or any part of the agreement between the parties with respect to the goods shown on the face of the order acknowledgement where such delay, failure, loss or damage is the proximate result of any act of any governmental authority or political subdivision thereof, revolution, riot, civil disorder or disturbance, delay or default in transportation, strike disputes among or between labor unions or other labor disputes, delay or inability in obtaining materials and facilities, fire, flood, act of God or any cause not within the reasonable control of Global.

### Free on Board (FOB)

FOB point is Global's Factory, Toronto, Ontario, Canada.

# Courier Type Shipments 手

This symbol is used to indicate that the adjacent product can be sent by courier type shipments, such as Federal Express, Purolator, CanPar and UPS.

### Shipping

The Purchaser must select, at time of order, one of two methods of freight payment. Global will make no end-user shipments unless special arrangements have been made.

- 1. FOB point of shipment, freight collect pick up and common carrier.
- 2. FOB point of shipment, freight prepaid and invoiced to the Purchaser Global Trailer Program.
- All deliveries are dock to dock.

### Service

Service requests are normally the responsibility of Global's authorized Dealers. Where this cannot be accomplished on a local level, service problems should be referred to Global's Customer Service Department.

Global/Express (Canada) Tel: (905) 660-5101 or 1-800-567-8901 Fax: (905) 660-4759 or 1-800-375-5134 Global International Tel: (416) 661-3660 Fax: (416) 661-661-0983 or 1-877-585-5579

### Returns

No returns of goods will be accepted without written consent and shipping instruction from Global. A minimum re-stocking charge of 35% is made on all authorized returns for credit or refund, provided goods are received by Global in the condition in which they left the factory. This may increase depending on the type of product. Global's Return Goods Authorization (RGA) numbers must appear prominently on all authorized returns. Global will not be responsible for return freight costs. No credit will be given if goods cannot be reused as new. Special order items, non-stock items and COM products are in no event subject to return. All returns must be approved and authorized in writing by Global Customer Service. Global reserves the right to refuse delivery of any unauthorized returns.

### Claims

All goods are sold FOB plant or Global Distribution Center. Global is not responsible for damage which occurs in transit (or in storage). The carrier signs for all goods received in apparently good order. It is the Purchaser's responsibility to examine goods upon receipt and to file any claims with the carrier for losses or damage to the product occurring during transit, including concealed damage.

Any claims made against Global for apparent defects, errors or shortages must be made by the Purchaser, in writing, within 15 working days after any delivery. Failure by the Purchaser to make any claim against Global within 15 days shall constitute acceptance of the goods and a waiver of any apparent defects, errors or shortages.

### Suspension

In the event that the Purchaser defaults in the payment of any sum due to Global, or in the event the Purchaser's financial condition becomes unsatisfactory to Global, Global shall have the right to defer or discontinue shipment of any goods until such time as the default is cured or the Purchaser provides assurance of payment to Global.

### Copyright

All catalogs, photographs, drawings, list price books and other printed materials are protected by copyright. All rights reserved.

### Trademarks

All trademarks are owned by Global Furniture Group.

### **Designs and Patents**

Many of the products produced by Global are protected by design registrations, design patents and/or patents. Design and specifications are subject to change, discontinuance or additions without notice.

For a full listing of issued trademarks, please visit officestogo.com.

### **Cubic Measure**

The stated volume is an approximate cubic foot measure that may be used to calculate freight costs. The figure shown is the total shipping volume of a unit (e.g. if a part is sent in 2 cartons the volume indicated reflects both cartons together) and is subject to change without notice. It is most economical to purchase the specified number per carton.

### **Combined Shipments**

Global will make every effort to combine shipments and orders on written request. However, Global cannot be held responsible where such requests are not complied with.

### **Offer of Sale**

Possession of this list price book or any other literature shall not imply the company's willingness to sell to the holder and shall not be construed as a direct offer of sale.

If a conflict arises between: (i) prices found in software support packages furnished to the customer by Global or by any other source on behalf of Global; and (ii) Global's current pricing found on Global's website, then the most current shall prevail.

### **Testing Qualifications**

Many Global products pass or exceed the most stringent industry testing standards.

### Disclaimer

Metric dimensions are provided for reference only. In the event that there is a discrepancy between imperial measurements and metric measurements, imperial measurements shall prevail. Prices shown are current manufacturer's suggested list prices at time of printing. Updated pricing is available on Global's website. All applicable taxes are extra. Descriptions, specifications and prices are subject to change without notice. Errors and omissions are subject to correction.

### **Fire Rating**

The state of California recently repealed CAL TB133, but requests for it may still occur until local fire codes are updated and/or a national standard is declared. Global will no longer test products to meet CAL TB133.

The industry is supporting the adoption of CAL TB117-2013 as the accepted fire standard and will be what Global can support.

CAL TB117 outlines performance standards and methods for testing the smolder resistance of cover textiles, barrier materials, filing materials and decking materials used in upholstered furniture. This is done by a "cigarette test".

CAL TB117-2013 does not require a fire blocker or any additional components to achieve the rating. All Global foams and textiles (carded & GPM) meet CAL TB117-2013 requirements without any harmful chemicals. Global can provide third party CAL TB117-2013 certifications upon request for any textile or foam by model.

Often the Fire Marshal will request 'NFPA 261', however, this is not a test required by our industry or provided by Global. CAL TB117-2013 is the equivalent and can be accepted at the discretion of the Fire Marshal.

### WARNING - SEATING PRODUCTS TO PREVENT PRODUCT FAILURE AND POSSIBLE INJURY:

Ensure that the appropriate selection is made for the intended use of the chair including user's weight. Some chairs are not recommended for users above a certain weight. Frequently inspect the chair for visible cracks and tighten all screws, bolts and adjustable knobs. If the chair is damaged or unstable, immediately remove it from service. Any information or suggestions concerning applications, specifications or compliances with codes and standards is provided solely for your convenient reference and without any representation as to accuracy or suitability. Global disclaims any legal responsibility. The user must verify and test the suitability of any information or products for his specific applications. Global reserves the right to change the Terms and Conditions in the list price book without notice.

### This list price book is effective as of January 1, 2025.

For periodic updates, please check the list price book PDF at officestogo.com. Global warrants that all commercial products are free from defects in material and workmanship, for the life of the product, to the original Purchaser.



# **OFFICES TO GO LIMITED WARRANTY**

Global warrants that all commercial products are free from defects in material and workmanship. Global will repair or replace, at Global's option, as the sole remedy for any defect covered by the warranty.

Global makes no warranty that any of its products are suitable for any particular purpose and makes no other warranties, express or implied, other than those set out here. As codes and standards vary from one jurisdiction to another, references to compliance are solely for convenience and without any representation as to accuracy or suitability. Users must verify the suitability of such information or product for their specific application. In no event shall Global be liable in either tort or contract for any loss or direct, special, incidental, consequential or exemplary damages.

# **OTG Warranty Summary**

OTG Product Type	Components Warranty For Original Purchaser	Exceptions
General seating use time for coverage: 8 hours/5 days per week, for users weighing up to 300 lbs.	15 years (metal frames, non-moving metal components)	<ul> <li>Products with MVL prefix*:</li> <li>5 years - upholstery, textiles, mesh, foam, pneumatic lifts, mechanisms (and other moving parts), casters, frames, plastic components</li> <li>*including Lumi, Safari and Gennex</li> <li>Products with OTG prefix:</li> <li>2 years - upholstery, textiles, mesh, foam, pneumatic lifts, mechanisms (and other moving parts), casters, frames, plastic components, non-moving metal components</li> </ul>
Heavy duty seating use time for coverage: 8 hours/5 days per week users up to 350 lbs. or 400 lbs. Note: Raven 400 (OTG10703B) is warranted for multiple shift application (24 hours a day/7 days a week)	5 years (metal frames, non-moving metal components)	<ul> <li>Products with MVL prefix:</li> <li>5 years - upholstery, textiles, mesh, foam, pneumatic lifts, mechanisms (and other moving parts), casters, frames, plastic components, non-moving metal components</li> <li>Fabric or upholstery material on these products must exceed 100,000 double rubs for textile portion of the warranty to apply.</li> <li>Products with OTG prefix:</li> <li>2 years - upholstery, textiles, mesh, foam, pneumatic lifts, mechanisms (and other moving parts), casters, frames, plastic components, non-moving metal components</li> </ul>
Lite-Lift folding chairs and tables use time for coverage: Lite-Lift chairs - 8 hours/5 days per week users up to 200 lbs.	1 year	
Metal files and storage Desking, tables and benching	15 years 15 years	5 years - electrical devices, moving parts
Electric height adjustable bases	5 years	
Non-electric height adjustable bases	3 years	
Accessories	3 years	2 years - electrical devices, moving parts
Panels and tackboards	15 years	5 years - panel textiles

# OTG's limited warranty does not apply (for any product category) to the following:

- Nominal or normal amount of wear and tear that can occur over time
- Failures which result from negligence, abuse, accident or misuse
- · Failure to apply, install or maintain products according to Global's written instructions and warnings
- Modifications, attachments or repair methods not approved by Global
- Damage caused by a carrier in transit, or delivery/installation contractors
- The matching of colors, grains or textures (wood, leather, etc.) of natural materials
- Products exposed to extreme hot or cold temperatures or excessively dry or humid environments
- Color fastness or the matching of color of textiles, dye lots of textile can vary
- Damage by markings or staining; damage by sharp objects or imprinting from instruments
- Damage to textiles or laminate and wood surfaces/edges from exposure to sunlight (including UV rays)
- Products not purchased directly from authorized Global resellers
- · Products used for rental purposes
- Purchased parts are warranted for one (1) year
- · Failure to follow specific cleaning and disinfecting instructions posted on officestogo.com

OTG's warranty does not cover the costs of transportation or labor. Repair or replacement will be at Global's discretion.

### **Textiles and Finishes**

Please refer to our website at officestogo.com for detailed information on cleaning and disinfecting procedures. Improper usage of disinfecting/cleaning products may void the warranty. Global textiles and finishes are updated periodically to meet the demand and trends of the

market. As a result, some textiles and finishes may be discontinued by Global or the manufacturer. In the event that a textile or finish is discontinued, Global will make every reasonable effort to provide an alternative product(s) of comparable function.



# **INDEX**

	Н	MLDD48DSE		MVL2803		MVL11704		MVLW23FF		NL6423HAT	
HANDLE NS	103	MLDD48DSQ		MVL2804		MVL11705			N	NL6429HAT	
	M	MLDD48DST		MVL2806		MVL11711		NL23BBF	101	NL6612MPT	
M1930PXBF		MLDD54DSE	113	MVL2807		MVL11712		NL23FF		NL6618WDL	
M1936PXBF		MLDD54DSQ	113	MVL2808		MVL11716		NL23HBF		NL6618WDR	
M19301XSN		MLDD54DST	112	MVL2809		MVL11722		NL24RHLEG		NL6624C	
M19361XSN	126	MLDD60DSE		MVL2809BSMU		MVL11723		NL30RX	104	NL6624DHL	
ML35SCDK		MLDD60DSQ		MVL2809BSUU		MVL11724		NL30RX22		NL6630D	
ML48WCB2		MLDD60DST		MVL2809C		MVL11725		NL30RX42		NL6630DHL	
ML54WCB2		MLDD66DSE		MVL2811		MVL11730		NL30SX		NL6630DMS	
ML60WCB2		MLDD66DSQ		MVL2813		MVL11732		NL30SX22		NL6630RMS	
ML65TB		MLDD66DST		MVL2814		MVL11733		NL30SX42		NL6636CEL	
ML66WCB2		MLDD72DSE		MVL2816		MVL11734		NL32DRL		NL6636CER	
ML71TB		MLDD72DSQ	113	MVL2817	45	MVL11735	74	NL35DRL		NL7023HAT	
VIL72WCB2	112	MLDD72DST	112	MVL2818	45	MVL11742	74	NL36H0		NL7029HAT	
VL1324DMF	106, 121	MLDFFKP	114	MVL2819		MVL11743		NL36PHLD		NL7212MPT	
ML1324UMF		MLDTP3224		MVL2819C		MVL11860		NL36RX		NL7224C	
VL1330DMF		MLFSP3260		MVL2821		MVL11870		NL36RX22		NL7224DHL	
VL1330UMF		MLIR30B		MVL2823		MVL11886		NL36RX42		NL7224FT	
VL1336DMF		MLIR30R		MVL2824		MVL11888		NL36SX		NL7230D	
/L1336UMF		MLOMCP		MVL2826		MVL13007		NL36SX22		NL7230DHL	
/IL1342DMF		MLPCHK	114	MVL2827		MVL13008		NL36SX42		NL7236CEL	
ИL1342UMF		MLPPWA		MVL2828		MVL13009		NL42R	104	NL7236CER	
/L1348DMF	106, 121	MLSCFKP	115	MVL2831		MVL13010		NL42RX		NL7236D	
/L1348UMF		MLSFFKP		MVL2831BSMU		MVL13011		NL42SX		NL7236DMS	
/L1354DMF		MVCOVS1UB		MVL2831BSUU		MVL13012		NL49BC		NL7236RMS	
/L1354UMF		MVCOVS10B		MVL2831C		MVL13016		NL65H0		NL7242BD	
/L1360DMF		MVCOVSM2B		MVL2832		MVL13017		NL66BC		NL36243QHR	
/L1360UMF		MVCOVSM2S		MVL2832C		MVL13021		NL71H0		NL42243QHR	
AL1366DMF		MVL1SDEH		MVL2836		MVL13022		NL96BT		NL48243QHT	
/L1366UMF	107, 121	MVL2SDEH	120	MVL2837F	62	MVL13023		NL120BT		NL60243QHT	
/L2418CDK		MVL19BF		MVL2846F	62	MVL13040	60	NL144BT		NL60303QHT	
/L2420CDKP		MVL19C		MVL2847F		MVL13051		NL2819PPT		NL72243QHT	
/L3019LT		MVL23BF		MVL2900		MVL13052		NL3024R		NL72303QHT	
AL3619LT		MVL230									
				MVL2911		MVL13053		NL3024RHL		NLMP23BBF	
/L48240GD		MVL1105		MVL2912		MVL13085		NL3523RHT		NLMP23BF	
/L48300GD	116	MVL1110	59	MVL2913	55	MVL13086		NL3612MPT		NLMPC23	
/L4850DSE	111	MVL1616	70	MVL2914		MVL25201		NL3623LF			
VL4850DST	110	MVL1617	70	MVL3101	16	MVL25251		NL3623MS		OTG1220B	
/L4862DES		MVL1930C		MVL3103		MVL25401		NL3623SC		OTG1221B	
ЛL4862DST		MVL1936C		MVL3104		MVL25451		NL3624B		OTG3915	
/L5450DSE		MVL1936M2		MVL3106		MVLBC36-4		NL3624DHL		OTG3920B	
AL5450DST		MVL1936P2		MVL3107		MVLBC36-5		NL3624FB		OTG3930B	
/L5462DSE		MVL1936P3		MVL3108		MVLCPU		NL3624LFT		OTG10703B	
/IL5462DST		MVL1936P4		MVL3109		MVLEK		NL3624MST		OTG10740	
/L6019LT	127	MVL1936P5	126	MVL3111	18	MVLFB		NL3624R		OTG10902	
/L60240GD	116	MVL1960C	128	MVL3113		MVLFBB		NL3624RHL		OTG10920	
/L60300GD		MVL1966C		MVL3114		MVLFRT48		NL3624SCT		OTG11340	
/L6050DSE		MVL1972C		MVL3116		MVLFRT48D		NL4123RHT		OTG11341	
/L6050DST		MVL2718		MVL3117		MVLFRT60		NL4212MP		OTG11351AB	
AL6062DSE		MVL2719		MVL3118		MVLFRT60D		NL4224B		OTG11351G	
/L6062DST		MVL2720		MVL3119		MVLFRT72		NL4224FB		OTG11360	
/IL6619LT	127	MVL2721	33	MVL3121	19	MVLFRT96		NL4224R	100	OTG11510B	
/IL6636FFP	114	MVL2723	33	MVL3123	19	MVLFWS		NL4224RHL		OTG11613B	
/L6648FFP	114	MVL2728	22	MVL3124	19	MVLHFB36		NL4224RIS		OTG11616B	
1L6650DSE		MVL2729		MVL3126		MVLKBT		NL4623HAT		OTG11631B	
1L6650DST		MVL2732		MVL3127		MVLKP01		NL4629HAT		OTG11670B	
1L6660FFP		MVL2732-9		MVL3128		MVLM23BBF		NL4812MP		OTG11674	
1L6662DSE		MVL2733		MVL3129		MVLM23FF		NL4812MPT		OTG11760B	
AL6662DST		MVL2733-9		MVL3191		MVLMLK		NL4824B		OTG11840	
/L7219LT		MVL2747		MVL3192		MVLPD		NL4824DHL		OTG11841	
/L72240GD		MVL2748		MVL3196		MVLPDM		NL4824FB		OTG11842	
1L72300GD		MVL2749	58	MVL3197		MVLPET42-1		NL4824FT		OTG11858B	
1L7250DSE	111	MVL2756	60	MVL3197U		MVLPET42-4	107, 122	NL4824R		OTG12112B	
IL7250DST		MVL2776		MVL3198		MVLPET48-1		NL4824RHL		OTG13020	
IL7262DSE		MVL2778		MVL3198U		MVLPET48-4		NL4824RIS		OTG13026	
IL7262DST		MVL2779		MVL5230B0		MVLPET54-1		NL5223HAT		OTG13110	
1L9650DSQ				MVL5230B5		MVLPET54-4		NL5229HAT		0TGMA2	
		MVL2780								UTUIVIAZ	
1L9662DSQ		MVL2781		MVL6070		MVLPET60-1		NL5412MPT			
1L10850DSQ		MVL2782		MVL6070HA		MVLPET60-4		NL5424DHL			
/L10862DSQ	111	MVL27842	3, 33, 70, 76	MVL6070NA	71	MVLPET66-1	107, 122	NL5424RHL			
1L12050DSQ		MVL2785		MVL6074	72	MVLPET66-4		NL5823HAT			
/L12062DSQ		MVL2786		MVL6074HA		MVLPPAB2		NL5829HAT			
/L13250DSQ		MVL2787		MVL6074NA		MVLPPAB3		NL6012MPT			
1L13262DSQ		MVL2789		MVL6076		MVLPPAB4		NL6024DHL			
/L14450DSQ		MVL2796		MVL6076HA		MVLS42L		NL6024FT			
/L14462DSQ		MVL2799	76	MVL6076NA	72	MVLS72L		NL6030D			
	115	MVL2801	40	MVL11703	26	MVLW23BBF	100	NL6030DHL	00		



# GLOBAL OFFICES IN CANADA

### **Head Office**

560 Supertest Road Toronto, Ontario M3J 2M6 T (416) 650-6500

# **Toronto Sales Office**

1350 Flint Road Toronto, Ontario M3J 2J7 T (416) 661-3660

# SHOWROOMS

### Calgary

237 8th Avenue SE, Suite 302 Calgary, Alberta T2G 5C3 T (403) 250-7770

### Edmonton

10158 103 Street NW, Suite 201 Edmonton, Alberta T5J 0X6 T (780) 444-8922

# Halifax

1061 Marginal Road, Suite 120 Halifax, Nova Scotia B3H 4P7 T (902) 422-7434

# The Blueprint Montreal

1010 Sainte-Catherine Street W, Mezz 2 Montreal, Quebec H3B 1E7 T (514) 866-4331

### Toronto

1350 Flint Road Toronto, Ontario M3J 2J7 T (416) 661-3660

### Ottawa

251 Laurier Avenue W, Suite 400 Ottawa, Ontario K1P 5J6 T (613) 234-2881 Please call ahead to book an appointment.

### Vancouver

675 West Hastings Street, Suite 1000 Vancouver, British Columbia V6B 1N2 T (604) 432-1701

# Winnipeg

111 Lombard Avenue, Suite 220 Winnipeg, Manitoba R3B 0T4 T (204) 925-3350



The Global Group, 1350 Flint Rd., Toronto ON Canada M3J 2J7 Sales & Marketing: Tel (1-877) 446-2251 Customer Service: Fax (800) 361-3182

www.officestogo.com