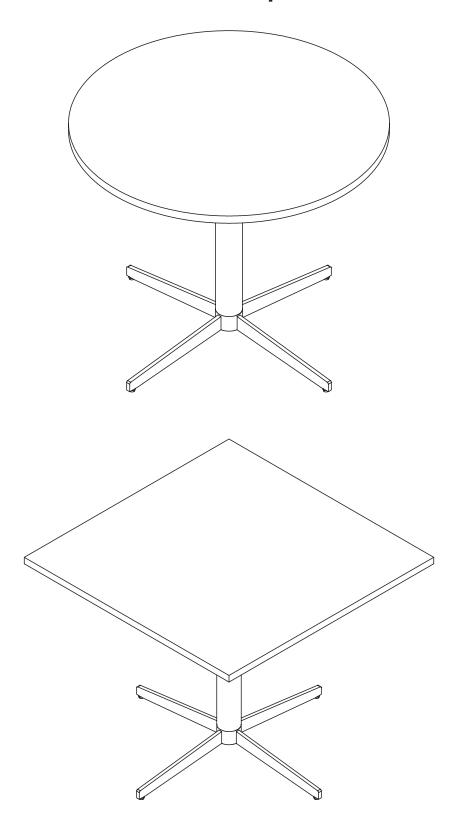


METAL X BASE ASSEMBLY INSTRUCTIONS

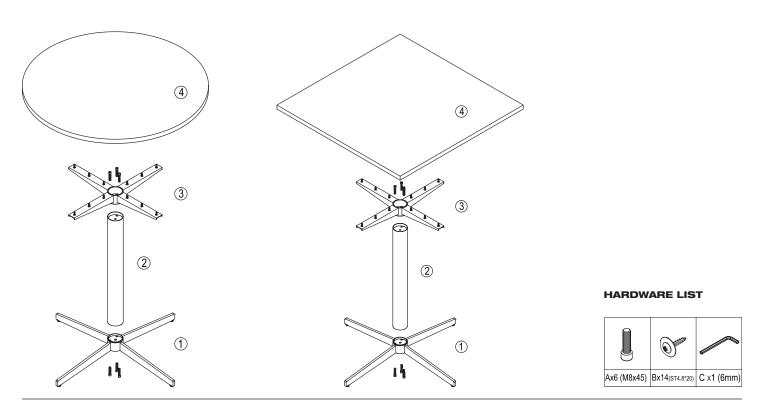
OTGXTB3642 / OTGXTB48 For use with Offices to Go square and round tops.



Officesto**Go**

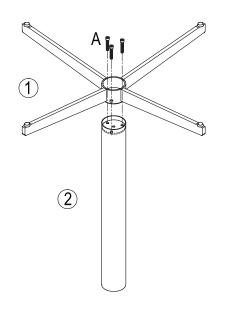
METAL X BASE ASSEMBLY INSTRUCTIONS

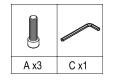
EXPLODED VIEW



STEP 1 - Attach Base to Post

• Tighten all screws before continuing to next step.



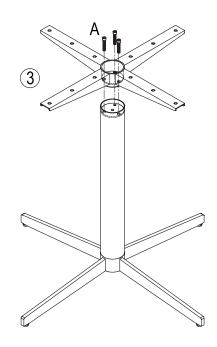


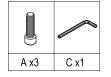


METAL X BASE ASSEMBLY INSTRUCTIONS

STEP 2 - Attach Mounting Bracket to Post

• Tighten all screws before continuing to next step.





STEP 3 - Attach Table Base to Top

• Center base on surface and affix with wood screws (Screw B, provided with base)

